Parkes Race 1 Distance 1660m

Thursday, 25 April 2024

Gross Time: 2:01.40 MileRate: 1:57.70 LeadTime: 3.60s First Qtr: 29.20s Second Qtr: 30.50s Third Qtr: 29.30s Fourth Qtr: 28.80s


DATA TABLE: 800 / 400 Posi's are position from leader and (how wide the horse was at that position)

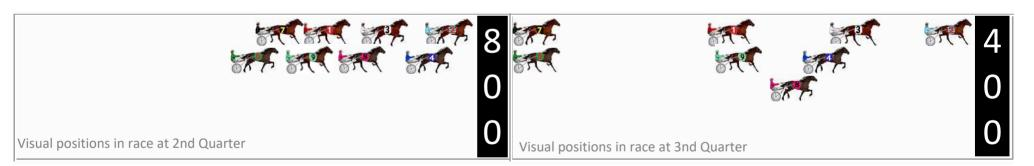
No	Horse	Plc	Mar	800 Posi	400 Posi		3rd Qtr	
2	ROCK STEADY	1	0.0m	0.0m (0)	0.0m (0)	2:01.40	29.30s	28.80s
3	AMERICAN BOULEVARD	2	26.5m	5.2m (0)	7.6m (0)	2:03.40	29.49s	30.15s
4	MAKE MINE BETTOR	3	34.7m	1.6m (1)	9.8m (1)	2:04.02	29.91s	30.58s
8	SMOOTH EURO	4	41.5m	7.0m (1)	12.4m (2)	2:04.54	29.71s	30.88s
9	LA FEAST	5	46.8m	11.2m (1)	16.8m (1)	2:04.94	29.72s	30.95s
1	PEPPA	6	47.6m	9.8m (0)	17.4m (0)	2:05.00	29.87s	30.96s
6	LEXYS ON SONG	7	52.3m	15.6m (1)	36.0m (1)	2:05.35	30.78s	29.97s
7	SHES SOME LEXY	8	164.5m	13.6m (0)	40.0m (0)	2:13.84	31.28s	37.71s

Finish Position and metres gained

First Arrow shows distance gain/loss from 2nd Qtr to 3rd Qtr, Second Arrow shows distance gain/loss from 3rd Qtr to Finish











Parkes Race 2 Distance 1660m

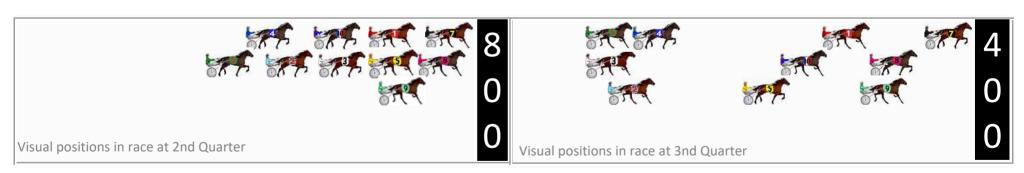
Thursday, 25 April 2024

Gross Time: 2:02.20 MileRate: 1:58.40 LeadTime: 3.90s First Qtr: 28.20s Second Qtr: 31.10s Third Qtr: 28.30s Fourth Qtr: 30.70s

DATA TABLE: 800 / 400 Posi's are position from leader and (how wide the horse was at that position)

	Horse	Plc			400 Posi		3rd Qtr	
8	KRAFTY BOY	1	0.0m	0.6m (1)	4.4m (1)	2:02.20	28.59s	30.36s
7	TRIOLI	2	0.4m	0.0m (0)	0.0m (0)	2:02.23	28.30s	30.73s
10	KEEP PLAYING	3	5.8m	9.0m (0)	11.6m (1)	2:02.67	28.51s	30.26s
5	TWISTED MISTRESS	4	9.9m	4.6m (1)	14.6m (2)	2:03.00	29.05s	30.34s
2	TOOLITTLETOOLATE	5	11.4m	12.8m (1)	25.4m (2)	2:03.12	29.27s	29.63s
9	JOHN RICHARD	6	14.2m	3.8m (2)	5.2m (2)	2:03.34	28.38s	31.39s
1	ALICE ON THE BEACH	7	14.5m	4.6m (0)	8.2m (0)	2:03.36	28.55s	31.18s
6	JILLIBY GIZMO	8	26.1m	17.6m (1)	27.2m (0)	2:04.30	29.01s	30.62s
4	CARIBBEAN PAT	9	31.3m	14.4m (0)	23.4m (0)	2:04.71	28.94s	31.30s
3	ROSE OF JULIANA	10	36.5m	8.6m (1)	27.2m (1)	2:05.13	29.64s	31.41s

Finish Position and metres gained First Arrow shows distance gain/loss from 2nd Qtr to 3rd Qtr, Second Arrow shows distance gain/loss from 3rd Qtr to Finish Blue arrow indicates best gain in these quarters. -2.6 -10.0 -2.6 -10.0 -1.4 -1.4 -1.4 -1.4 -1.4 -1.4 -1.4 -1.4 -1.4 -1.4 -1.4 -1.4 -1.4 -1.6 -1.4







RISE Digital, Harness Racing Australia nor the provider accepts any responsibility for the completeness or accuracy of any of the information contained herein, and makes no representations about its suitability for any particular purpose. Users should make their own judgements about those matters and/or seek independent advice. You assume all risks associated with use of data provided on this page

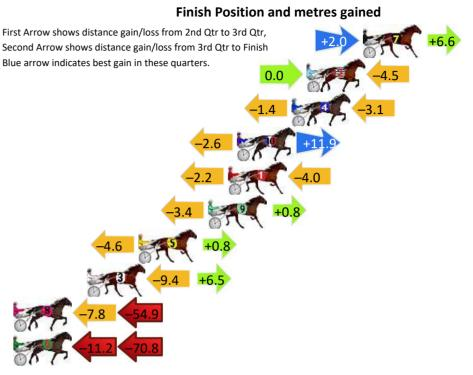
Parkes Race 3 Distance 2040m


Thursday, 25 April 2024

Gross Time: 2:33.00 MileRate: 2:00.70 LeadTime: 32.40s First Qtr: 32.20s Second Qtr: 29.80s Third Qtr: 28.60s Fourth Qtr: 30.00s

DATA TABLE: 800 / 400 Posi's are position from leader and (how wide the horse was at that position)

No	Horse	Plc	Mar	800 Posi	400 Posi	Time	3rd Qtr	4th Qt
7	MODERN SHEEN	1	0.0m	8.6m (0)	6.6m (1)	2:33.00	28.47s	29.51s
2	DEAD EYE TIKI	2	4.5m	0.0m (0)	0.0m (0)	2:33.35	28.59s	30.34s
4	ALLHEARTNOHEIGHT	3	5.7m	1.2m (1)	2.6m (1)	2:33.45	28.70s	30.23s
10	TULHURST ELVIS	4	10.1m	19.4m (1)	22.0m (1)	2:33.79	28.81s	29.11s
1	WHATABOUTBRONS ON	5	10.8m	4.6m (0)	6.8m (0)	2:33.85	28.75s	30.30s
9	SHES GOT A REASON	6	12.4m	9.8m (1)	13.2m (1)	2:33.97	28.85s	29.94s
5	OUR GLADIATOR	7	18.0m	14.2m (1)	18.8m (0)	2:34.41	28.94s	29.94s
3	INGERMARLA	8	22.1m	19.2m (0)	28.6m (1)	2:34.74	29.30s	29.52s
8	AVENTINE HILL	9	68.1m	5.4m (1)	13.2m (2)	2:38.35	29.07s	34.09s
6	BABYFACE QUINCE	10	96.4m	14.4m (0)	25.6m (0)	2:40.58	29.29s	35.28s









Gross Time: 2:32.70 MileRate: 2:00.40 LeadTime: 32.10s First Qtr: 30.10s Second Qtr: 29.60s Third Qtr: 30.50s Fourth Qtr: 30.40s

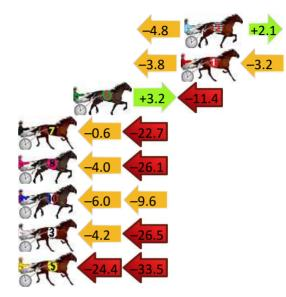
DATA TABLE: 800 / 400 Posi's are position from leader and (how wide the horse was at that position)

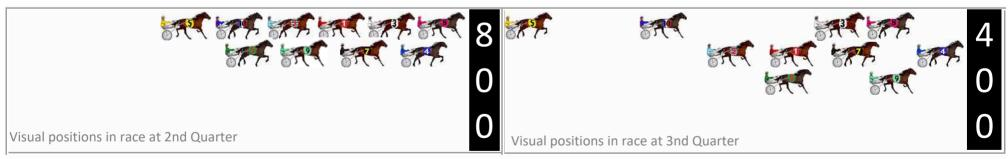
	Horse	Plc	Mar	800 Posi	400 Posi	Time	3rd Qtr	4th Qt
4	THE MISSING SOCK	1	0.0m	1.4m (1)	0.0m (1)	2:32.70	30.39s	30.40s
9	SERENE PRINCESS	2	1.4m	11.0m (1)	3.8m (2)	2:32.81	29.95s	30.22s
2	LITTLE POPCORN	3	14.7m	12.0m (0)	16.8m (1)	2:33.87	30.86s	30.24s
1	SEEMESHINEYHEELS	4	15.0m	8.0m (0)	11.8m (1)	2:33.89	30.79s	30.64s
6	PUPPETEER	5	23.6m	15.4m (1)	12.2m (2)	2:34.58	30.26s	31.26s
7	IM ALRITE	6	29.5m	6.2m (1)	6.8m (1)	2:35.05	30.55s	32.12s
8	LARA TIARA	7	30.1m	0.0m (0)	4.0m (0)	2:35.10	30.81s	32.37s
10	DUSTY MUSTER	8	31.8m	16.2m (0)	22.2m (0)	2:35.23	30.96s	31.13s
3	MAJOR JAMANE	9	34.7m	4.0m (0)	8.2m (0)	2:35.46	30.82s	32.40s
5	ZU HOFFEN	10	78.5m	20.6m (0)	45.0m (0)	2:38.95	32.35s	32.93s

Finish Position and metres gained

First Arrow shows distance gain/loss from 2nd Qtr to 3rd Qtr, Second Arrow shows distance gain/loss from 3rd Qtr to Finish Blue arrow indicates best gain in these quarters.











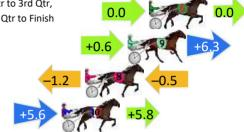
Gross Time: 2:31.80 MileRate: 1:59.70 LeadTime: 32.40s First Qtr: 28.80s Second Qtr: 30.60s Third Qtr: 29.70s Fourth Qtr: 30.30s

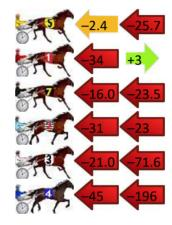
DATA TABLE: 800 / 400 Posi's are position from leader and (how wide the horse was at that position)


	Horse	Plc	Mar	800 Posi	400 Posi	Time	3rd Qtr	4th Qt
6	ERIC THE KICKER	1	0.0m	0.0m (0)	0.0m (0)	2:31.80	29.70s	30.30s
9	ALLIYAHS HOPE	2	1.7m	8.6m (1)	8.0m (1)	2:31.93	29.66s	29.83s
8	SPORTY MICKILLA	3	5.1m	3.4m (1)	4.6m (0)	2:32.20	29.79s	30.34s
10	SUNNYWITHACHANC E	4	7.0m	18.4m (1)	12.8m (1)	2:32.36	29.29s	29.86s
5	CRACKER MISS	5	41.5m	13.4m (1)	15.8m (0)	2:35.09	29.86s	32.24s
1	PREACHER QUINCE	6	45.2m	14.6m (0)	48.2m (1)	2:35.39	32.21s	30.07s
7	HOLY CAMP PAXTON	7	58.5m	19.0m (0)	35.0m (1)	2:36.44	30.88s	32.07s
2	GIRL JUST FLY	8	64.1m	10.6m (0)	41.6m (0)	2:36.88	32.00s	31.99s
3	SPRINGFIELD DESIRE	9	118.2m	25.6m (0)	46.6m (2)	2:41.18	31.21s	35.69s
4	KUDOS MASON	10	246.8m	6.6m (0)	51.2m (0)	2:51.38	32.88s	45.03s

Finish Position and metres gained

First Arrow shows distance gain/loss from 2nd Qtr to 3rd Qtr, Second Arrow shows distance gain/loss from 3rd Qtr to Finish Blue arrow indicates best gain in these quarters.











Parkes Race 6 Distance 1660m


Thursday, 25 April 2024

Gross Time: 2:01.60 MileRate: 1:57.80 LeadTime: 3.70s First Qtr: 28.30s Second Qtr: 30.90s Third Qtr: 28.90s Fourth Qtr: 29.80s

DATA TABLE: 800 / 400 Posi's are position from leader and (how wide the horse was at that position)

No	Horse	Plc	Mar	800 Posi	400 Posi	Time	3rd Qtr	4th Qt
5	BEACHRIDE	1	0.0m	10.4m (1)	8.2m (2)	2:01.60	28.75s	29.19s
8	POTTER	2	4.4m	13.4m (0)	19.2m (1)	2:01.94	29.34s	28.70s
6	BETTING RANGER	3	6.6m	1.6m (1)	0.4m (1)	2:02.12	28.81s	30.26s
3	ALABAMA MISS	4	13.1m	6.0m (1)	4.4m (1)	2:02.62	28.77s	30.44s
1	SHEZ A WARRIOR	5	13.2m	0.0m (0)	0.0m (0)	2:02.63	28.89s	30.78s
2	ERMINNIE QUINCE	6	20.2m	14.4m (1)	14.0m (2)	2:03.18	28.86s	30.26s
10	OUR DICKIE BART	7	23.7m	9.0m (0)	14.2m (1)	2:03.45	29.27s	30.50s
9	GWYNETH P	8	26.2m	17.6m (0)	24.4m (0)	2:03.65	29.39s	29.93s
4	LOOKOUT	9	51.3m	18.2m (1)	23.6m (1)	2:05.61	29.26s	31.85s
7	LIMOUSINE CHEEKY	10	92.5m	4.4m (0)	17.8m (0)	2:08.82	29.79s	35.33s

Finish Position and metres gained First Arrow shows distance gain/loss from 2nd Qtr to 3rd Qtr, Second Arrow shows distance gain/loss from 3rd Qtr to Finish Blue arrow indicates best gain in these quarters. -5.8 +1.2 -6.2 +1.6 3 -8.7 0.0 -13.2 +0.4 -5.4 -5.4 -74.7







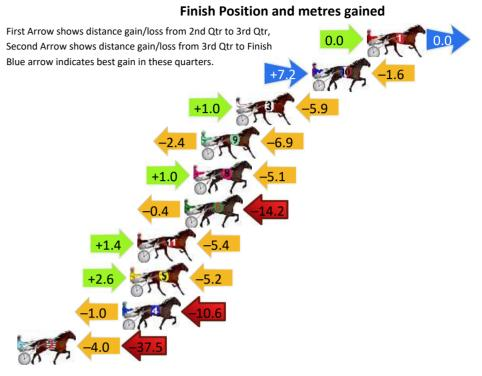
Parkes Race 7 Distance 1660m


Thursday, 25 April 2024

Gross Time: 1:59.30 MileRate: 1:55.70 LeadTime: 3.70s First Qtr: 28.20s Second Qtr: 29.80s Third Qtr: 28.90s Fourth Qtr: 28.70s

DATA TABLE: 800 / 400 Posi's are position from leader and (how wide the horse was at that position)

	Horse	Plc		800 Posi	400 Posi		3rd Qtr	
1	DONEGAL LUTHER	1	0.0m	0.0m (0)	0.0m (0)	1:59.30	28.90s	28.70s
10	CASSIUS DECK	2	4.4m	10.0m (2)	2.8m (2)	1:59.63	28.38s	28.81s
3	MAN MOUNTAIN	3	10.5m	5.6m (0)	4.6m (0)	2:00.09	28.83s	29.12s
9	EAGLE COMMANDER	4	13.3m	4.0m (1)	6.4m (1)	2:00.30	29.07s	29.19s
8	KINGSTON SHANNON	5	13.9m	9.8m (0)	8.8m (0)	2:00.35	28.83s	29.06s
6	THERESA LOVE	6	14.6m	0.0m (2)	0.4m (1)	2:00.40	28.93s	29.71s
11	SMOOTH OVERARM	7	18.4m	14.4m (0)	13.0m (1)	2:00.69	28.80s	29.09s
5	JUST ROLLYOUROWN	8	19.0m	16.4m (2)	13.8m (3)	2:00.73	28.72s	29.07s
4	BETTING JEWEL	9	19.6m	8.0m (1)	9.0m (2)	2:00.78	28.97s	29.46s
2	ODINS BLACK CROWS	10	53.9m	12.4m (1)	16.4m (2)	2:03.36	29.20s	31.38s









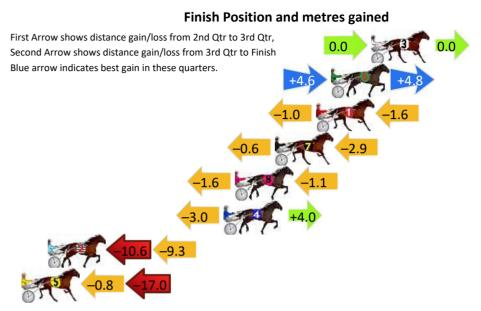
Parkes Race 8 Distance 2040m

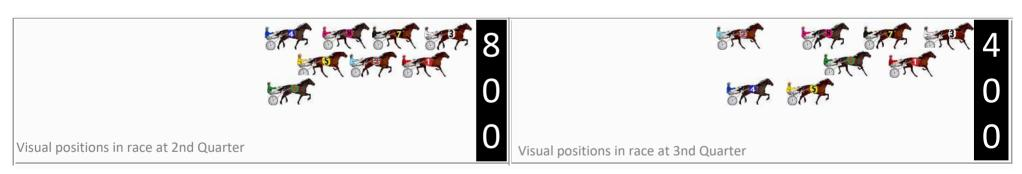
Thursday, 25 April 2024

Gross Time: 2:32.80 MileRate: 2:00.50 LeadTime: 31.50s First Qtr: 31.90s Second Qtr: 30.70s Third Qtr: 29.00s Fourth Qtr: 29.70s

DATA TABLE: 800 / 400 Posi's are position from leader and (how wide the horse was at that position)

	Horse	Plc		800 Posi	400 Posi		3rd Qtr	
3	THE ROGUE I AM	1	0.0m	0.0m (0)	0.0m (0)	2:32.80	29.00s	29.70s
6	BO DUKE	2	3.2m	12.6m (2)	8.0m (1)	2:33.05	28.67s	29.35s
1	WARRADERRY	3	4.4m	1.8m (1)	2.8m (1)	2:33.14	29.07s	29.82s
7	DON ARTHUR	4	7.7m	4.2m (0)	4.8m (0)	2:33.40	29.04s	29.91s
8	WESTERN BILL	5	10.9m	8.2m (0)	9.8m (0)	2:33.65	29.12s	29.78s
4	TAMANISHA TERROR	6	11.8m	12.8m (0)	15.8m (2)	2:33.72	29.22s	29.40s
2	LENNOX BROMAC	7	25.9m	6.0m (1)	16.6m (0)	2:34.82	29.77s	30.39s
5	JUNGLE BABY	8	28.0m	10.2m (1)	11.0m (2)	2:34.98	29.04s	30.96s









Parkes Race 9 Distance 1660m

Thursday, 25 April 2024

First Qtr: 30.00s Second Qtr: 31.90s Third Qtr: 29.20s Gross Time: 2:04.80 MileRate: 2:00.90 3.90s Fourth Qtr: 29.80s LeadTime:

DATA TABLE: 800 / 400 Posi's are position from leader and (how wide the horse was at that position)

No	Horse	Plc	Mar	800 Posi	400 Posi	Time	3rd Qtr	4th Qt
3	TULHURST DANCER	1	0.0m	8.6m (1)	10.4m (2)	2:04.80	29.34s	29.03s
1	MENDOZA LASS	2	2.1m	0.0m (0)	1.4m (0)	2:04.96	29.30s	29.85s
4	TULHURST WRITER	3	2.3m	0.6m (1)	0.0m (1)	2:04.98	29.15s	29.97s
10	HEZ ON THE BUZZER	4	2.9m	15.6m (2)	4.4m (2)	2:05.03	28.38s	29.69s
9	BACKINTOWN	5	3.4m	4.0m (0)	5.6m (0)	2:05.07	29.32s	29.64s
6	GABBYS SPORTSTAR	6	5.5m	12.2m (0)	15.0m (0)	2:05.23	29.41s	29.10s
7	BELL RIVER BOY	7	6.4m	8.2m (0)	11.8m (1)	2:05.30	29.47s	29.40s
8	SPORTY MARY	8	7.2m	13.0m (1)	13.4m (3)	2:05.36	29.23s	29.34s
5	BLING THE LUCK	9	11.3m	16.2m (0)	17.0m (1)	2:05.68	29.26s	29.38s
2	ROLL THE SEVEN	10	12.4m	4.6m (1)	5.2m (1)	2:05.77	29.24s	30.33s

Finish Position and metres gained



