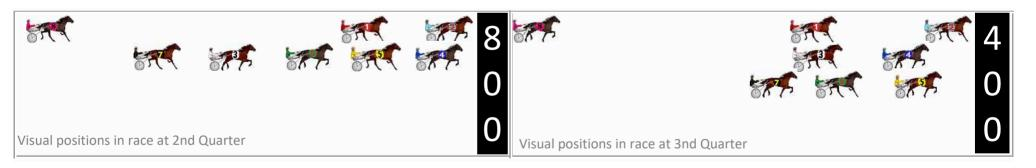
	• and •		u 11u		Diotaii								
(Gross Time: 2:14.20		MileRa	te: 2:02.00	D Le	eadTime:	11.80	s Fir	rst Qtr: 31.40s	Second Qtr: 30.50s	Third Qtr: 30.40s	Fourth Qtr: 30.10s	
DAT	A TABLE: 800 / 400 Posi's ar	e po	sition from	leader and (h	ow wide the h	norse was at	that positic	n)	-				
No	Horse	Plc	Mar	800 Posi	400 Posi	Time	3rd Qtr	4th Qt		Finish	Position and metres	gained	
6	PHARISEE	1	0.0m	11.2m (1)	8.8m (2)	2:14.20	30.22s	29.44s	First Arrow shows Second Arrow sho	4 +8.8			
2	SALLY EM	2	0.4m	0.0m (0)	0.0m (0)	2:14.23	30.40s	30.13s		es best gain in these quarters.	0.0	-0.4	
5	KYVALLEY FINN	3	2.0m	6.0m (1)	2.4m (2)	2:14.36	30.13s	30.07s			+3.6	+0.4	
7	ELECTROJET	4	7.9m	23.4m (1)	14.0m (2)	2:14.82	29.69s	29.64s	-		+9.4 +6.1		
1	CRITICAL ADVANTAGE	5	32.6m	6.8m (0)	10.8m (0)	2:16.77	30.71s	31.73s		-4.0 -21.8			
4	HOLD MY HAT DOUG	6	67.6m	0.8m (1)	3.4m (1)	2:19.53	30.62s	34.90s		-2.6 -64.2			
3	DOLLYS LAW	7	122.8m	17.4m (1)	10.6m (1)	2:23.88	29.93s	38.50s	AP C	+6.8 -112.			
8	JAKARTA	8	141.1m	80.0m (0)	110.0m (0)	2:25.32	32.67s	32.43s	R F	-30.0 -31.1			



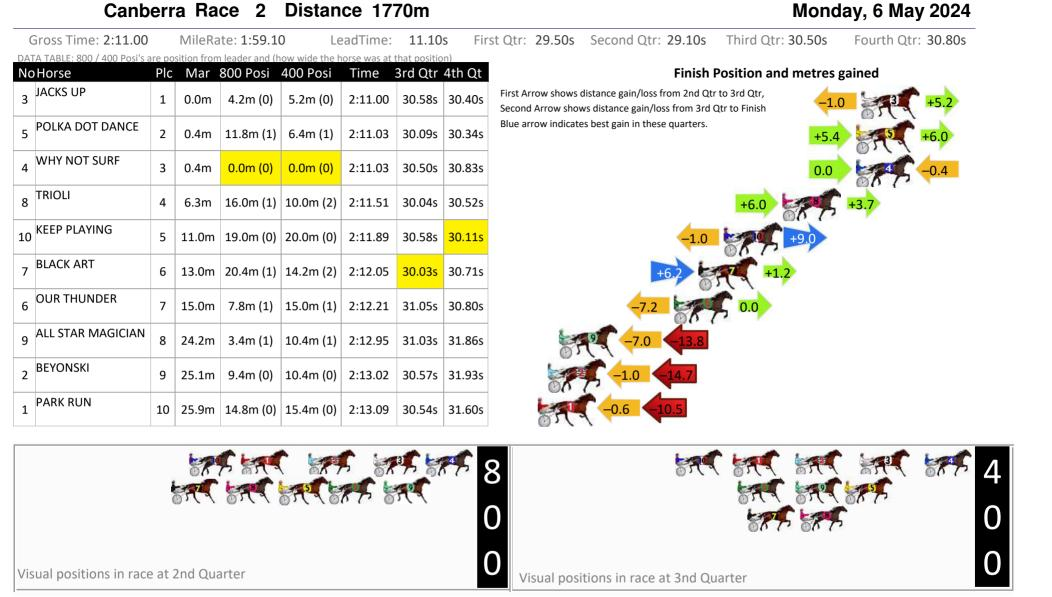


Canberra Race 1 Distance 1770m



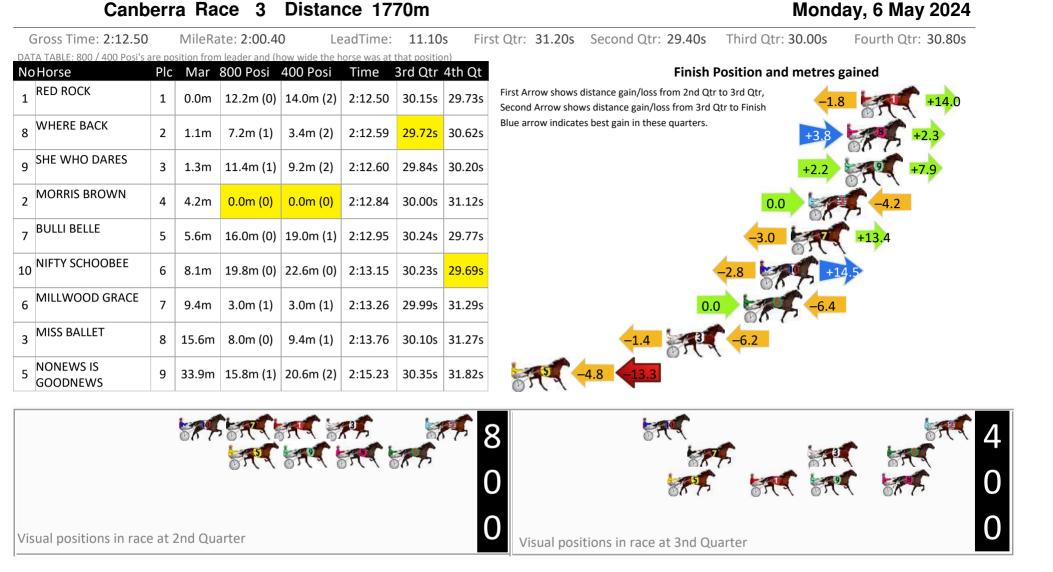
RISE Digital, Harness Racing Australia nor the provider accepts any responsibility for the completeness or accuracy of any of the information contained herein, and makes no representations about its suitability for any particular purpose. Users should make their own judgements about those matters and/or seek independent advice. You assume all risks associated with use of data provided on this page

Monday, 6 May 2024

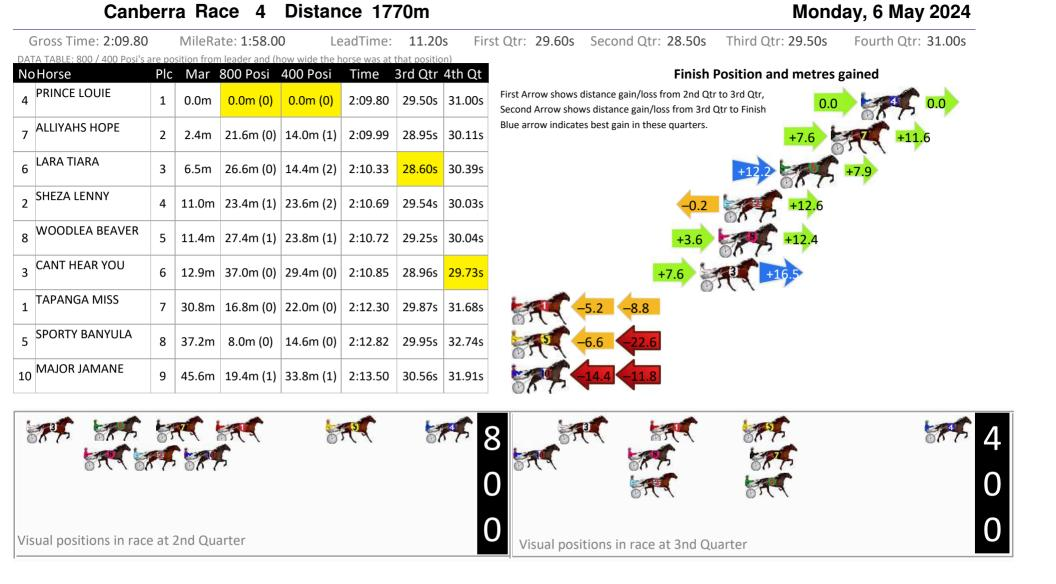






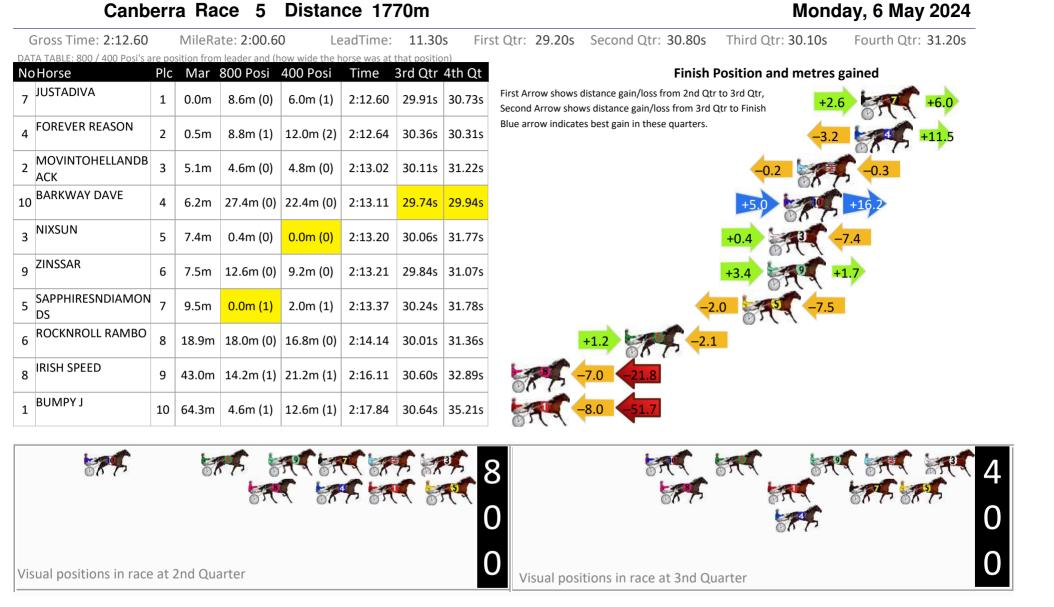






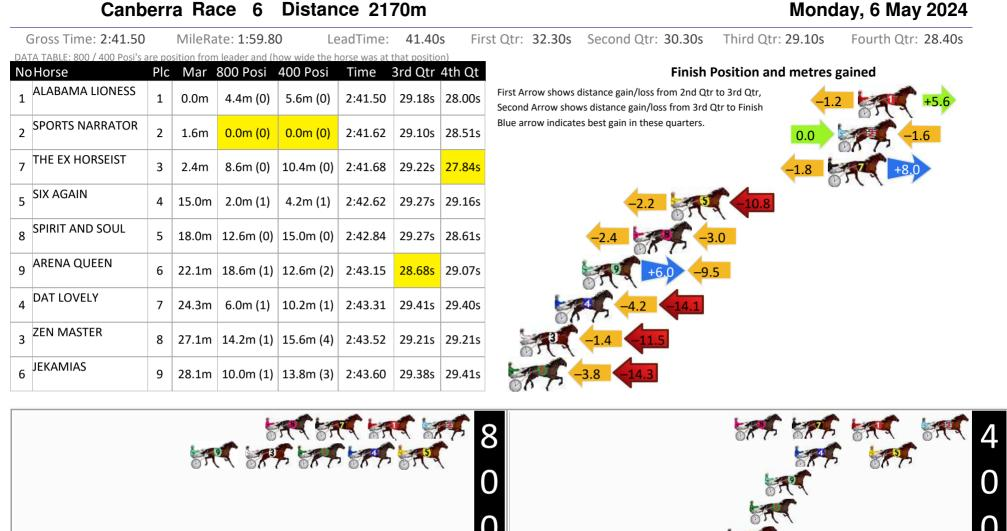








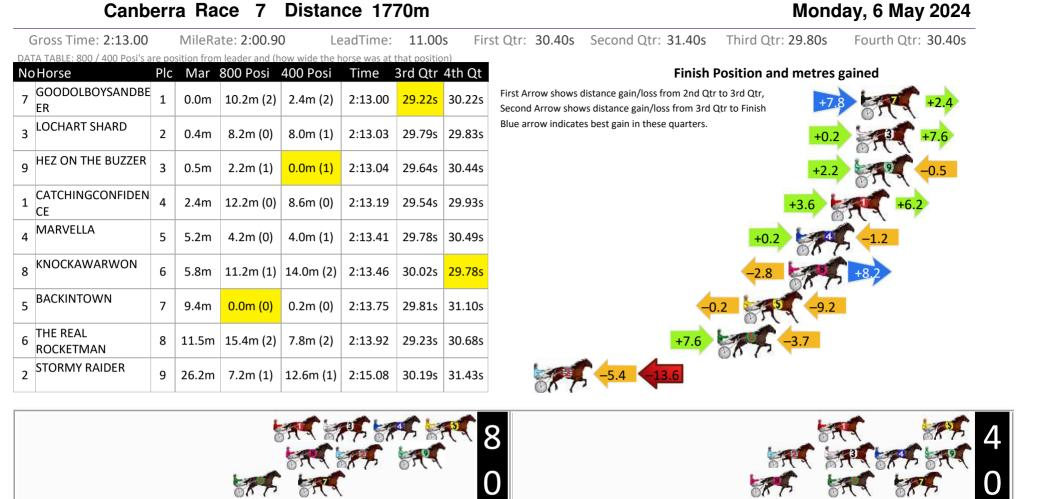




Visual positions in race at 3nd Qua

Visual positions in race at 2nd Quarter

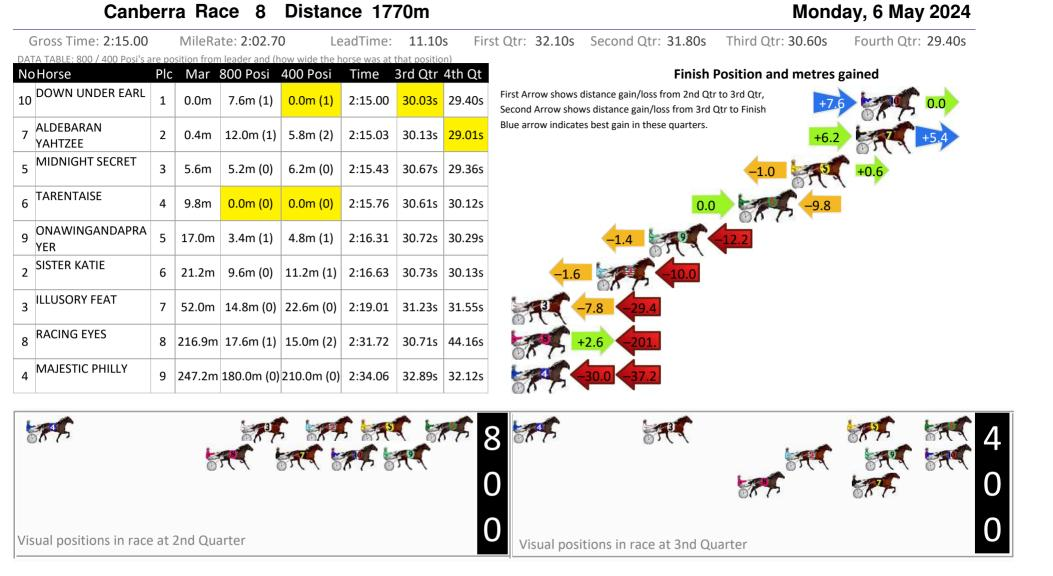




Visual positions in race at 3nd Quarter



Visual positions in race at 2nd Quarter







Canberra Race 9 Distance 1770m

Monday, 6 May 2024

