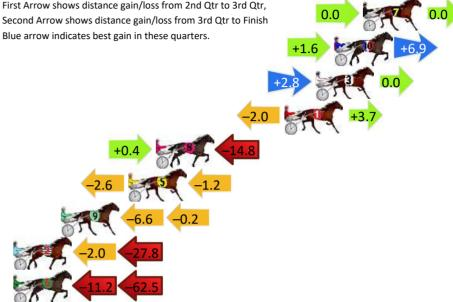
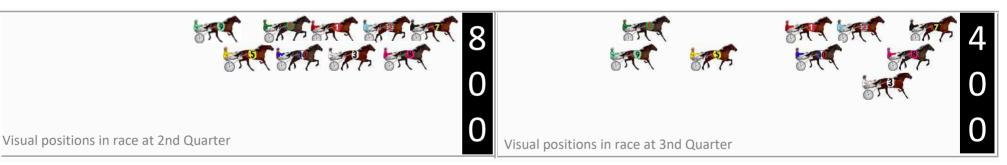
Third Otr: 28.70s Gross Time: 2:04.60 MileRate: 1:55.90 First Qtr: 28.60s Second Qtr: 30.40s Fourth Qtr: 28.80s LeadTime: 8.10s

DATA TABLE: 800 / 400 Posi's are position from leader and (how wide the horse was at that position)

MI	No Horse Plc Mar 800 Posi 400 Posi Time 3rd Qtr 4th Qt									
INO	Horse	Plc	Mar	800 Posi	400 Posi	Time	sra Utr	4th Qt		
7	TAKE OUT	1	0.0m	0.0m (0)	0.0m (0)	2:04.60	28.70s	28.80s		
10	PUPPETEER	2	2.3m	10.8m (1)	9.2m (1)	2:04.77	28.59s	28.31s		
3	CHASIN BETTER DAYS	3	3.8m	6.6m (1)	3.8m (2)	2:04.89	28.50s	28.80s		
1	HAZZA IS WATCHING	4	6.3m	8.0m (0)	10.0m (0)	2:05.08	28.84s	28.54s		
8	ALWAYSBMINNIE	5	16.6m	2.2m (1)	1.8m (1)	2:05.85	28.67s	29.86s		
5	JOHNNYS BLUE	6	18.8m	15.0m (1)	17.6m (1)	2:06.02	28.89s	28.89s		
9	LAYLA SHANNON	7	24.2m	17.4m (0)	24.0m (1)	2:06.43	29.17s	28.81s		
2	TUKURUA	8	33.6m	3.8m (0)	5.8m (0)	2:07.14	28.84s	30.79s		
6	NEW TRICKS	9	85.5m	11.8m (0)	23.0m (0)	2:11.06	29.49s	33.27s		

# Finish Position and metres gained First Arrow shows distance gain/loss from 2nd Qtr to 3rd Qtr,







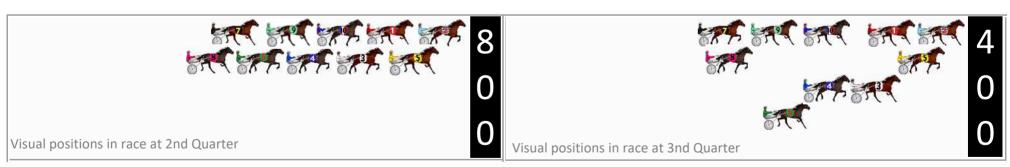


Gross Time: 2:03.40 MileRate: 1:54.80 LeadTime: 8.10s First Qtr: 27.90s Second Qtr: 30.90s Third Qtr: 28.30s Fourth Qtr: 28.20s

DATA TABLE: 800 / 400 Posi's are position from leader and (how wide the horse was at that position)

No	Horse	Plc	Mar	800 Posi	400 Posi	Time	3rd Qtr	4th Qt
2	IDEAL TIMING	1	0.0m	0.0m (0)	0.0m (0)	2:03.40	28.30s	28.20s
1	DORRISTOPAYTHEBIL L	2	8.4m	4.2m (0)	4.0m (0)	2:04.02	28.29s	28.51s
5	THE VIXEN	3	8.7m	2.4m (1)	1.6m (1)	2:04.04	28.24s	28.70s
4	BETTING JEWEL	4	11.0m	10.6m (1)	9.2m (2)	2:04.22	28.20s	28.33s
6	TWENTYEIGHTBLACK	5	12.0m	14.6m (1)	12.4m (3)	2:04.29	28.15s	28.17s
3	ROCKIN IN PARADISE	6	12.6m	6.6m (1)	5.4m (2)	2:04.33	28.22s	28.70s
8	SCRUFFY	7	12.9m	18.6m (1)	17.0m (1)	2:04.36	28.19s	27.91s
7	ROCK THE NATION	8	14.2m	16.6m (0)	17.6m (0)	2:04.45	28.37s	27.96s
9	ALWAYSBMYPONY	9	19.9m	12.2m (0)	13.4m (0)	2:04.87	28.39s	28.66s
10	NOR WESTA	10	20.7m	8.2m (0)	9.2m (0)	2:04.93	28.37s	29.01s

Finish Position and metres gained	
First Arrow shows distance gain/loss from 2nd Qtr to 3rd Qtr, Second Arrow shows distance gain/loss from 3rd Qtr to Finish  0.0	
Blue arrow indicates best gain in these quarters. +0.2 -4.4 +0.8 -7.1	В
+1.4 -1.8	
+2.2 +0.4	
+1.2 -7.2	
+1.6	
-1.0 +3.4	
-1.2 -6.5	
-1.0	





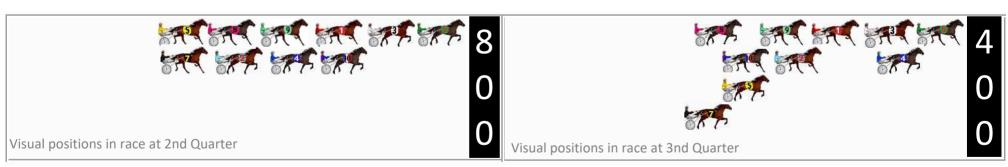


Gross Time: 2:45.50 MileRate: 1:57.90 LeadTime: 48.80s First Qtr: 29.20s Second Qtr: 30.20s Third Qtr: 28.20s Fourth Qtr: 29.10s

DATA TABLE: 800 / 400 Posi's are position from leader and (how wide the horse was at that position)

No	A TABLE: 800 / 400 Posi's a Horse	Plc	Mar	800 Posi	400 Posi		3rd Qtr	
3	MICK DANGER	1	0.0m	4.0m (0)	4.2m (0)	2:45.50	28.22s	28.80s
6	ROCKU	2	0.4m	0.0m (0)	0.0m (0)	2:45.53	28.20s	29.13s
1	JUNGLE BABY	3	1.8m	8.2m (0)	8.4m (0)	2:45.64	28.22s	28.62s
8	PACING HOPE	4	7.1m	16.8m (0)	17.8m (0)	2:46.04	28.28s	28.33s
4	EAGLE COMMANDER	5	12.2m	11.8m (1)	3.2m (1)	2:46.43	27.58s	29.75s
9	GWYNETH P	6	12.6m	12.6m (0)	12.6m (0)	2:46.46	28.20s	29.10s
5	BEACHRIDE	7	19.3m	20.8m (0)	15.6m (2)	2:46.97	27.83s	29.37s
7	SATELLITE SIMBA	8	19.5m	20.6m (1)	18.6m (3)	2:46.99	28.06s	29.17s
2	WESTERN BILL	9	20.9m	16.2m (1)	11.4m (1)	2:47.10	27.85s	29.79s
10	MAID OF MONEY	10	27.5m	7.8m (1)	15.6m (1)	2:47.60	28.74s	29.96s

# 









# Wednesday, 8 May 2024

Gross Time: 2:03.60 MileRate: 1:55.00 LeadTime: 8.20s First Qtr: 28.90s Second Qtr: 30.10s Third Qtr: 27.90s Fourth Qtr: 28.50s

DATA TABLE: 800 / 400 Posi's are position from leader and (how wide the horse was at that position)

No	Horse	Plc	Mar	800 Posi	400 Posi	Time	3rd Qtr	4th Qt
6	SKITTLE BOMB	1	0.0m	21.0m (1)	9.2m (2)	2:03.60	27.08s	27.85s
3	LETTUCE NIPYA	2	3.0m	0.0m (0)	0.0m (0)	2:03.82	27.90s	28.71s
9	KINGSTON SHANNON	3	8.3m	8.2m (0)	8.6m (0)	2:04.22	27.93s	28.48s
1	TOLKOWSKY	4	9.4m	4.0m (0)	4.0m (0)	2:04.30	27.90s	28.88s
7	THE TEXAS RANGER	5	11.4m	16.6m (1)	15.2m (2)	2:04.45	27.80s	28.23s
4	MERAKI	6	12.4m	4.0m (1)	3.6m (1)	2:04.53	27.87s	29.12s
8	SPEED DIAL	7	13.0m	16.2m (0)	17.8m (1)	2:04.57	28.02s	28.16s
10	SMOOTH OVERARM	8	14.0m	12.0m (0)	12.8m (0)	2:04.65	27.96s	28.59s
2	BO DUKE	9	15.1m	8.2m (1)	7.6m (1)	2:04.73	27.85s	29.03s
5	OUR UNCLE NEV	10	25.8m	12.6m (1)	12.2m (1)	2:05.53	27.86s	29.46s







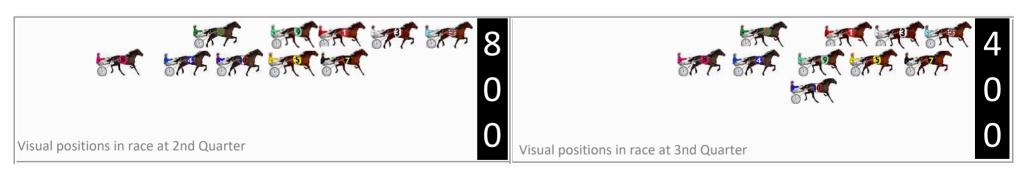


Gross Time: 2:03.30 MileRate: 1:54.70 LeadTime: 8.00s First Qtr: 28.10s Second Qtr: 30.50s Third Qtr: 29.00s Fourth Qtr: 27.70s

DATA TABLE: 800 / 400 Posi's are position from leader and (how wide the horse was at that position)

No	Horse	Plc	Mar	800 Posi	400 Posi	Time	3rd Qtr	4th Qt
7	I BREAK THE LINE	1	0.0m	8.4m (1)	1.6m (1)	2:03.30	28.52s	27.59s
3	COURT ON THE EDGE	2	1.9m	4.4m (0)	4.0m (0)	2:03.44	28.97s	27.56s
1	TERRYRAMA	3	4.9m	8.6m (0)	8.0m (0)	2:03.66	28.95s	27.49s
9	IAM THE CAPTAIN	4	5.1m	12.4m (0)	10.2m (1)	2:03.67	28.84s	27.35s
2	WORKS FOR ME	5	8.6m	0.0m (0)	0.0m (0)	2:03.93	29.01s	28.29s
10	OLD LUKE	6	10.2m	16.8m (1)	10.8m (2)	2:04.04	28.58s	27.66s
4	SHEZ THE REASON	7	10.5m	21.0m (1)	15.4m (1)	2:04.07	28.60s	27.36s
6	THERESA LOVE	8	10.6m	18.6m (0)	14.8m (0)	2:04.07	28.73s	27.41s
5	PAS DE CHEVAL	9	11.7m	12.6m (1)	6.0m (1)	2:04.15	28.54s	28.09s
8	CASSIUS DECK	10	13.2m	26.4m (1)	19.8m (1)	2:04.26	28.52s	27.25s

# Finish Position and metres gained First Arrow shows distance gain/loss from 2nd Qtr to 3rd Qtr, Second Arrow shows distance gain/loss from 3rd Qtr to Finish Blue arrow indicates best gain in these quarters. +0.4 +0.4 +3.1 +2.2 +5.1 0.0 -8.6 +6.0 +0.6 +5.6 +4.9



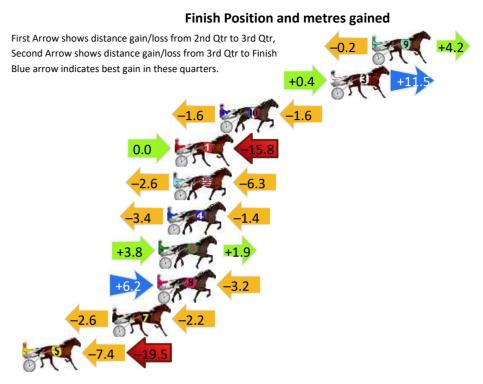


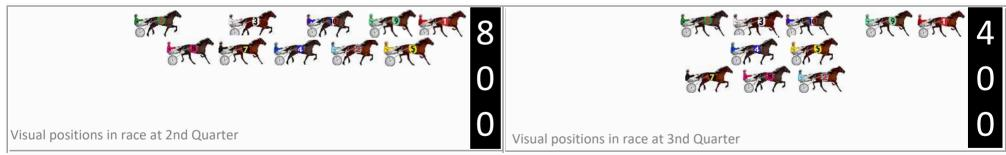


Gross Time: 2:05.50 MileRate: 1:56.70 LeadTime: 8.00s First Qtr: 28.40s Second Qtr: 31.30s Third Qtr: 28.60s Fourth Qtr: 29.20s

DATA TABLE: 800 / 400 Posi's are position from leader and (how wide the horse was at that position)

No	Horse	Plc	Mar	800 Posi	400 Posi	Time	3rd Qtr	4th Qt
9	SELSEY BILL	1	0.0m	4.0m (0)	4.2m (0)	2:05.50	28.62s	28.90s
3	THE DANCER	2	3.3m	15.2m (0)	14.8m (0)	2:05.75	28.58s	28.37s
10	BILL SHANNON	3	12.2m	9.0m (0)	10.6m (0)	2:06.43	28.71s	29.32s
1	CARBAGANOOSH	4	15.8m	0.0m (0)	0.0m (0)	2:06.71	28.59s	30.35s
2	BLING THE LUCK	5	15.9m	7.0m (1)	9.6m (2)	2:06.72	28.78s	29.66s
4	BELL RIVER BOY	6	16.4m	11.6m (1)	15.0m (1)	2:06.76	28.84s	29.30s
6	THE HANDSOME ONE	7	17.1m	22.8m (0)	19.0m (0)	2:06.81	28.33s	29.06s
8	MITSI GAYNOR	8	17.2m	20.2m (1)	14.0m (2)	2:06.82	28.15s	29.43s
7	STUDLEIGH STARLITE	9	20.8m	16.0m (1)	18.6m (2)	2:07.09	28.79s	29.36s
5	DONT TELL PHYLLIS	10	29.7m	2.8m (1)	10.2m (1)	2:07.77	29.12s	30.62s









RISE Digital, Harness Racing Australia nor the provider accepts any responsibility for the completeness or accuracy of any of the information contained herein, and makes no representations about its suitability for any particular purpose. Users should make their own judgements about those matters and/or seek independent advice. You assume all risks associated with use of data provided on this page

Gross Time: 2:05.10 First Qtr: 30.10s Second Qtr: 30.10s Third Qtr: 27.80s Fourth Qtr: 29.10s MileRate: 1:56.40 LeadTime: 8.00s

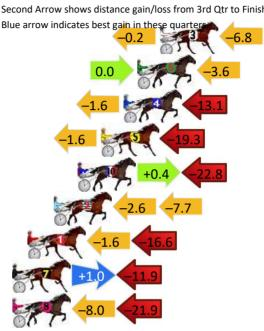
DATA TABLE: 800 / 400 Posi's are position from leader and (how wide the horse was at that position)

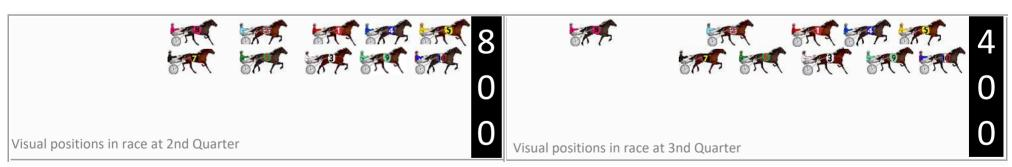
	Horse	Plc	Mar	800 Posi	400 Posi	Time	3rd Qtr	4th Qt
9	HOOKED ON WINNING	1	0.0m	4.8m (1)	4.2m (1)	2:05.10	27.76s	28.80s
3	HALL MOST AN ANGEL	2	16.2m	9.2m (1)	9.4m (1)	2:06.34	27.80s	29.59s
6	FIFTY THREE STARS	3	18.0m	14.4m (1)	14.4m (1)	2:06.47	27.79s	29.36s
4	MACS A DUDE	4	19.1m	4.4m (0)	6.0m (0)	2:06.56	27.89s	30.05s
5	HALL CASH	5	20.9m	0.0m (0)	1.6m (0)	2:06.70	27.88s	30.50s
10	ALWAYSATTHEBEAC H	6	22.8m	0.4m (1)	0.0m (1)	2:06.84	27.73s	30.75s
2	LITTLE POPCORN	7	24.7m	14.4m (0)	17.0m (0)	2:06.99	27.97s	29.66s
1	ROSIE ROMANCE	8	26.8m	8.6m (0)	10.2m (0)	2:07.15	27.89s	30.30s
7	DREAM MELODY	9	31.1m	20.2m (1)	19.2m (1)	2:07.47	27.71s	29.96s
8	EMILYS PRINCE	10	49.9m	20.0m (0)	28.0m (0)	2:08.91	28.33s	30.68s

### Finish Position and metres gained

First Arrow shows distance gain/loss from 2nd Qtr to 3rd Qtr. Second Arrow shows distance gain/loss from 3rd Qtr to Finish











Gross Time: 2:05.30 MileRate: 1:56.50 LeadTime: 8.10s First Qtr: 28.60s Second Qtr: 30.40s Third Qtr: 28.50s Fourth Qtr: 29.70s

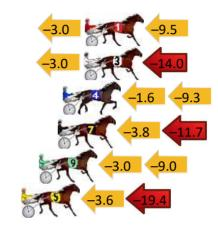
DATA TABLE: 800 / 400 Posi's are position from leader and (how wide the horse was at that position)

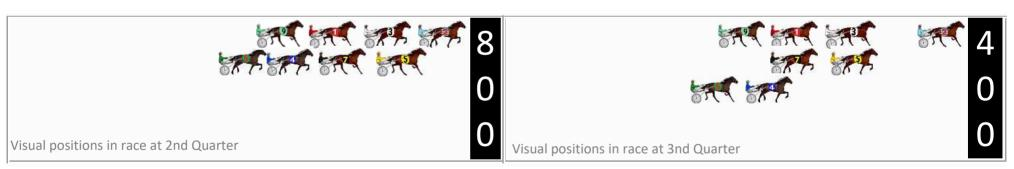
	Horse	Plc			400 Posi		3rd Qtr	
2	ALLNIGHT DANCER	1	0.0m	0.0m (0)	0.0m (0)	2:05.30	28.50s	29.70s
6	GISSELLE	2	2.1m	16.0m (1)	18.2m (2)	2:05.46	28.68s	28.51s
1	JOSEY MINT	3	21.3m	8.8m (0)	11.8m (0)	2:06.96	28.70s	30.40s
3	BARBARADAWNSHA NNON	4	21.4m	4.4m (0)	7.4m (0)	2:06.97	28.70s	30.73s
4	AUNTY JAMIE	5	23.1m	12.2m (1)	13.8m (2)	2:07.10	28.60s	30.39s
7	SUSIEQ SHANNON	6	23.5m	8.0m (1)	11.8m (1)	2:07.13	28.76s	30.56s
9	CELEBRITY CRUISE	7	25.0m	13.0m (0)	16.0m (0)	2:07.25	28.70s	30.36s
5	TULHURST JANET	8	26.4m	3.4m (1)	7.0m (1)	2:07.35	28.73s	31.13s

### Finish Position and metres gained

First Arrow shows distance gain/loss from 2nd Qtr to 3rd Qtr, Second Arrow shows distance gain/loss from 3rd Qtr to Finish Blue arrow indicates best gain in these quarters.











## Bathurst Race 9 Distance 1730m

# Wednesday, 8 May 2024

Third Qtr: 29.30s Gross Time: 2:08.80 MileRate: 1:59.80 First Qtr: 30.10s Second Qtr: 31.60s Fourth Qtr: 29.70s LeadTime: 8.10s

DATA TABLE: 800 / 400 Posi's are position from leader and (how wide the horse was at that position)

	Horse	Plc		800 Posi		Time	3rd Qtr	
3	TENEACHWAY	1	0.0m	4.4m (0)	4.0m (0)	2:08.80	29.27s	29.40s
2	BADLANDS GENGHIS	2	0.1m	2.8m (1)	0.0m (1)	2:08.81	29.09s	29.71s
5	WHISKEY ROYALE	3	0.4m	0.0m (0)	0.0m (0)	2:08.83	29.30s	29.73s
8	JILLIBY TSUNAMI	4	0.4m	11.8m (1)	8.4m (1)	2:08.83	29.05s	29.11s
7	IRK MCGLURK	5	2.5m	7.2m (1)	4.0m (2)	2:08.99	29.07s	29.59s
1	MONSTER MINT	6	8.3m	14.8m (0)	12.6m (0)	2:09.45	29.14s	29.38s
4	FOGWATCH	7	8.4m	8.8m (0)	8.0m (0)	2:09.45	29.24s	29.73s
6	SIR CANDY CLOUD	8	114.5m	36.0m (0)	70.0m (0)	2:17.71	31.77s	32.99s

# Finish Position and metres gained First Arrow shows distance gain/loss from 2nd Qtr to 3rd Qtr,





