
Gross Time: 2:28.10 MileRate: 1:57.40 First Qtr: 29.10s Second Qtr: 29.90s Third Qtr: 29.30s Fourth Qtr: 28.20s LeadTime: 31.60s

DATA TABLE: 800 / 400 Posi's are position from leader and (how wide the horse was at that position)

No	Horse	Plc	Mar	800 Posi	400 Posi	Time	3rd Qtr	4th Qt
5	SWEET CREATION	1	0.0m	4.0m (0)	4.4m (0)	2:28.10	29.32s	27.89s
10	GROSESTAR	2	15.0m	0.0m (0)	0.0m (0)	2:29.21	29.32s	29.25s
3	WALLAROY BOY	3	15.2m	11.8m (0)	12.4m (0)	2:29.23	29.35s	28.40s
1	THE DUDE	4	16.4m	8.0m (0)	8.4m (0)	2:29.32	29.34s	28.76s
9	SOUTHBOUND TRAIN	5	18.8m	15.8m (0)	16.4m (0)	2:29.49	29.35s	28.37s
8	BROOKESSMARTDAN CER	6	19.7m	12.0m (1)	12.2m (1)	2:29.56	29.32s	28.73s
6	HAPPY AS	7	20.5m	15.8m (1)	17.2m (2)	2:29.62	29.40s	28.43s
4	GLENN FORD	8	26.5m	7.8m (1)	22.0m (1)	2:30.06	30.32s	28.52s
7	MONEY HONEY	9	65.9m	3.8m (1)	18.0m (1)	2:32.98	30.38s	31.56s
2	CLOUDIN UP	10	112.2m	70.0m (0)	85.0m (0)	2:36.41	30.41s	30.11s

## Finish Position and metres gained

First Arrow shows distance gain/loss from 2nd Qtr to 3rd Qtr. Second Arrow shows distance gain/loss from 3rd Qtr to Finish Blue arrow indicates best gain in these quarters







Gross Time: 1:54.10 MileRate: 1:54.10 LeadTime: 0.00s First Qtr: 27.30s Second Qtr: 29.00s Third Qtr: 28.00s Fourth Qtr: 29.80s


DATA TABLE: 800 / 400 Posi's are position from leader and (how wide the horse was at that position)

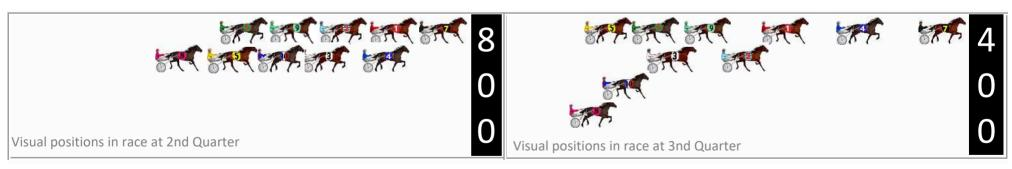
No	Horse	Plc	Mar	800 Posi	400 Posi	Time	3rd Qtr	4th Qt
7	HALSEY NICOLE	1	0.0m	0.0m (0)	0.0m (0)	1:54.10	28.00s	29.80s
8	PRINCESS REMI	2	13.3m	21.2m (1)	28.0m (3)	1:55.14	28.52s	28.71s
4	SHEZA REBEL	3	16.8m	4.6m (1)	6.6m (0)	1:55.41	28.12s	30.56s
10	OUR PRINCESS KENNEDY	4	23.5m	13.0m (1)	25.4m (2)	1:55.93	28.90s	29.66s
5	NIGHTWATCH STAR	5	24.7m	17.0m (1)	26.8m (0)	1:56.03	28.71s	29.64s
2	LADY PEBBLES	6	26.8m	8.0m (0)	15.8m (1)	1:56.19	28.54s	30.61s
9	NIVEKALON PUNTA	7	30.7m	12.0m (0)	18.8m (0)	1:56.50	28.46s	30.68s
1	SUNDAY SESH	8	34.8m	4.0m (0)	12.6m (0)	1:56.82	28.57s	31.44s
6	TRUE STEPPER	9	37.0m	16.0m (0)	23.0m (0)	1:56.99	28.47s	30.84s
3	FEELING LUCKY	10	39.7m	9.4m (1)	21.8m (1)	1:57.20	28.85s	31.13s

## Finish Position and metres gained

First Arrow shows distance gain/loss from 2nd Qtr to 3rd Qtr, Second Arrow shows distance gain/loss from 3rd Qtr to Finish







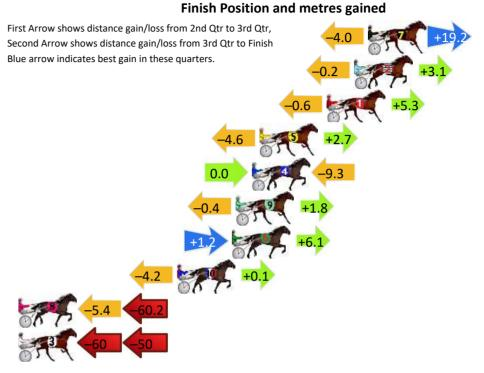





Gross Time: 2:28.20 MileRate: 1:57.50 LeadTime: 28.40s First Qtr: 30.80s Second Qtr: 30.60s Third Qtr: 29.30s Fourth Qtr: 29.10s

DATA TABLE: 800 / 400 Posi's are position from leader and (how wide the horse was at that position)

	Horse	Plc	Mar	800 Posi	400 Posi		3rd Qtr	
7	COLIN BROMAC	1	0.0m	15.2m (1)	19.2m (1)	2:28.20	29.59s	27.71s
2	FLARE UP	2	1.1m	4.0m (0)	4.2m (0)	2:28.28	29.31s	28.88s
1	OUTLOOK	3	3.3m	8.0m (0)	8.6m (0)	2:28.45	29.34s	28.72s
5	ABDICATE	4	8.7m	6.8m (1)	11.4m (2)	2:28.86	29.63s	28.90s
4	LOVE LOU	5	9.3m	0.0m (0)	0.0m (0)	2:28.91	29.30s	29.77s
9	POPSTAROMAR	6	10.6m	12.0m (0)	12.4m (0)	2:29.01	29.33s	28.97s
6	MARK MY WORDS	7	10.9m	18.2m (0)	17.0m (0)	2:29.03	29.21s	28.66s
10	BE GOOD BENNY	8	15.3m	11.2m (1)	15.4m (1)	2:29.37	29.60s	29.09s
8	STONEYROYD	9	68.0m	2.4m (1)	7.8m (1)	2:33.39	29.71s	33.46s
3	PAYTONS ROCK	10	309.3m	200.0m (0)	260.0m (0)	2:51.81	33.67s	32.67s









## Newcastle Race 4 Distance 1609m

## Friday, 10 May 2024

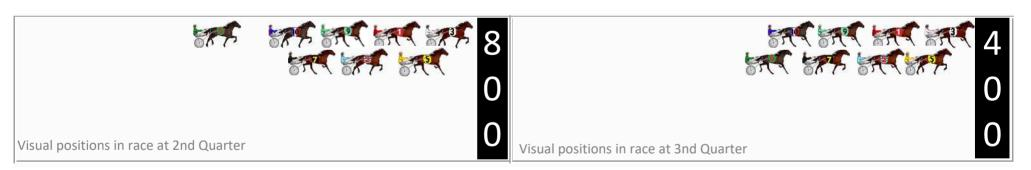
Gross Time: 1:53.40 MileRate: 1:53.40 LeadTime: 0.00s First Qtr: 27.20s Second Qtr: 30.20s Third Qtr: 27.70s Fourth Qtr: 28.40s

DATA TABLE: 800 / 400 Posi's are position from leader and (how wide the horse was at that position)

No	Horse	Plc	Mar	800 Posi	400 Posi	Time	3rd Qtr	4th Qt
6	ROCLEA IMAGE	1	0.0m	18.6m (0)	14.4m (1)	1:53.40	27.42s	27.38s
2	DUGGEE SLOY	2	0.2m	6.8m (1)	5.4m (1)	1:53.41	27.61s	28.03s
9	SOHO SINATRA	3	4.7m	8.4m (0)	8.6m (0)	1:53.75	27.72s	28.12s
1	WAYOUTWEST	4	6.6m	4.2m (0)	4.2m (0)	1:53.89	27.70s	28.57s
7	RUNFROMTERROR	5	7.7m	11.0m (1)	9.8m (1)	1:53.97	27.62s	28.25s
10	BETTOR TO BE TRICKY	6	12.2m	12.6m (0)	12.6m (0)	1:54.31	27.70s	28.37s
5	SOME CHEVRON	7	14.4m	2.2m (1)	1.6m (1)	1:54.47	27.65s	29.30s
3	CUT GLASS	8	19.4m	0.0m (0)	0.0m (0)	1:54.85	27.68s	29.77s

## First Arrow shows distance gain/loss from 2nd Qtr to 3rd Qtr, Second Arrow shows distance gain/loss from 3rd Qtr to Finish Blue arrow indicates best gain in these quarters. +1.4 +5.2 -0.2 +3.9 0.0 -2.4

Finish Position and metres gained








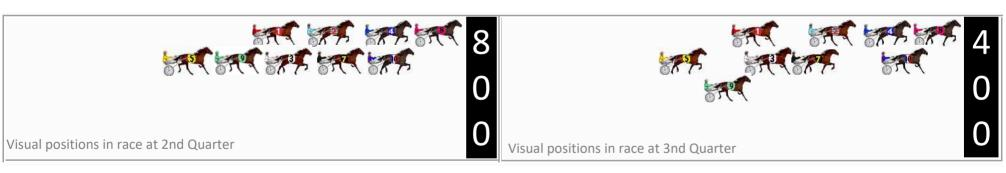
Gross Time: 1:53.30 MileRate: 1:53.30 LeadTime: 0.00s First Qtr: 27.60s Second Qtr: 30.80s Third Qtr: 27.30s Fourth Qtr: 27.60s

DATA TABLE: 800 / 400 Posi's are position from leader and (how wide the horse was at that position)

No	Horse	Plc	Mar	800 Posi	400 Posi	Time	3rd Qtr	4th Qt
2	COLBY	1	0.0m	8.6m (0)	8.4m (0)	1:53.30	27.29s	27.02s
10	FAR OUT BRO	2	1.3m	3.8m (1)	2.6m (1)	1:53.39	27.22s	27.51s
4	RICKOSHAY	3	3.4m	4.0m (0)	4.0m (0)	1:53.55	27.30s	27.56s
8	ALWAYS THUNDER	4	6.5m	0.0m (0)	0.0m (0)	1:53.77	27.30s	28.05s
3	SPIRIT KING	5	17.3m	12.0m (1)	13.6m (1)	1:54.56	27.41s	27.85s
9	ROYAL GAMBLE	6	18.0m	16.0m (1)	16.8m (2)	1:54.61	27.35s	27.68s
5	SHADES OF HEAVEN	7	18.9m	20.2m (1)	20.4m (1)	1:54.67	27.31s	27.50s
7	HAZELNUTS	8	20.5m	7.8m (1)	9.8m (1)	1:54.79	27.43s	28.33s
1	STICK MAN	9	26.4m	13.0m (0)	14.6m (0)	1:55.22	27.40s	28.41s

## Finish Position and metres gained









First Otr: 28.10s Second Otr: 30.70s Third Otr: 27.90s Fourth Qtr: 28.70s Gross Time: 1:55.40 MileRate: 1:55.40 LeadTime: 0.00s

DATA TABLE: 800 / 400 Posi's are position from leader and (how wide the horse was at that position)

	Horse	Plc	Mar	800 Posi	400 Posi	Time	3rd Qtr	4th Qt
6	PETER FORSBERG	1	0.0m	3.2m (1)	0.0m (1)	1:55.40	27.67s	28.70s
5	STEALTH BOMBA	2	4.2m	0.0m (0)	0.6m (0)	1:55.72	27.94s	28.96s
8	DOLLARSIGN	3	29.7m	21.6m (1)	21.2m (2)	1:57.64	27.86s	29.31s
10	SMOOTH ROLLING	4	30.4m	17.4m (1)	17.0m (2)	1:57.69	27.86s	29.66s
2	GLITTER STRIP	5	31.2m	12.8m (1)	12.6m (2)	1:57.75	27.87s	30.03s
4	MY ULTIMATE MAJOR	6	39.6m	8.8m (1)	12.6m (1)	1:58.38	28.14s	30.63s
7	DOUGS RULES	7	39.9m	25.6m (1)	20.6m (0)	1:58.41	27.53s	30.08s
9	MY ULTIMATE COBBER	8	46.8m	13.0m (0)	19.2m (1)	1:58.93	28.31s	30.67s
1	ITS INEVITABLE	9	47.7m	8.0m (0)	16.4m (0)	1:58.99	28.46s	30.93s
3	JUST WON MORE	10	64.6m	4.0m (0)	12.6m (0)	2:00.27	28.45s	32.41s

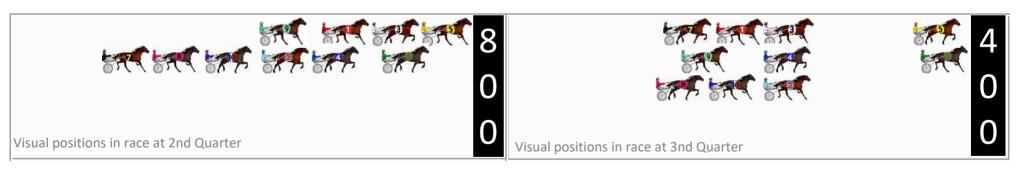
### Finish Position and metres gained

First Arrow shows distance gain/loss from 2nd Qtr to 3rd Qtr. Second Arrow shows distance gain/loss from 3rd Qtr to Finish

Blue arrow indicates best gain in these quarters.



OF P	+0.4	-8.5
OF T	+0.4	-13.4
	+0.2	-18.6
000	<del>-3.8</del>	-27.0
OF C	+5.0	-19.3
07(3	-6.2	-27.6
37(-1	<b>−8.4</b>	-31.3
	-8.6	-52.0







Gross Time: 2:26.90 MileRate: 1:56.50 LeadTime: 28.90s First Qtr: 30.60s Second Qtr: 30.30s Third Qtr: 29.00s Fourth Qtr: 28.10s

DATA TABLE: 800 / 400 Posi's are position from leader and (how wide the horse was at that position)

No	Horse	Plc	Mar	800 Posi	400 Posi	Time	3rd Qtr	4th Qt
4	MONDELLO BEACH	1	0.0m	8.2m (1)	4.4m (2)	2:26.90	28.73s	27.79s
3	BETTER HARLEY	2	11.2m	0.0m (0)	0.0m (0)	2:27.73	29.01s	28.88s
9	IDEAL MONDO	3	16.9m	8.6m (0)	9.0m (0)	2:28.15	29.04s	28.65s
6	SILVER LADY	4	17.2m	12.6m (0)	13.4m (0)	2:28.17	29.06s	28.37s
1	ARCTIC BEAST	5	26.5m	4.4m (0)	4.8m (0)	2:28.86	29.05s	29.62s
7	HASLER	6	28.6m	16.8m (0)	17.4m (0)	2:29.01	29.06s	28.88s
2	SPORTING ROBYN	7	39.6m	17.4m (1)	16.2m (1)	2:29.82	28.94s	29.73s
8	BUDDY PERFECT	8	41.2m	12.4m (1)	11.4m (1)	2:29.94	28.96s	30.18s
5	LONGNWINDINGROA D	9	50.0m	21.8m (1)	21.0m (1)	2:30.59	28.98s	30.13s
10	IGNITE THE FIRE	10	75.2m	4.0m (1)	6.8m (1)	2:32.45	29.28s	32.88s

# Finish Position and metres gained First Arrow shows distance gain/loss from 2nd Qtr to 3rd Qtr, Second Arrow shows distance gain/loss from 3rd Qtr to Finish Blue arrow indicates best gain in these quarters. -0.4 9 -7.9 -0.8 -3.8 +1.0 -29.8 +1.0 -29.8 +0.8 -29.0

