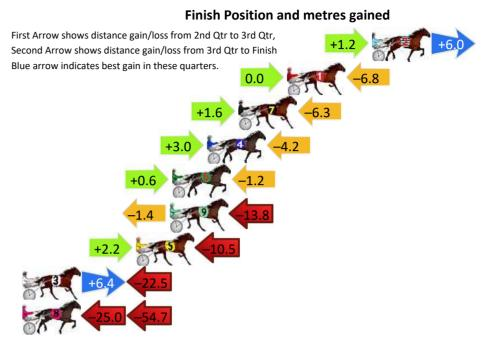
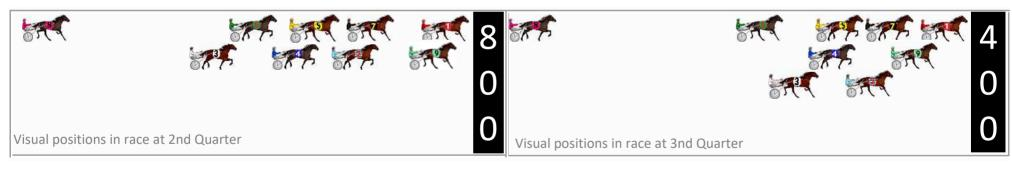
Gross Time: 2:10.10 MileRate: 2:00.30 LeadTime: 9.90s First Qtr: 31.00s Second Qtr: 30.30s Third Qtr: 31.20s Fourth Qtr: 27.70s

| No | Horse               | Plc | Mar    | 800 Posi  | 400 Posi  | Time    | 3rd Qtr | 4th Qt |
|----|---------------------|-----|--------|-----------|-----------|---------|---------|--------|
| 2  | OTTOS WEALTH        | 1   | 0.0m   | 7.2m (1)  | 6.0m (2)  | 2:10.10 | 31.09s  | 27.29s |
| 1  | ANGELIC ATTITUDE    | 2   | 6.8m   | 0.0m (0)  | 0.0m (0)  | 2:10.60 | 31.23s  | 28.17s |
| 7  | MAKES YOU<br>WONDER | 3   | 10.7m  | 6.0m (0)  | 4.4m (0)  | 2:10.88 | 31.11s  | 28.13s |
| 4  | JETTER SON          | 4   | 13.2m  | 12.0m (1) | 9.0m (1)  | 2:11.06 | 31.00s  | 27.99s |
| 6  | BASILS BLACKSPARRA  | 5   | 16.0m  | 15.4m (0) | 14.8m (0) | 2:11.27 | 31.16s  | 27.78s |
| 9  | WAMBOYNE<br>MACHETE | 6   | 16.2m  | 1.0m (1)  | 2.4m (1)  | 2:11.28 | 31.36s  | 28.65s |
| 5  | TUFFASOLDBOOTS      | 7   | 18.9m  | 10.6m (0) | 8.4m (0)  | 2:11.48 | 31.08s  | 28.42s |
| 3  | SANDERS             | 8   | 34.7m  | 18.6m (1) | 12.2m (2) | 2:12.63 | 30.83s  | 29.25s |
| 8  | ELLENS DELIGHT      | 9   | 114.7m | 35.0m (0) | 60.0m (0) | 2:18.46 | 33.27s  | 31.47s |









Gross Time: 2:42.20 MileRate: 2:02.00 LeadTime: 38.30s First Qtr: 33.00s Second Qtr: 31.40s Third Qtr: 30.00s Fourth Qtr: 29.50s


DATA TABLE: 800 / 400 Posi's are position from leader and (how wide the horse was at that position)


| No | Horse                 | Plc | Mar   | 800 Posi  | 400 Posi  | Time    | 3rd Qtr | 4th Qt |
|----|-----------------------|-----|-------|-----------|-----------|---------|---------|--------|
| 9  | OLE CHESTER           | 1   | 0.0m  | 11.0m (2) | 4.4m (2)  | 2:42.20 | 29.51s  | 29.18s |
| 8  | DANIBOY               | 2   | 0.2m  | 6.4m (2)  | 0.4m (2)  | 2:42.22 | 29.56s  | 29.49s |
| 6  | DOTTIE FEELS GOOD     | 3   | 10.1m | 14.4m (0) | 14.2m (1) | 2:42.98 | 29.98s  | 29.20s |
| 3  | SHEZALEGACY           | 4   | 11.9m | 5.2m (1)  | 4.2m (1)  | 2:43.12 | 29.93s  | 30.06s |
| 10 | BARKWAY DAVE          | 5   | 14.0m | 13.4m (1) | 9.0m (2)  | 2:43.28 | 29.68s  | 29.87s |
| 7  | ROCKNROLL<br>STARDOM  | 6   | 17.2m | 10.0m (0) | 10.0m (0) | 2:43.53 | 30.00s  | 30.03s |
| 4  | AMERICAN<br>BOULEVARD | 7   | 20.1m | 0.0m (1)  | 0.0m (1)  | 2:43.75 | 30.01s  | 30.97s |
| 2  | SOMEBODYS GIRL        | 8   | 21.8m | 1.0m (0)  | 0.4m (0)  | 2:43.89 | 29.97s  | 31.07s |
| 1  | TASSIE SAFARI         | 9   | 24.6m | 4.8m (0)  | 5.4m (0)  | 2:44.10 | 30.06s  | 30.91s |
| 5  | PEPPA                 | 10  | 28.7m | 19.2m (0) | 19.0m (1) | 2:44.42 | 29.99s  | 30.21s |

## Finish Position and metres gained

First Arrow shows distance gain/loss from 2nd Qtr to 3rd Qtr, Second Arrow shows distance gain/loss from 3rd Qtr to Finish Blue arrow indicates best gain in these quarters.











# West Wyalong Race 3 Distance 2140m

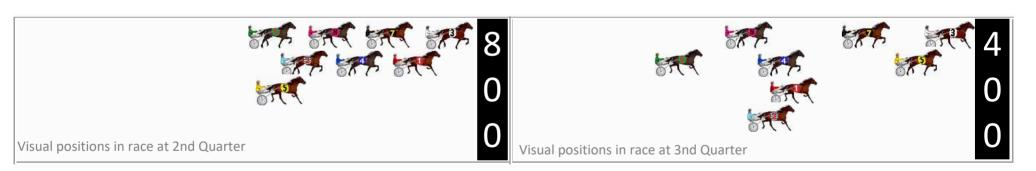
# Friday, 10 May 2024

Gross Time: 2:41.20 MileRate: 2:01.20 LeadTime: 39.50s First Qtr: 32.30s Second Qtr: 30.90s Third Qtr: 30.10s Fourth Qtr: 28.40s

DATA TABLE: 800 / 400 Posi's are position from leader and (how wide the horse was at that position)

|   | Horse                | Plc |       | 800 Posi  | 400 Posi  |         | 3rd Qtr |        |
|---|----------------------|-----|-------|-----------|-----------|---------|---------|--------|
| 3 | THANKS BE TO GOD     | 1   | 0.0m  | 0.0m (0)  | 0.0m (0)  | 2:41.20 | 30.10s  | 28.40s |
| 5 | PIRANI PRINCESS      | 2   | 5.4m  | 13.6m (2) | 2.4m (1)  | 2:41.60 | 29.29s  | 28.61s |
| 4 | GEOFFREY BEE         | 3   | 16.9m | 7.2m (1)  | 13.4m (1) | 2:42.46 | 30.56s  | 28.65s |
| 7 | SHES GOT A REASON    | 4   | 18.8m | 4.8m (0)  | 6.6m (0)  | 2:42.60 | 30.26s  | 29.26s |
| 8 | NOTTADOUBT           | 5   | 26.1m | 9.4m (0)  | 16.0m (0) | 2:43.15 | 30.60s  | 29.11s |
| 6 | ARTS CLASSIC         | 6   | 29.1m | 14.2m (0) | 21.6m (1) | 2:43.37 | 30.65s  | 28.93s |
| 1 | EYES FOR DOLLARS     | 7   | 37.8m | 2.6m (1)  | 12.4m (2) | 2:44.02 | 30.87s  | 30.19s |
| 2 | VILLAGE<br>GENTLEMAN | 8   | 71.5m | 11.6m (1) | 14.2m (3) | 2:46.53 | 30.41s  | 32.45s |

# Finish Position and metres gained First Arrow shows distance gain/loss from 2nd Qtr to 3rd Qtr, Second Arrow shows distance gain/loss from 3rd Qtr to Finish Blue arrow indicates best gain in these quarters. -3.0 -6.2 -3.5 -1.8 -1.2.2







Gross Time: 2:37.90 MileRate: 1:58.80 LeadTime: 38.50s First Qtr: 31.90s Second Qtr: 29.60s Third Qtr: 30.40s Fourth Qtr: 27.50s

DATA TABLE: 800 / 400 Posi's are position from leader and (how wide the horse was at that position)


|   | Horse                 | Plc | Mar   | 800 Posi  |           | Time    | 3rd Qtr |        |
|---|-----------------------|-----|-------|-----------|-----------|---------|---------|--------|
| 1 | PAYROLL               | 1   | 0.0m  | 0.0m (0)  | 0.0m (0)  | 2:37.90 | 30.40s  | 27.50s |
| 3 | SEEMESHINEYHEELS      | 2   | 30.8m | 6.4m (1)  | 7.8m (1)  | 2:40.13 | 30.58s  | 29.07s |
| 4 | MASTABLASTA           | 3   | 49.0m | 15.0m (1) | 17.8m (1) | 2:41.45 | 30.71s  | 29.63s |
| 5 | HOLY CAMP PAXTON      | 4   | 49.2m | 19.0m (1) | 17.6m (2) | 2:41.46 | 30.41s  | 29.66s |
| 2 | BETTOR A GIRL         | 5   | 55.2m | 11.0m (1) | 13.2m (2) | 2:41.89 | 30.71s  | 30.37s |
| 7 | CLASSIC BEESMACK      | 6   | 61.2m | 5.0m (0)  | 7.4m (0)  | 2:42.33 | 30.77s  | 31.18s |
| 6 | BURRABADINE<br>DANCER | 7   | 77.7m | 2.4m (1)  | 11.8m (1) | 2:43.52 | 31.31s  | 32.01s |
| 8 | SPECIAL MEANING       | 8   | 80.8m | 10.2m (0) | 15.6m (0) | 2:43.75 | 31.02s  | 31.96s |

### **Finish Position and metres gained**

First Arrow shows distance gain/loss from 2nd Qtr to 3rd Qtr, Second Arrow shows distance gain/loss from 3rd Qtr to Finish



| Blue arrow indicates best gain in these qua<br>-1.4 -23.0 | arters. |
|---|---------|
| -2.8 -31.2  |         |
| -2.2 -42.0  |         |
| -2.2 -42.0<br>-2.4 -53.8                                  |         |
| -9.4 -65.9  |         |
| -5.4 -65.2  |         |





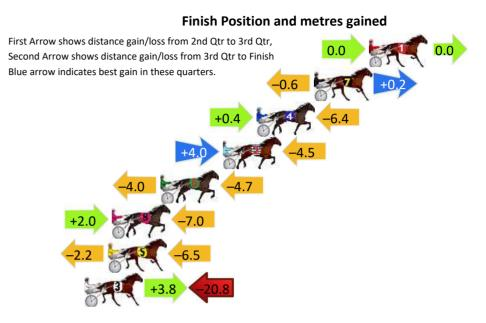



# West Wyalong Race 5 Distance 1740m

# Friday, 10 May 2024

Gross Time: 2:12.80 MileRate: 2:02.80 LeadTime: 9.70s First Qtr: 31.90s Second Qtr: 33.80s Third Qtr: 30.40s Fourth Qtr: 27.00s

|   | Horse                | Plc |       | 800 Posi  | 400 Posi  |         | 3rd Qtr |        |
|---|----------------------|-----|-------|-----------|-----------|---------|---------|--------|
| 1 | DEBRA JEAN           | 1   | 0.0m  | 0.0m (0)  | 0.0m (0)  | 2:12.80 | 30.40s  | 27.00s |
| 7 | GIRL JUST FLY        | 2   | 4.4m  | 4.0m (0)  | 4.6m (0)  | 2:13.11 | 30.44s  | 26.99s |
| 4 | ALLIYAHS HOPE        | 3   | 9.0m  | 3.0m (1)  | 2.6m (1)  | 2:13.44 | 30.40s  | 27.43s |
| 2 | FLEUR BELLA          | 4   | 11.7m | 11.2m (1) | 7.2m (2)  | 2:13.63 | 30.13s  | 27.30s |
| 6 | JUSTADIVA            | 5   | 16.7m | 8.0m (0)  | 12.0m (0) | 2:13.99 | 30.71s  | 27.32s |
| 8 | SUNNYWITHACHANC<br>E | 6   | 20.6m | 15.6m (1) | 13.6m (2) | 2:14.27 | 30.29s  | 27.47s |
| 5 | I LIKA STYLE         | 7   | 20.9m | 12.2m (0) | 14.4m (1) | 2:14.29 | 30.58s  | 27.44s |
| 3 | МОР                  | 8   | 22.8m | 5.8m (2)  | 2.0m (2)  | 2:14.42 | 30.22s  | 28.40s |










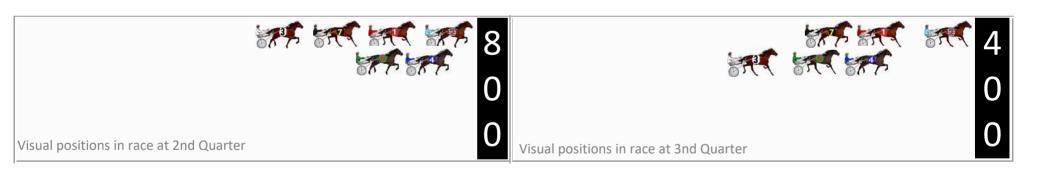
# West Wyalong Race 6 Distance 1740m

# Friday, 10 May 2024

Gross Time: 2:07.60 MileRate: 1:58.00 LeadTime: 9.10s First Qtr: 30.50s Second Qtr: 30.70s Third Qtr: 29.40s Fourth Qtr: 27.90s

| No | Horse         | Plc | Mar   | 800 Posi  | 400 Posi  | Time    | 3rd Qtr | 4th Qt |
|----|---------------|-----|-------|-----------|-----------|---------|---------|--------|
| 2  | BUBBA SCRUB   | 1   | 0.0m  | 0.0m (0)  | 0.0m (0)  | 2:07.60 | 29.40s  | 27.90s |
| 1  | SPORTY MARY   | 2   | 8.6m  | 4.6m (0)  | 5.4m (0)  | 2:08.23 | 29.46s  | 28.12s |
| 7  | THE IRON LADY | 3   | 10.5m | 9.0m (0)  | 9.6m (0)  | 2:08.37 | 29.44s  | 27.96s |
| 6  | JOETOMO       | 4   | 12.5m | 5.6m (1)  | 10.6m (1) | 2:08.52 | 29.76s  | 28.03s |
| 4  | ESTHER RISING | 5   | 14.2m | 1.6m (1)  | 6.4m (1)  | 2:08.64 | 29.76s  | 28.44s |
| 3  | A DUSTY DANCE | 6   | 15.2m | 13.6m (0) | 15.8m (1) | 2:08.72 | 29.56s  | 27.86s |









Gross Time: 2:08.20 MileRate: 1:58.60 LeadTime: 9.40s First Qtr: 29.50s Second Qtr: 30.80s Third Qtr: 29.90s Fourth Qtr: 28.60s

|   | Horse           | Plc |       | 800 Posi  | 400 Posi  |         | 3rd Qtr |        |
|---|-----------------|-----|-------|-----------|-----------|---------|---------|--------|
| 7 | MORE GOODA      | 1   | 0.0m  | 5.6m (2)  | 6.8m (2)  | 2:08.20 | 29.98s  | 28.12s |
| 5 | HELLO I TEA     | 2   | 5.0m  | 0.0m (0)  | 0.0m (0)  | 2:08.58 | 29.91s  | 28.96s |
| 3 | SMOKIN POCKET   | 3   | 13.8m | 1.0m (2)  | 2.0m (2)  | 2:09.24 | 29.99s  | 29.44s |
| 4 | SONGBIRD        | 4   | 17.6m | 12.4m (2) | 11.0m (2) | 2:09.52 | 29.81s  | 29.07s |
| 1 | AROMET GIRL     | 5   | 19.3m | 4.6m (0)  | 5.4m (0)  | 2:09.65 | 29.98s  | 29.59s |
| 6 | SPORTY MICKILLA | 6   | 20.6m | 0.0m (1)  | 3.0m (1)  | 2:09.75 | 30.15s  | 29.85s |
| 2 | THE MOUNTAIN    | 7   | 25.2m | 5.8m (1)  | 8.2m (1)  | 2:10.09 | 30.10s  | 29.81s |
| 8 | MI MATE RON     | 8   | 35.8m | 9.2m (0)  | 13.4m (0) | 2:10.89 | 30.24s  | 30.19s |
| 9 | LENNOX BROMAC   | 9   | 40.7m | 12.8m (1) | 17.8m (1) | 2:11.26 | 30.30s  | 30.23s |

