### Bathurst Race 1 Distance 1730m


# Wednesday, 15 May 2024

Gross Time: 2:08.20 MileRate: 1:59.30 LeadTime: 8.10s First Qtr: 30.60s Second Qtr: 32.20s Third Qtr: 29.90s Fourth Qtr: 27.40s

DATA TABLE: 800 / 400 Posi's are position from leader and (how wide the horse was at that position)

No	Horse	Plc	Mar	800 Posi	400 Posi	Time	3rd Qtr	4th Qt
9	MAJOR ENVY	1	0.0m	11.6m (1)	4.8m (2)	2:08.20	29.40s	27.07s
10	PLATINUM JEWEL	2	2.0m	3.6m (1)	1.2m (1)	2:08.34	29.73s	27.45s
4	SHEZ A WARRIOR	3	8.7m	0.0m (0)	0.0m (0)	2:08.83	29.93s	27.99s
5	OLIVEIRA	4	10.4m	12.2m (0)	10.4m (1)	2:08.95	29.77s	27.40s
3	STUDLEIGH STARLITE	5	12.0m	4.0m (0)	4.0m (0)	2:09.07	29.92s	27.94s
8	ROCKINDOWNUNDE R	6	19.0m	20.0m (1)	15.8m (2)	2:09.57	29.61s	27.62s
6	HALL CASH	7	19.3m	16.0m (0)	14.4m (1)	2:09.59	29.80s	27.73s
1	ROSE OF JULIANA	8	23.4m	8.0m (0)	8.2m (0)	2:09.89	29.96s	28.44s
7	ALWAYSATTHEBEAC H	9	24.6m	15.6m (1)	10.8m (2)	2:09.97	29.60s	28.34s
2	LOOKOUT	10	58.7m	7.6m (1)	6.4m (1)	2:12.43	29.98s	30.96s

# 








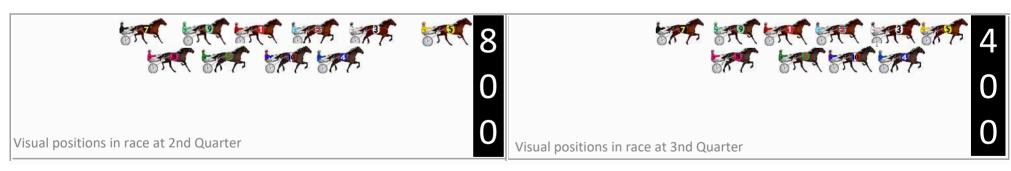
Gross Time: 2:04.20 MileRate: 1:55.60 LeadTime: 8.00s First Qtr: 30.10s Second Qtr: 29.80s Third Qtr: 27.80s Fourth Qtr: 28.50s

DATA TABLE: 800 / 400 Posi's are position from leader and (how wide the horse was at that position)

No	Horse	Plc	Mar	800 Posi	400 Posi	Time	3rd Qtr	4th Qt
5	SPEED DIAL	1	0.0m	0.0m (0)	0.0m (0)	2:04.20	27.80s	28.50s
3	OURSWEETPOG	2	1.8m	5.8m (0)	4.0m (0)	2:04.33	27.68s	28.34s
2	BOHEMIAN BRAWLER	3	2.6m	10.4m (0)	8.4m (0)	2:04.39	27.67s	28.09s
1	THE VIXEN	4	3.1m	15.0m (0)	12.6m (0)	2:04.43	27.64s	27.83s
6	JUNGLE BABY	5	4.7m	17.6m (1)	11.4m (1)	2:04.55	27.37s	28.03s
10	TWENTYEIGHTBLACK	6	6.3m	12.6m (1)	7.4m (1)	2:04.67	27.44s	28.42s
7	PACING HOPE	7	8.6m	24.2m (0)	21.2m (0)	2:04.84	27.60s	27.61s
9	NOR WESTA	8	9.3m	19.2m (0)	16.6m (0)	2:04.90	27.62s	27.98s
4	SATELLITE SIMBA	9	11.9m	8.4m (1)	3.4m (1)	2:05.09	27.44s	29.10s
8	WESTERN BILL	10	17.5m	22.0m (1)	16.8m (1)	2:05.51	27.44s	28.55s

### Finish Position and metres gained









### Bathurst Race 3 Distance 1730m

# Wednesday, 15 May 2024


Gross Time: 2:04.40 MileRate: 1:55.70 LeadTime: 8.30s First Qtr: 30.00s Second Qtr: 30.40s Third Qtr: 28.50s Fourth Qtr: 27.20s

DATA TABLE: 800 / 400 Posi's are position from leader and (how wide the horse was at that position)

No	Horse	Plc	Mar	800 Posi	400 Posi	Time	3rd Qtr	4th Qt
2	ON DEADLINE	1	0.0m	0.0m (0)	0.0m (0)	2:04.40	28.50s	27.20s
3	THERESA LOVE	2	1.3m	8.8m (0)	9.0m (0)	2:04.49	28.50s	26.68s
1	PAS DE CHEVAL	3	2.1m	4.2m (0)	4.4m (0)	2:04.55	28.51s	27.04s
4	MIGHTY JOE	4	6.5m	13.2m (0)	13.6m (0)	2:04.87	28.52s	26.72s
8	CASSIUS DECK	5	7.7m	26.2m (0)	21.2m (1)	2:04.95	28.13s	26.29s
6	UNCLE MIKI	6	13.7m	22.0m (0)	17.0m (1)	2:05.38	28.15s	26.98s
5	HEZ ON THE BUZZER	7	15.7m	17.6m (0)	18.2m (0)	2:05.52	28.54s	27.03s

### Finish Position and metres gained









### Bathurst Race 4 Distance 2260m

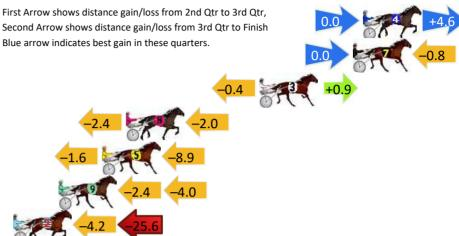
# Wednesday, 15 May 2024

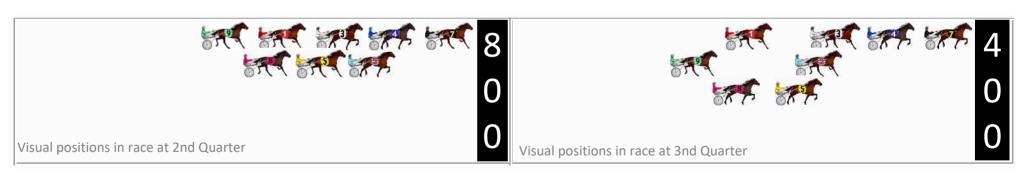
Gross Time: 2:45.10 MileRate: 1:57.60 LeadTime: 48.00s First Qtr: 29.80s Second Qtr: 29.60s Third Qtr: 28.70s Fourth Qtr: 29.00s

DATA TABLE: 800 / 400 Posi's are position from leader and (how wide the horse was at that position)

	Horse	Plc			400 Posi		3rd Qtr	
4	TAKE OUT	1	0.0m	4.6m (0)	4.6m (0)	2:45.10	28.70s	28.67s
7	BUDDY BRILLIANCE	2	0.8m	0.0m (0)	0.0m (0)	2:45.16	28.70s	29.06s
3	MCLEAN	3	8.3m	8.8m (0)	9.2m (0)	2:45.73	28.73s	28.94s
8	TAMANISHA TERROR	4	19.0m	14.6m (1)	17.0m (2)	2:46.55	28.87s	29.14s
5	YES YOU MAY	5	20.9m	10.4m (1)	12.0m (2)	2:46.69	28.81s	29.64s
9	DON ARTHUR	6	24.4m	18.0m (0)	20.4m (1)	2:46.96	28.87s	29.29s
2	WARRADERRY	7	36.0m	6.2m (1)	10.4m (1)	2:47.84	28.99s	30.85s
1	NIKALONG MINT	8	51.0m	13.4m (0)	16.0m (0)	2:48.98	28.87s	31.52s

# Finish Position and metres gained





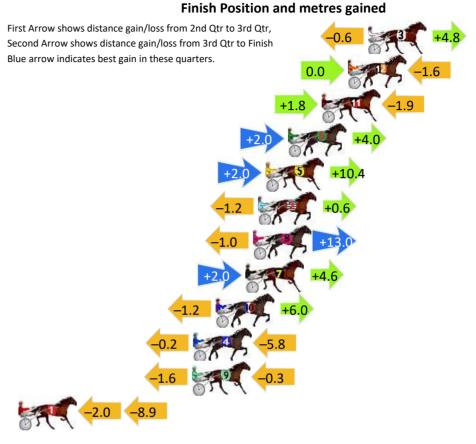





Gross Time: 2:47.30 MileRate: 1:59.20 LeadTime: 47.60s First Qtr: 31.90s Second Qtr: 30.70s Third Qtr: 28.20s Fourth Qtr: 28.90s

DATA TABLE: 800 / 400 Posi's are position from leader and (how wide the horse was at that position)

	Horse	Plc			400 Posi		3rd Qtr	
3	HUNTER SHANNON	1	0.0m	4.2m (0)	4.8m (0)	2:47.30	28.25s	28.56s
12	HEAVENLY SIGN	2	1.6m	0.0m (0)	0.0m (0)	2:47.42	28.20s	29.01s
11	TERRYRAMA	3	3.7m	3.6m (1)	1.8m (1)	2:47.58	28.07s	29.04s
6	DEEPWATER CAM	4	6.4m	12.4m (1)	10.4m (2)	2:47.79	28.06s	28.61s
5	JAYJAYBENNY	5	8.2m	20.6m (1)	18.6m (1)	2:47.92	28.07s	28.15s
2	EAGLE COMMANDER	6	8.8m	8.2m (0)	9.4m (0)	2:47.97	28.29s	28.86s
8	VAMOS	7	9.2m	21.2m (0)	22.2m (0)	2:48.00	28.28s	27.97s
7	MOS LONDON	8	9.8m	16.4m (1)	14.4m (3)	2:48.04	28.06s	28.57s
10	SABELLA SHANNON	9	12.2m	17.0m (0)	18.2m (0)	2:48.23	28.29s	28.47s
4	KINGSTON SHANNON	10	14.0m	8.0m (1)	8.2m (1)	2:48.36	28.21s	29.32s
9	BETTING JEWEL	11	14.1m	12.2m (0)	13.8m (0)	2:48.37	28.31s	28.92s
1	FASHION ICON	12	50.9m	40.0m (0)	42.0m (0)	2:51.16	28.33s	29.54s









RISE Digital, Harness Racing Australia nor the provider accepts any responsibility for the completeness or accuracy of any of the information contained herein, and makes no representations about its suitability for any particular purpose. Users should make their own judgements about those matters and/or seek independent advice. You assume all risks associated with use of data provided on this page

### Bathurst Race 6 Distance 1730m


# Wednesday, 15 May 2024

Gross Time: 2:07.40 MileRate: 1:58.50 LeadTime: 8.30s First Qtr: 30.30s Second Qtr: 31.10s Third Qtr: 29.30s Fourth Qtr: 28.40s

DATA TABLE: 800 / 400 Posi's are position from leader and (how wide the horse was at that position)

	Horse	Plc	Mar	800 Posi	400 Posi	Time	3rd Qtr	4th Qt
1	DELIGHTFUL STAR	1	0.0m	0.0m (0)	0.0m (0)	2:07.40	29.30s	28.40s
2	PUPPETEER	2	5.3m	11.2m (1)	8.2m (2)	2:07.80	29.08s	28.20s
8	CARBAGANOOSH	3	7.5m	16.4m (0)	18.0m (1)	2:07.96	29.40s	27.66s
5	LIMBO LENNY	4	11.1m	15.4m (1)	11.8m (1)	2:08.23	29.04s	28.35s
3	ALWAYSBMINNIE	5	11.7m	7.0m (1)	3.8m (2)	2:08.27	29.08s	28.96s
4	QUESTRO QUEEN	6	13.2m	12.2m (0)	14.0m (0)	2:08.38	29.43s	28.34s
6	BLING THE LUCK	7	16.2m	2.6m (1)	1.6m (1)	2:08.61	29.24s	29.43s
9	TULHURST WRITER	8	16.4m	4.2m (0)	5.2m (0)	2:08.62	29.38s	29.19s
10	THE HANDSOME ONE	9	16.7m	8.2m (0)	9.6m (0)	2:08.65	29.41s	28.90s









### Bathurst Race 7 Distance 1730m

# Wednesday, 15 May 2024

Gross Time: 2:05.90 MileRate: 1:57.10 LeadTime: 8.20s First Qtr: 30.10s Second Qtr: 31.70s Third Qtr: 29.00s Fourth Qtr: 26.90s

DATA TABLE: 800 / 400 Posi's are position from leader and (how wide the horse was at that position)

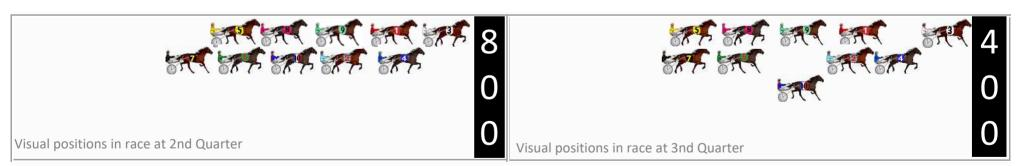
No	Horse	Plc	Mar	800 Posi	400 Posi	Time	3rd Qtr	4th Qt
3	CHEEKY KISS	1	0.0m	0.0m (0)	0.0m (0)	2:05.90	29.00s	26.90s
6	FIFTY THREE STARS	2	27.9m	16.4m (1)	16.4m (1)	2:07.88	29.03s	27.67s
10	HAZZA IS WATCHING	3	28.0m	12.2m (1)	11.6m (2)	2:07.88	29.00s	28.00s
2	ROSIE ROMANCE	4	30.6m	8.2m (1)	7.6m (1)	2:08.07	29.02s	28.44s
8	JOHNNYS BLUE	5	32.0m	13.0m (0)	16.0m (0)	2:08.17	29.25s	27.97s
5	UNCLE CRAIGO	6	32.7m	17.0m (0)	20.2m (0)	2:08.22	29.25s	27.74s
1	TREACHEROUS JEWEL	7	34.9m	4.2m (0)	6.6m (0)	2:08.37	29.24s	28.79s
9	IM ANN MAREE	8	36.0m	8.6m (0)	11.4m (0)	2:08.45	29.26s	28.55s
7	CHILLAX	9	47.2m	20.6m (1)	20.8m (1)	2:09.25	29.08s	28.67s
4	MACS A DUDE	10	48.4m	3.6m (1)	3.8m (1)	2:09.33	29.13s	29.88s

### Finish Position and metres gained

First Arrow shows distance gain/loss from 2nd Qtr to 3rd Qtr, Second Arrow shows distance gain/loss from 3rd Qtr to Finish



Second Arrow shows distance gain, 1033 from Sic
Blue arrow in tates best gain to these quarters.  0.0  11.5
+0.6 -16.4
+0.6 -23.0
-3.0 -16.0
-2.4 -28.3
2.4 28.5
-0.2 -26.4
-0.2 -44.6







### Bathurst Race 8 Distance 1730m

# Wednesday, 15 May 2024

Gross Time: 2:06.70 MileRate: 1:57.90 LeadTime: 8.20s First Qtr: 27.90s Second Qtr: 30.30s Third Qtr: 29.70s Fourth Qtr: 30.60s

DATA TABLE: 800 / 400 Posi's are position from leader and (how wide the horse was at that position)

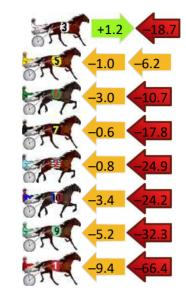
No	Horse	Plc	Mar	800 Posi	400 Posi	Time	3rd Qtr	4th Qt
4	LEXYS ON SONG	1	0.0m	4.4m (1)	1.8m (1)	2:06.70	29.51s	30.46s
8	ONE MORE ALTA	2	7.0m	0.0m (0)	0.0m (0)	2:07.26	29.69s	31.13s
3	JOSEY MINT	3	27.3m	9.8m (1)	8.6m (1)	2:08.89	29.59s	32.02s
5	BADLANDS GENGHIS	4	29.6m	22.4m (1)	23.4m (2)	2:09.07	29.77s	31.07s
6	MONSTER MINT	5	34.7m	21.0m (0)	24.0m (0)	2:09.48	29.91s	31.41s
7	IRK MCGLURK	6	37.0m	18.6m (1)	19.2m (3)	2:09.66	29.73s	31.95s
2	FLOYDY BOY	7	40.3m	14.6m (1)	15.4m (2)	2:09.93	29.73s	32.49s
10	CAPTAIN LLANFAIR	8	44.0m	16.4m (0)	19.8m (0)	2:10.22	29.93s	32.44s
9	JILLIBY TSUNAMI	9	47.9m	10.4m (0)	15.6m (1)	2:10.54	30.05s	33.06s
1	FOGWATCH	10	81.6m	5.8m (0)	15.2m (0)	2:13.23	30.33s	35.65s


### Finish Position and metres gained

First Arrow shows distance gain/loss from 2nd Qtr to 3rd Qtr, Second Arrow shows distance gain/loss from 3rd Qtr to Finish

Blue arrow indicates best gain in these quarters.











### Bathurst Race 9 Distance 1730m

# Wednesday, 15 May 2024

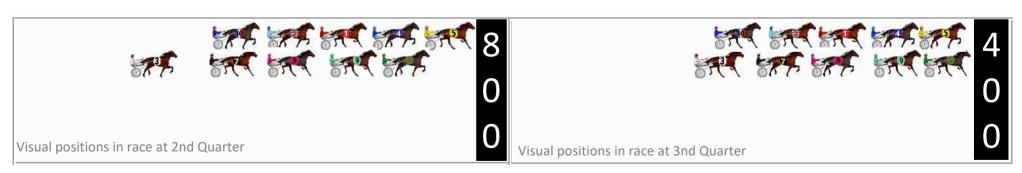
Gross Time: 2:07.20 MileRate: 1:58.30 LeadTime: 8.00s First Qtr: 29.80s Second Qtr: 31.00s Third Qtr: 28.80s Fourth Qtr: 29.60s

DATA TABLE: 800 / 400 Posi's are position from leader and (how wide the horse was at that position)

No	Horse	Plc	Mar	800 Posi	400 Posi	Time	3rd Qtr	4th Qt
9	GISSELLE	1	0.0m	7.6m (1)	4.0m (1)	2:07.20	28.54s	29.31s
2	DOLLY ROCKET	2	11.2m	12.6m (0)	12.4m (0)	2:08.07	28.79s	29.51s
4	AUNTY JAMIE	3	11.2m	4.2m (0)	4.2m (0)	2:08.07	28.79s	30.12s
8	TULHURST JANET	4	12.4m	12.6m (1)	9.0m (1)	2:08.16	28.54s	29.85s
5	SUSIEQ SHANNON	5	14.8m	0.0m (0)	0.4m (0)	2:08.35	28.81s	30.66s
1	FAYS WATCHING	6	16.6m	8.4m (0)	8.4m (0)	2:08.49	28.79s	30.20s
7	BARBARADAWNSHA NNON	7	17.0m	17.2m (1)	13.4m (1)	2:08.52	28.52s	29.86s
6	CELEBRITY CRUISE	8	18.7m	3.4m (1)	0.0m (1)	2:08.65	28.53s	30.98s
10	PRINCESS LAYLA	9	19.0m	17.0m (0)	16.8m (0)	2:08.67	28.78s	29.76s
3	JETS REASON	10	28.6m	23.6m (1)	18.4m (1)	2:09.42	28.41s	30.35s

# First Arrow shows distance gain/loss from 2nd Qtr to 3rd Qtr, Second Arrow shows distance gain/loss from 3rd Qtr to Finish Blue arrow indicates best gain in these quarters. +0.2 +1.2 0.0 +3.6 -3.4 -0.4 -3.6 +3.8 -3.6

Finish Position and metres gained







RISE Digital, Harness Racing Australia nor the provider accepts any responsibility for the completeness or accuracy of any of the information contained herein, and makes no representations about its suitability for any particular purpose. Users should make their own judgements about those matters and/or seek independent advice. You assume all risks associated with use of data provided on this page