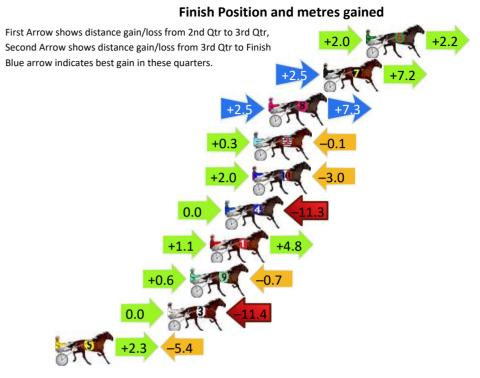

Gross Time: 1:55.90 MileRate: 1:55.90 LeadTime: 0.00s First Qtr: 28.30s Second Qtr: 29.90s Third Qtr: 28.80s Fourth Qtr: 28.90s

No	Horse	Plc	Mar	800 Posi	400 Posi	Time	3rd Qtr	4th Qt
6	SPUNKYS GOTSECRETS	1	0.0m	4.2m (1)	2.2m (1)	1:55.90	28.66s	28.74s
7	SHEZA REBEL	2	3.4m	13.1m (1)	10.6m (1)	1:56.16	28.62s	28.40s
8	JOEYS ON A ROLL	3	7.8m	17.6m (1)	15.1m (1)	1:56.49	28.62s	28.41s
2	MADAMS PEARL	4	9.0m	9.2m (0)	8.9m (0)	1:56.58	28.78s	28.94s
10	MONDELLO BEACH	5	9.1m	8.1m (1)	6.1m (1)	1:56.59	28.66s	29.15s
4	MAKO MONDO	6	11.3m	0.0m (0)	0.0m (0)	1:56.76	28.80s	29.76s
1	ZOLTON	7	12.5m	18.4m (0)	17.3m (0)	1:56.85	28.72s	28.61s
9	BIG BOZZ	8	14.1m	14.0m (0)	13.4m (0)	1:56.97	28.76s	29.01s
3	LUVABEERWITHJOH NNY	9	15.9m	4.5m (0)	4.5m (0)	1:57.11	28.80s	29.79s
5	LACHIES GAMBLE	10	24.9m	21.8m (1)	19.5m (1)	1:57.79	28.64s	29.39s







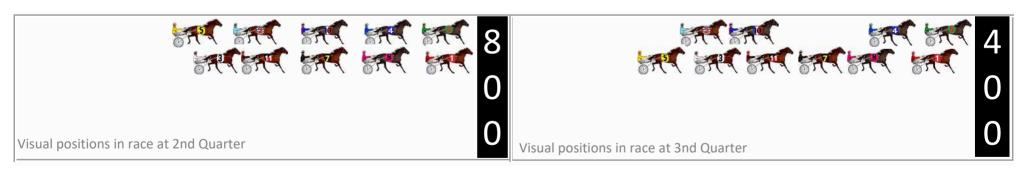


Gross Time: 1:53.80 MileRate: 1:53.80 LeadTime: 0.00s First Qtr: 27.80s Second Qtr: 28.60s Third Qtr: 28.20s Fourth Qtr: 29.20s

DATA TABLE: 800 / 400 Posi's are position from leader and (how wide the horse was at that position)

No	Horse	Plc	Mar	800 Posi	400 Posi	Time	3rd Qtr	4th Qt
4	OUR PRINCESS KENNEDY	1	0.0m	4.9m (0)	4.5m (0)	1:53.80	28.18s	28.88s
6	ULTRA BLISS	2	1.5m	0.3m (0)	0.0m (0)	1:53.91	28.18s	29.31s
11	NIGHT TO REMEMBER	3	6.6m	14.8m (1)	14.3m (1)	1:54.31	28.18s	28.69s
3	KARAOKE KING	4	11.5m	18.6m (1)	18.5m (1)	1:54.68	28.22s	28.76s
7	BEANCOUNTER	5	13.0m	10.0m (1)	10.1m (1)	1:54.80	28.22s	29.48s
8	ABSTRACT ART	6	17.6m	5.1m (1)	6.2m (1)	1:55.15	28.28s	30.11s
5	ALWAYS ON THE RUN	7	22.4m	20.3m (0)	23.0m (1)	1:55.52	28.42s	29.28s
2	ROCKNROLL TONY	8	23.5m	15.4m (0)	19.6m (0)	1:55.60	28.52s	29.60s
1	LACHIES IDEAL	9	27.5m	0.0m (1)	1.1m (1)	1:55.91	28.28s	31.23s
10	TYGAR	10	53.5m	10.0m (0)	15.7m (0)	1:57.90	28.62s	32.18s

Finish Position and metres gained First Arrow shows distance gain/loss from 2nd Qtr to 3rd Qtr, Second Arrow shows distance gain/loss from 3rd Qtr to Finish Blue arrow indicates best gain in these quarters. +0.4 +4.5 +0.3 +7.0 -1.5 +0.1 -2.9 -1.1 -26.4 -5.7 -37.8







Gross Time: 1:55.60 MileRate: 1:55.60 LeadTime: 0.00s First Qtr: 28.30s Second Qtr: 30.50s Third Qtr: 29.00s Fourth Qtr: 27.80s

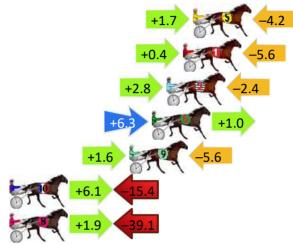
DATA TABLE: 800 / 400 Posi's are position from leader and (how wide the horse was at that position)

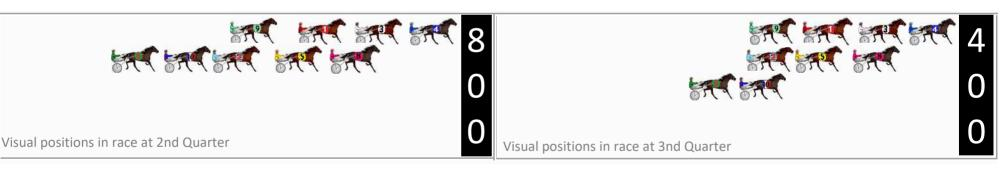
	Horse	Plc			400 Posi		3rd Qtr	
3	LUVARESCHS	1	0.0m	4.4m (0)	4.0m (0)	1:55.60	28.96s	27.52s
4	CORAL STRIDE	2	1.1m	0.0m (0)	0.0m (0)	1:55.68	29.00s	27.88s
5	MAMMALS RIDDLE	3	13.3m	10.8m (1)	9.1m (1)	1:56.57	28.86s	28.13s
1	SEVENTY FOUR GEE	4	14.1m	8.9m (0)	8.5m (0)	1:56.63	28.96s	28.23s
2	PAYTONS ROCK	5	15.4m	15.8m (1)	13.0m (1)	1:56.73	28.78s	28.01s
6	INDASKY	6	16.6m	23.9m (1)	17.6m (2)	1:56.81	28.52s	27.77s
9	STARZZZ REIGN	7	18.4m	14.4m (0)	12.8m (0)	1:56.95	28.86s	28.25s
10	OZZIE SUNSHINE	8	29.0m	19.7m (1)	13.6m (2)	1:57.72	28.54s	28.96s
8	LOCHINVAR LORENZO	9	43.6m	6.4m (1)	4.5m (1)	1:58.79	28.86s	30.67s

Finish Position and metres gained

First Arrow shows distance gain/loss from 2nd Qtr to 3rd Qtr, Second Arrow shows distance gain/loss from 3rd Qtr to Finish Blue arrow indicates best gain in these quarters.







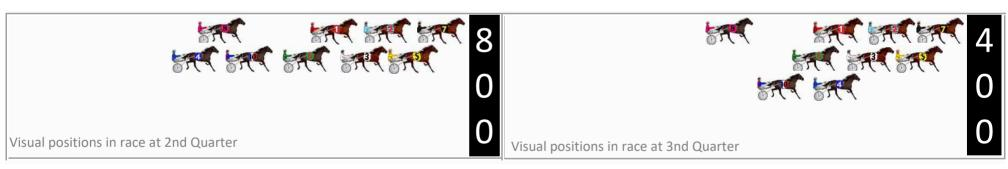




Gross Time: 2:29.60 MileRate: 1:58.60 LeadTime: 29.70s First Qtr: 30.90s Second Qtr: 31.00s Third Qtr: 29.80s Fourth Qtr: 28.20s

No	Horse	Plc	Mar	800 Posi	400 Posi	Time	3rd Qtr	4th Qt
7	CRAFTMANS CHARLIE	1	0.0m	0.0m (0)	0.0m (0)	2:29.60	29.80s	28.20s
10	ROCLEA IMAGE	2	1.6m	15.4m (1)	12.8m (2)	2:29.72	29.58s	27.40s
6	SPIRIT KING	3	4.4m	10.8m (1)	10.0m (1)	2:29.93	29.72s	27.81s
2	IM BILLS LAST	4	5.8m	4.3m (0)	3.9m (0)	2:30.03	29.76s	28.35s
8	POLKA DELIGHT	5	6.3m	17.6m (0)	16.9m (0)	2:30.07	29.72s	27.45s
4	SIR SIMON	6	8.3m	19.7m (1)	8.3m (2)	2:30.22	28.94s	28.22s
5	MAJOR REASON	7	11.8m	2.4m (1)	1.7m (1)	2:30.47	29.74s	28.95s
3	NEXT TO ME	8	12.8m	6.2m (1)	5.6m (1)	2:30.55	29.74s	28.75s
1	GO AWAY AGAIN	9	18.0m	8.6m (0)	8.3m (0)	2:30.93	29.76s	28.93s

Finish Position and metres gained
First Arrow shows distance gain/loss from 2nd Qtr to 3rd Qtr, Second Arrow shows distance gain/loss from 3rd Qtr to Finish
Blue arrow indicates best gain in these quarters. +2.6
+0.8 +5.6
+0.4
+0.7 +10.6
+11,4 0.0
+0.7
+0.6 -7.2
01/4








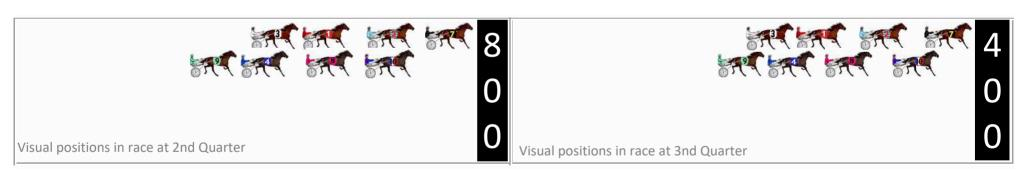
Newcastle Race 5 Distance 1609m

Friday, 12 April 2024

Gross Time: 1:52.10 MileRate: 1:52.10 LeadTime: 0.00s First Qtr: 26.70s Second Qtr: 29.10s Third Qtr: 27.70s Fourth Qtr: 28.60s

No	Horse	Plc	Mar	800 Posi	400 Posi	Time	3rd Qtr	4th Qt
10	ZEUSS BROMAC	1	0.0m	4.9m (1)	2.6m (1)	1:52.10	27.54s	28.42s
9	MASTER CATCH	2	2.9m	18.9m (1)	16.6m (1)	1:52.32	27.56s	27.66s
7	DADNDAVE	3	3.7m	0.0m (0)	0.0m (0)	1:52.38	27.70s	28.88s
8	PORT AU PRINCE	4	6.4m	9.6m (1)	8.0m (1)	1:52.58	27.60s	28.52s
1	METALLICA MAN	5	7.5m	9.9m (0)	10.3m (0)	1:52.66	27.74s	28.44s
2	MONTALBANO	6	7.9m	4.7m (0)	5.2m (0)	1:52.69	27.74s	28.83s
3	ROYAL GAMBLE	7	14.7m	14.0m (0)	14.3m (0)	1:53.20	27.74s	28.70s
4	SAINT CRUSADER	8	15.4m	14.8m (1)	12.6m (1)	1:53.26	27.56s	28.88s









Gross Time: 2:29.70 MileRate: 1:58.60 LeadTime: 30.70s First Qtr: 31.20s Second Qtr: 29.40s Third Qtr: 28.90s Fourth Qtr: 29.50s

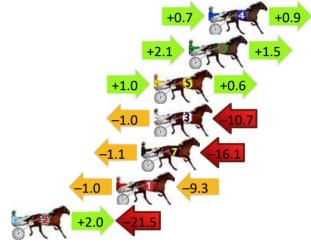
DATA TABLE: 800 / 400 Posi's are position from leader and (how wide the horse was at that position)

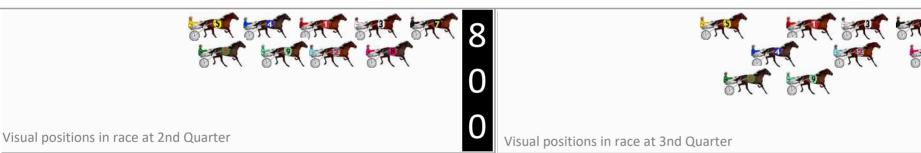
	Horse	Plc	Mar	800 Posi	400 Posi	Time	3rd Qtr	4th Qt
9	IMA QUEEN BEE	1	0.0m	12.0m (1)	9.9m (2)	2:29.70	28.76s	28.78s
8	PARADISE POINT	2	1.6m	3.6m (1)	0.0m (1)	2:29.82	28.64s	29.62s
4	TEAK	3	11.8m	13.4m (0)	12.7m (1)	2:30.61	28.86s	29.49s
6	SILVER LADY	4	13.4m	17.0m (1)	14.9m (2)	2:30.74	28.76s	29.46s
5	PENURIOUS	5	16.2m	17.8m (0)	16.8m (0)	2:30.95	28.84s	29.53s
3	AVAIDEN	6	16.2m	4.5m (0)	5.5m (0)	2:30.95	28.98s	30.35s
7	DAGGY LAMB	7	17.2m	0.0m (0)	1.1m (0)	2:31.03	28.98s	30.75s
1	SWEET CREATION	8	19.2m	8.9m (0)	9.9m (0)	2:31.18	28.98s	30.26s
2	WHITE STAR MOLLY	9	27.6m	8.1m (1)	6.1m (1)	2:31.83	28.76s	31.19s

Finish Position and metres gained

First Arrow shows distance gain/loss from 2nd Qtr to 3rd Qtr, Second Arrow shows distance gain/loss from 3rd Qtr to Finish Blue arrow indicates best gain in these quarters.





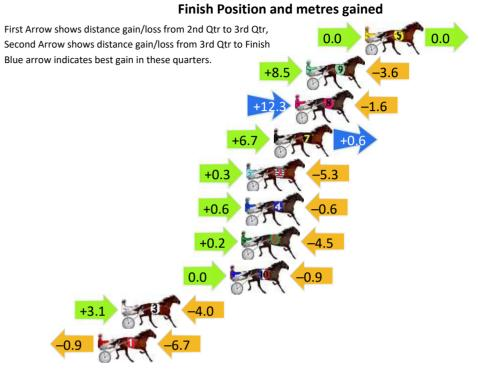


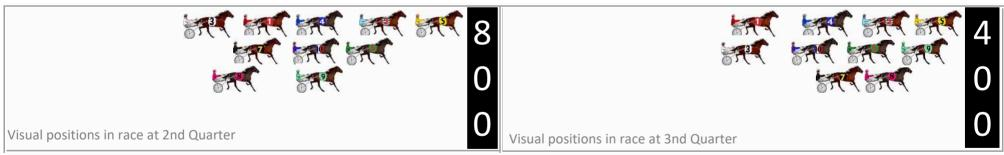




Gross Time: 1:56.60 MileRate: 1:56.60 LeadTime: 0.00s First Qtr: 28.10s Second Qtr: 31.40s Third Qtr: 28.60s Fourth Qtr: 28.50s

No	Horse	Plc	Mar	800 Posi	400 Posi	Time	3rd Qtr	4th Qt
5	JEFFCOATE	1	0.0m	0.0m (0)	0.0m (0)	1:56.60	28.60s	28.50s
9	EYE CAN TRY	2	4.7m	9.6m (2)	1.1m (1)	1:56.95	28.00s	28.77s
8	JACQUELINE ROSE	3	5.6m	16.3m (2)	4.0m (2)	1:57.02	27.72s	28.64s
7	IDEAL MONDO	4	7.3m	14.6m (1)	7.9m (2)	1:57.15	28.12s	28.49s
2	DOUBLE LINES	5	9.5m	4.5m (0)	4.2m (0)	1:57.31	28.58s	28.91s
4	HASLER	6	9.6m	9.6m (0)	9.0m (0)	1:57.32	28.56s	28.58s
6	MAGIC SHOOS	7	9.9m	5.6m (1)	5.4m (1)	1:57.34	28.58s	28.86s
10	WOTNOW SWANEE	8	10.8m	9.9m (1)	9.9m (1)	1:57.41	28.60s	28.61s
3	SULTAN FELLA	9	19.5m	18.6m (0)	15.5m (1)	1:58.06	28.38s	28.86s
1	GLENN FORD	10	21.4m	13.8m (0)	14.7m (0)	1:58.20	28.66s	29.06s









Newcastle Race 8 Distance 1609m

Friday, 12 April 2024

Gross Time: 1:57.60 MileRate: 1:57.60 LeadTime: 0.00s First Qtr: 28.80s Second Qtr: 30.30s Third Qtr: 29.10s Fourth Qtr: 29.40s

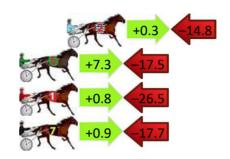
DATA TABLE: 800 / 400 Posi's are position from leader and (how wide the horse was at that position)

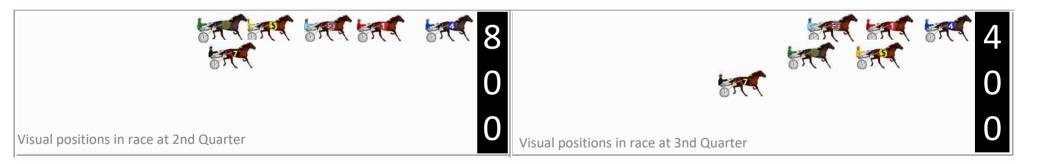
No	Horse	Plc	Mar	800 Posi	400 Posi	Time	3rd Qtr	4th Qt
5	MATT GREGORS BOY	1	0.0m	14.4m (0)	5.5m (1)	1:57.60	28.46s	29.00s
4	DANCE WITH CARMER	2	1.6m	0.0m (0)	0.0m (0)	1:57.72	29.10s	29.52s
2	POINT LOOKOUT	3	24.2m	9.7m (0)	9.4m (0)	1:59.47	29.08s	30.59s
6	TRUNKY TATTERS	4	28.5m	18.3m (0)	11.0m (1)	1:59.80	28.58s	30.80s
1	MONDOS REASON	5	31.2m	5.5m (0)	4.7m (0)	2:00.01	29.04s	31.47s
7	CAPTAIN KAOS	6	34.2m	17.4m (1)	16.5m (2)	2:00.24	29.04s	30.84s

Finish Position and metres gained

First Arrow shows distance gain/loss from 2nd Qtr to 3rd Qtr, Second Arrow shows distance gain/loss from 3rd Qtr to Finish Blue arrow indicates best gain in these quarters.









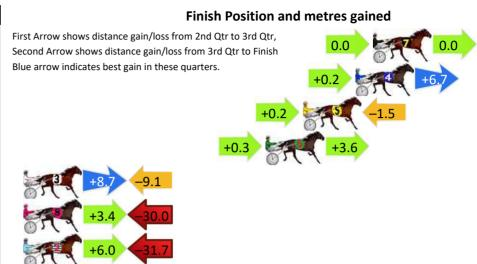


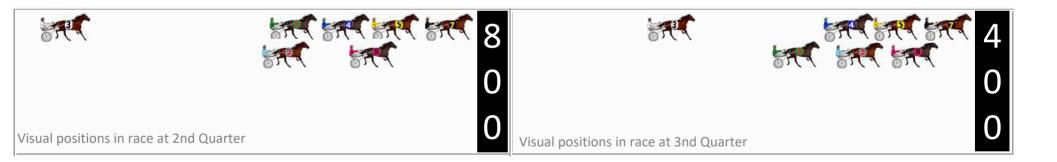
Newcastle Race 9 Distance 1609m

Friday, 12 April 2024

Gross Time: 1:58.50 MileRate: 1:58.50 LeadTime: 0.00s First Qtr: 28.10s Second Qtr: 31.00s Third Qtr: 30.20s Fourth Qtr: 29.20s

No	Horse	Plc	Mar	800 Posi	400 Posi	Time	3rd Qtr	4th Qt
7	DELIGHTFULLY SWEET	1	0.0m	0.0m (0)	0.0m (0)	1:58.50	30.20s	29.20s
4	TIGER EUPHEME	2	1.4m	8.3m (0)	8.1m (0)	1:58.61	30.18s	28.71s
5	TWO CRACKED CORN	3	5.6m	4.3m (0)	4.1m (0)	1:58.93	30.18s	29.33s
6	LOOKIN GOOD MARGIE	4	8.6m	12.5m (0)	12.2m (1)	1:59.16	30.16s	28.96s
3	FEISTY TIGER	5	31.3m	30.9m (0)	22.2m (0)	2:00.90	29.52s	29.96s
8	LITTLE WHIPPET	6	32.7m	6.1m (1)	2.7m (1)	2:01.00	29.94s	31.50s
2	DELDARCIA	7	38.8m	13.1m (1)	7.1m (1)	2:01.47	29.74s	31.65s









Gross Time: 1:58.70 MileRate: 1:58.70 LeadTime: 0.00s First Qtr: 28.20s Second Qtr: 30.60s Third Qtr: 29.50s Fourth Qtr: 30.40s

DATA TABLE: 800 / 400 Posi's are position from leader and (how wide the horse was at that position)

	Horse	Plc	Mar	800 Posi	400 Posi		3rd Qtr	
3	ROSES ARE BEST	1	0.0m	18.8m (1)	9.7m (2)	1:58.70	28.84s	29.68s
10	ROLLING WITH VAL	2	0.4m	13.4m (1)	5.9m (2)	1:58.73	28.96s	29.99s
1	PINKROMAR	3	1.6m	9.3m (0)	9.1m (0)	1:58.83	29.50s	29.85s
9	SQUADRON	4	1.8m	13.6m (0)	9.7m (1)	1:58.84	29.22s	29.82s
5	IM NO GIFT	5	4.1m	0.0m (0)	0.0m (0)	1:59.03	29.50s	30.73s
6	MYSTICAL SUNSHINE	6	5.3m	18.6m (0)	14.5m (0)	1:59.12	29.22s	29.74s
4	CRUZNFRANKIE	7	12.7m	8.5m (1)	4.3m (1)	1:59.71	29.20s	31.09s
7	SEACRAFT	8	33.8m	25.9m (1)	19.9m (1)	2:01.39	29.08s	31.61s
2	MICKEYS BRIDE	9	45.1m	4.6m (0)	5.4m (0)	2:02.29	29.56s	33.59s
8	MILADY EZZ	10	90.2m	25.6m (0)	19.4m (0)	2:05.88	29.06s	36.14s

Finish Position and metres gained

