Penrith Race 1 Distance 1720m


Monday, 15 April 2024

Gross Time: 2:06.10 MileRate: 1:58.00 LeadTime: 8.20s First Qtr: 30.30s Second Qtr: 29.20s Third Qtr: 28.90s Fourth Qtr: 29.50s

DATA TABLE: 800 / 400 Posi's are position from leader and (how wide the horse was at that position)

	Horse	Plc	Mar	800 Posi	400 Posi		3rd Qtr	
1	MISTER BRILLANTE	1	0.0m	0.0m (0)	0.0m (0)	2:06.10	28.90s	29.50s
4	ULTIMATE DESTINY	2	2.4m	7.8m (1)	7.0m (1)	2:06.29	28.85s	29.16s
8	WHISKEY ROYALE	3	2.5m	4.6m (0)	4.0m (0)	2:06.29	28.86s	29.39s
2	ART OF RHYTHM	4	9.3m	2.4m (1)	3.0m (1)	2:06.82	28.94s	29.96s
9	IM NO GIFT	5	13.7m	14.0m (1)	11.4m (1)	2:07.16	28.71s	29.67s
7	PEPPI GRATZ	6	17.3m	17.8m (0)	20.8m (0)	2:07.44	29.12s	29.24s
5	GILDA JUNE	7	26.4m	20.2m (1)	17.0m (1)	2:08.14	28.66s	30.19s
3	APACHE JANE	8	27.5m	10.0m (0)	14.4m (0)	2:08.23	29.21s	30.46s
6	LET SPARKS FLY	9	117.4m	55.0m (0)	80.0m (0)	2:15.18	30.69s	32.24s

Finish Position and metres gained First Arrow shows distance gain/loss from 2nd Qtr to 3rd Qtr, Second Arrow shows distance gain/loss from 3rd Qtr to Finish Blue arrow indicates best gain in these quarters. +0.8 +0.8 +0.6 +1.5 -0.6 +2.6 -2.3 +3.2 -9.4 -4.4 -13.1









Gross Time: 2:04.40 MileRate: 1:56.40 LeadTime: 7.40s First Qtr: 28.90s Second Qtr: 29.30s Third Qtr: 28.80s Fourth Qtr: 30.00s

No	A TABLE: 800 / 400 Posi's a Horse	Plc		800 Posi	400 Posi		3rd Qtr	
4	ROGERVALERIO LOMBO	1	0.0m	0.0m (0)	0.0m (0)	2:04.40	28.80s	30.00s
3	DANCING WITH MY EX	2	2.2m	5.2m (1)	6.6m (1)	2:04.57	28.91s	29.67s
10	HAWKE EYE	3	7.1m	16.8m (0)	23.4m (0)	2:04.96	29.31s	28.78s
8	JACKS UP	4	8.4m	9.6m (1)	11.0m (1)	2:05.06	28.91s	29.81s
1	NOTMUCHUPTOP	5	12.7m	4.2m (0)	11.4m (0)	2:05.40	29.32s	30.10s
9	TOP THE ACE	6	20.9m	13.8m (1)	16.0m (2)	2:06.04	28.95s	30.37s
2	MY TWO EVES	7	24.4m	8.6m (0)	16.6m (1)	2:06.32	29.37s	30.58s
7	DUKE	8	27.3m	13.0m (0)	22.0m (1)	2:06.55	29.45s	30.40s
6	WHEREISHE	9	27.9m	24.6m (0)	31.0m (1)	2:06.59	29.27s	29.77s
5	AQUILA CASTELLO	10	33.6m	18.2m (1)	24.6m (2)	2:07.04	29.25s	30.67s









Penrith Race 3 Distance 1720m

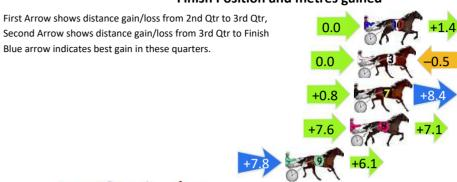
Monday, 15 April 2024

Gross Time: 2:05.60 MileRate: 1:57.50 LeadTime: 7.60s First Qtr: 29.40s Second Qtr: 28.80s Third Qtr: 29.30s Fourth Qtr: 30.50s


DATA TABLE: 800 / 400 Posi's are position from leader and (how wide the horse was at that position)

No	Horse	Plc		1 leader and (r 800 Posi	400 Posi		3rd Qtr	
10	ALL STAR MAGICIAN	1	0.0m	1.4m (1)	1.4m (1)	2:05.60	29.30s	30.39s
3	BELLRIVERGIRL	2	0.5m	0.0m (0)	0.0m (0)	2:05.64	29.30s	30.54s
7	HALLOWEEN	3	0.8m	10.0m (0)	9.2m (0)	2:05.66	29.25s	29.86s
8	HIGHWAY WRITER	4	1.1m	15.8m (1)	8.2m (2)	2:05.69	28.75s	29.96s
9	ROCKING LOU	5	6.3m	20.2m (1)	12.4m (2)	2:06.10	28.73s	30.04s
1	KNOCKOUT TYSON	6	24.5m	6.0m (0)	5.4m (0)	2:07.56	29.23s	31.95s
2	BEYONSKI	7	25.8m	12.0m (1)	13.6m (1)	2:07.66	29.40s	31.43s
4	CLASSIC GRANGE	8	32.8m	6.8m (1)	8.8m (1)	2:08.22	29.41s	32.32s
6	TARAMIN	9	48.3m	35.0m (0)	38.0m (0)	2:09.46	29.51s	31.28s

Finish Position and metres gained









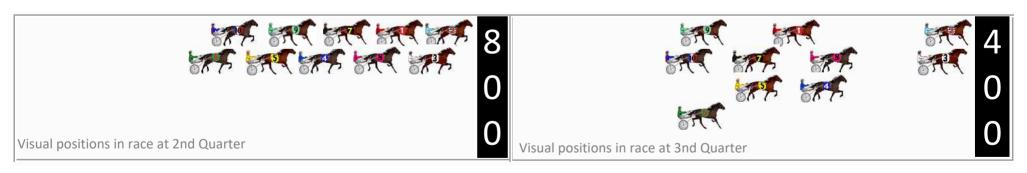


Gross Time: 2:05.10 MileRate: 1:57.10 LeadTime: 7.40s First Qtr: 29.10s Second Qtr: 30.50s Third Qtr: 28.80s Fourth Qtr: 29.30s

DATA TABLE: 800 / 400 Posi's are position from leader and (how wide the horse was at that position)

No	Horse	Plc	Mar	800 Posi	400 Posi	Time	3rd Qtr	4th Qt
4	HOT JIVING	1	0.0m	10.2m (1)	10.0m (2)	2:05.10	28.79s	28.57s
3	TELL ME THIS	2	2.6m	1.4m (1)	0.6m (1)	2:05.30	28.74s	29.45s
2	LITTLE CESSNA	3	10.5m	0.0m (0)	0.0m (0)	2:05.91	28.79s	30.06s
7	ROCKETON	4	21.3m	8.2m (0)	15.4m (1)	2:06.74	29.32s	29.73s
5	GREY CADILLAC	5	22.1m	14.4m (1)	15.2m (2)	2:06.80	28.85s	29.80s
8	WHY NOT SURF	6	26.6m	5.8m (1)	9.2m (1)	2:07.14	29.03s	30.57s
1	CONFUSE ME	7	29.0m	4.0m (0)	12.2m (0)	2:07.33	29.38s	30.52s
6	ALOT OF COST	8	30.0m	19.0m (1)	19.8m (3)	2:07.41	28.85s	30.04s
10	IDEAL HEAVEN	9	30.4m	17.2m (0)	20.8m (1)	2:07.44	29.05s	30.00s
9	TACKAS PRINCESS	10	31.6m	12.6m (0)	19.6m (0)	2:07.53	29.30s	30.17s

Finish Position and metres gained First Arrow shows distance gain/loss from 2nd Qtr to 3rd Qtr, Second Arrow shows distance gain/loss from 3rd Qtr to Finish Blue arrow indicates best gain in these quarters. -7.2 -5.9 -0.8 -6.9 -3.4 -17.4 -8.2 -16.8 -0.8 -0.8 -0.9 -7.0 -10.5



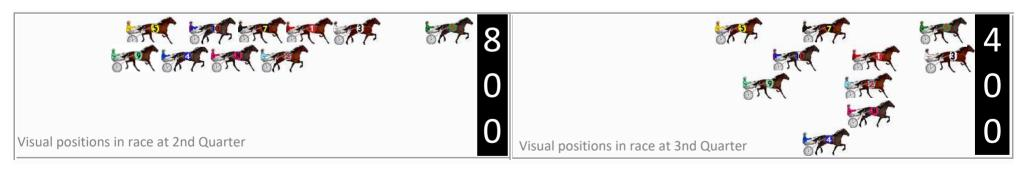




Gross Time: 2:04.20 MileRate: 1:56.20 LeadTime: 7.40s First Qtr: 27.30s Second Qtr: 29.70s Third Qtr: 30.00s Fourth Qtr: 29.80s

No	TA TABLE: 800 / 400 Posi's a Horse	Plc		800 Posi	400 Posi		3rd Qtr	
3	TEAM OF STARZZZ	1	0.0m	7.4m (0)	0.0m (1)	2:04.20	29.45s	29.80s
4	CAPITALLEE	2	6.1m	21.2m (1)	9.8m (4)	2:04.68	29.15s	29.53s
1	RUM DELIGHT	3	7.2m	11.2m (0)	5.8m (1)	2:04.76	29.60s	29.90s
7	THE MALDIVES	4	14.9m	15.0m (0)	9.8m (0)	2:05.36	29.61s	30.18s
5	CLEMENTSORRELL	5	15.6m	24.0m (0)	16.8m (0)	2:05.42	29.46s	29.71s
10	THE TIGER ARMY	6	23.6m	19.0m (0)	12.2m (1)	2:06.04	29.50s	30.64s
8	JIMMY STEEL	7	36.7m	17.2m (1)	6.2m (3)	2:07.07	29.19s	32.06s
9	JUST ROCKNROLL	8	37.7m	25.2m (1)	14.6m (2)	2:07.14	29.22s	31.51s
6	LARRIKIN LENNY	9	39.7m	0.0m (0)	0.4m (0)	2:07.30	30.04s	32.71s
2	FLYIN CIRCLES	10	63.8m	13.2m (1)	6.4m (2)	2:09.18	29.51s	34.05s

Fi	inish Position and metres gained	
First Arrow shows distance gain/loss from 2 Second Arrow shows distance gain/loss fro	<u></u>	0.0
Blue arrow indicates best gain in these qua	+11.4 +3.7 +3.7 +5.4 -1.4	
+5.2	-5.1	
+7.2	5 +1.2	
+6.8	-11.4	
+11.0 -30.5		
+10.6 -23.1		
-0.4 -39.3		
+6.8 -57.4		







Penrith Race 6 Distance 1720m

Monday, 15 April 2024

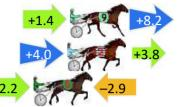
Gross Time: 2:05.10 MileRate: 1:57.10 LeadTime: 7.50s First Qtr: 28.80s Second Qtr: 30.20s Third Qtr: 28.70s Fourth Qtr: 29.90s

DATA TABLE: 800 / 400 Posi's are position from leader and (how wide the horse was at that position)

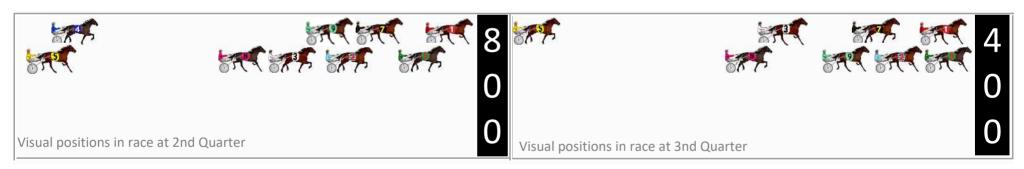
No	Horse	Plc	Mar	800 Posi	400 Posi	Time	3rd Qtr	4th Qt
9	SO AM I	1	0.0m	9.6m (0)	8.2m (1)	2:05.10	28.61s	29.29s
2	PRINCE LOUIE	2	0.2m	8.0m (1)	4.0m (1)	2:05.12	28.41s	29.62s
6	WATCH ME REACT	3	2.9m	2.2m (1)	0.0m (1)	2:05.33	28.54s	30.12s
1	KNIGHT WALKER	4	13.7m	0.0m (0)	0.4m (0)	2:06.17	28.71s	30.89s
7	CLASSIC WATCH	5	17.1m	5.6m (0)	5.8m (0)	2:06.44	28.70s	30.74s
8	DEEBO	6	19.8m	16.6m (1)	16.0m (1)	2:06.65	28.65s	30.18s
3	DASHING CHEDDAR	7	20.1m	12.6m (1)	13.4m (0)	2:06.67	28.75s	30.40s
5	PLAY SOUTHERNLAND	8	56.9m	34.0m (1)	40.0m (0)	2:09.56	29.11s	31.16s
4	DELIGHT OF RANI	9	372.8m	30.0m (0)	35.0m (0)	2:34.30	28.56s	55.01s

Finish Position and metres gained

First Arrow shows distance gain/loss from 2nd Qtr to 3rd Qtr, Second Arrow shows distance gain/loss from 3rd Qtr to Finish Blue arrow indicates best gain in these quarters.












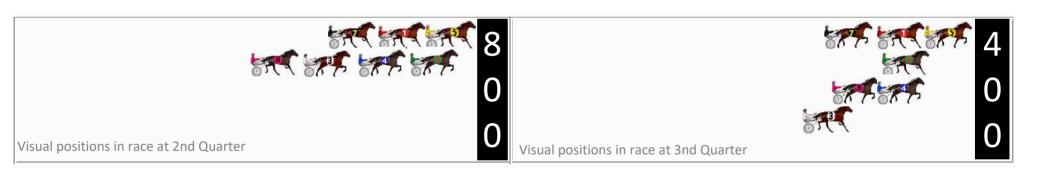
Penrith Race 7 Distance 2125m

Monday, 15 April 2024

Gross Time: 2:36.40 MileRate: 1:58.40 LeadTime: 37.50s First Qtr: 29.70s Second Qtr: 29.30s Third Qtr: 29.60s Fourth Qtr: 30.30s

No	Horse	Plc	Mar	800 Posi	400 Posi	Time	3rd Qtr	4th Qt
5	MAJOR STATEMENT	1	0.0m	0.0m (0)	0.0m (0)	2:36.40	29.60s	30.30s
1	DIDSHEDOIT	2	0.5m	3.8m (0)	3.8m (0)	2:36.44	29.60s	30.05s
8	SELSEY BILL	3	4.8m	14.0m (1)	7.4m (2)	2:36.78	29.11s	30.10s
4	CLASSIC ANGELINA	4	5.9m	5.4m (1)	3.8m (2)	2:36.87	29.48s	30.46s
7	SPORTING ROBYN	5	8.9m	7.8m (0)	8.0m (0)	2:37.11	29.61s	30.37s
6	ZEN MASTER	6	9.0m	1.2m (1)	3.4m (1)	2:37.11	29.76s	30.72s
3	MEMPHIS FURY	7	25.5m	9.8m (1)	9.8m (3)	2:38.42	29.59s	31.48s









Penrith Race 8 Distance 1720m

Monday, 15 April 2024

Gross Time: 2:05.50 MileRate: 1:57.50 LeadTime: 7.40s First Qtr: 27.50s Second Qtr: 30.70s Third Qtr: 30.50s Fourth Qtr: 29.40s

No	Horse	Plc	Mar	800 Posi	400 Posi	Time	3rd Qtr	4th Qt
1	TWILIGHT HEAVEN	1	0.0m	3.8m (0)	4.0m (0)	2:05.50	30.51s	29.11s
3	DAN FERNANDO	2	1.8m	0.0m (0)	0.0m (0)	2:05.64	30.50s	29.53s
5	SWEDISH MEATBALLS	3	7.3m	15.8m (1)	18.2m (2)	2:06.06	30.66s	28.60s
4	PRINCE OF PEACE	4	8.9m	4.0m (1)	2.6m (1)	2:06.19	30.40s	29.86s
7	POPS BOY	5	9.8m	7.6m (0)	17.4m (0)	2:06.26	31.22s	28.84s
8	BETTOR TO BE TRICKY	6	9.9m	11.8m (1)	13.2m (1)	2:06.26	30.60s	29.16s
2	IM BILLS LAST	7	13.5m	7.8m (1)	8.6m (1)	2:06.54	30.57s	29.76s
6	ACCELERE	8	33.6m	17.4m (0)	24.2m (1)	2:08.09	31.02s	30.09s

