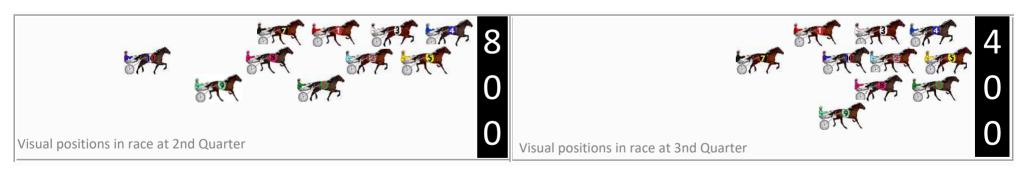
Gross Time: 2:02.70 MileRate: 1:58.90 LeadTime: 3.80s First Qtr: 28.20s Second Qtr: 31.90s Third Qtr: 29.30s Fourth Qtr: 29.50s

DATA TABLE: 800 / 400 Posi's are position from leader and (how wide the horse was at that position)

	Horse	Plc	Mar	800 Posi	400 Posi		3rd Qtr	
8	WARRAWEE FLYER	1	0.0m	14.4m (1)	5.6m (2)	2:02.70	28.67s	29.09s
6	RUBY BABY	2	0.8m	10.3m (2)	1.0m (2)	2:02.76	28.62s	29.49s
9	ALWAYSBMINNIE	3	10.1m	18.5m (2)	8.5m (3)	2:03.48	28.57s	29.66s
10	KERPAT JOY	4	13.4m	24.2m (1)	8.2m (1)	2:03.74	28.13s	29.94s
3	TRIOLI	5	13.6m	4.4m (0)	5.6m (0)	2:03.75	29.39s	30.14s
4	MENDOZA LASS	6	13.7m	0.0m (0)	1.2m (0)	2:03.76	29.39s	30.47s
2	SIX TIMES A LADY	7	16.4m	6.4m (1)	4.4m (1)	2:03.97	29.15s	30.45s
7	ROSTOVA	8	19.3m	13.5m (0)	15.1m (1)	2:04.19	29.42s	29.89s
5	TULHURST DANCER	9	20.1m	2.0m (1)	0.0m (1)	2:04.25	29.16s	31.05s
1	LILYS REASON	10	23.0m	9.1m (0)	10.5m (0)	2:04.48	29.41s	30.51s

Finish Position and metres gained First Arrow shows distance gain/loss from 2nd Qtr to 3rd Qtr, Second Arrow shows distance gain/loss from 3rd Qtr to Finish Blue arrow indicates best gain in these quarters. +10.0 +10.0 +10.0 +10.0 -1.6 +16.0 -1.2



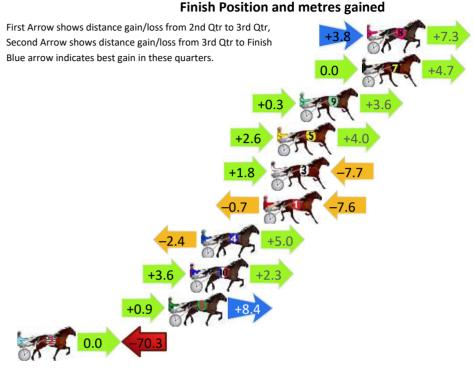


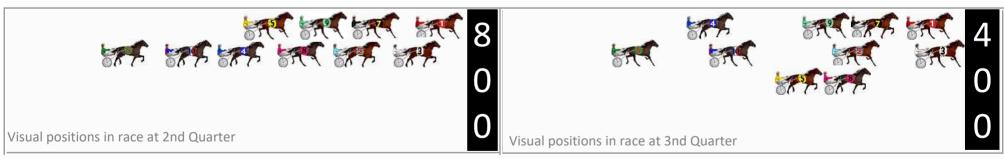


Gross Time: 2:33.40 MileRate: 2:01.00 LeadTime: 31.60s First Qtr: 32.70s Second Qtr: 30.70s Third Qtr: 28.50s Fourth Qtr: 29.90s

DATA TABLE: 800 / 400 Posi's are position from leader and (how wide the horse was at that position)

No	Horse	Plc	Mar	800 Posi	400 Posi	Time	3rd Qtr	4th Qt
8	DUN SPRUIKIN	1	0.0m	11.1m (1)	7.3m (2)	2:33.40	28.24s	29.37s
7	WESTERN BILL	2	0.4m	5.1m (0)	5.1m (0)	2:33.43	28.51s	29.56s
9	GABBYS SPORTSTAR	3	5.4m	9.3m (0)	9.0m (0)	2:33.82	28.49s	29.67s
5	POTTER	4	7.2m	13.8m (0)	11.2m (2)	2:33.96	28.33s	29.65s
3	BETTING RANGER	5	7.7m	1.8m (1)	0.0m (1)	2:34.00	28.38s	30.50s
1	UNREAL FEELING	6	8.3m	0.0m (0)	0.7m (0)	2:34.05	28.55s	30.50s
4	SPORTY MICKILLA	7	13.3m	15.9m (1)	18.3m (0)	2:34.44	28.70s	29.61s
10	BOLD COWBOY	8	14.2m	20.1m (1)	16.5m (1)	2:34.51	28.27s	29.81s
6	SERENE PRINCESS	9	15.9m	25.2m (1)	24.3m (1)	2:34.65	28.48s	29.39s
2	GOODTIME JUNIOR	10	76.9m	6.6m (1)	6.6m (1)	2:39.42	28.51s	35.44s







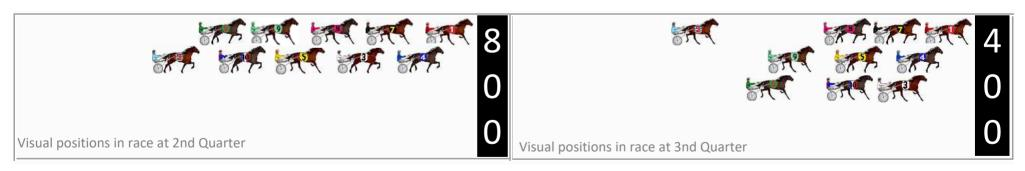


Gross Time: 2:04.00 MileRate: 2:00.20 LeadTime: 4.00s First Qtr: 29.70s Second Qtr: 30.80s Third Qtr: 28.80s Fourth Qtr: 30.70s

DATA TABLE: 800 / 400 Posi's are position from leader and (how wide the horse was at that position)

No	Horse	Plc	Mar	800 Posi	400 Posi	Time	3rd Qtr	4th Qt
3	TULHURST PEBBLES	1	0.0m	7.1m (1)	3.8m (2)	2:04.00	28.57s	30.42s
4	JESSEJAMES SHANNON	2	0.1m	2.3m (1)	2.3m (1)	2:04.01	28.81s	30.54s
8	CALA JEWEL	3	1.6m	9.2m (0)	8.1m (0)	2:04.13	28.74s	30.23s
1	BOTTLE ROCK	4	2.6m	0.0m (0)	0.0m (0)	2:04.21	28.80s	30.91s
5	ONE MORE ALTA	5	3.2m	12.1m (1)	7.2m (1)	2:04.26	28.46s	30.43s
7	JOES REDEMPTION	6	4.6m	4.8m (0)	4.1m (0)	2:04.37	28.76s	30.77s
9	REASON TO PARTY	7	4.8m	14.0m (0)	12.6m (1)	2:04.39	28.73s	30.16s
10	HEZ ON THE BUZZER	8	7.0m	16.6m (1)	7.9m (2)	2:04.56	28.19s	30.68s
2	CALA GRECA	9	12.3m	21.9m (1)	20.3m (0)	2:04.99	28.73s	30.19s
6	NOVA JO	10	13.2m	18.2m (0)	14.3m (2)	2:05.06	28.56s	30.70s

Finish Position and metres gained First Arrow shows distance gain/loss from 2nd Qtr to 3rd Qtr, Second Arrow shows distance gain/loss from 3rd Qtr to Finish Blue arrow indicates best gain in these quarters. 0.0 +2.2 +1.1 +6.5 0.0 -2.6 +4.9 5 +4.0 +0.7 -0.5 +1.4 +7.8






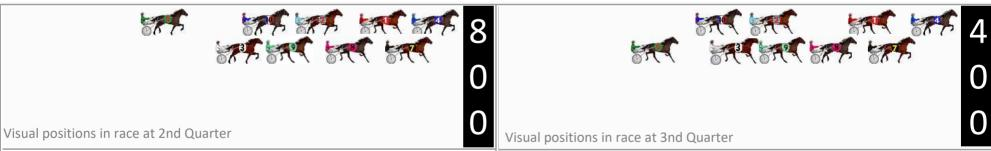


Gross Time: 2:03.90 MileRate: 2:00.10 LeadTime: 3.80s First Qtr: 29.40s Second Qtr: 32.10s Third Qtr: 28.50s Fourth Qtr: 30.10s

DATA TABLE: 800 / 400 Posi's are position from leader and (how wide the horse was at that position)

No	Horse	Plc	Mar	800 Posi	400 Posi	Time	3rd Qtr	4th Qt
4	TWISTED MISTRESS	1	0.0m	0.0m (0)	0.0m (0)	2:03.90	28.50s	30.10s
1	IRK MCGLURK	2	2.0m	4.2m (0)	5.0m (0)	2:04.06	28.56s	29.90s
9	SPEEDY SPORT	3	5.7m	11.7m (1)	12.2m (1)	2:04.35	28.57s	29.66s
8	MASAKE	4	12.0m	6.9m (1)	8.1m (1)	2:04.85	28.61s	30.46s
3	FRONTIER	5	15.5m	15.7m (1)	16.1m (1)	2:05.12	28.56s	30.15s
6	ROSIE ROMANCE	6	15.5m	21.7m (0)	22.4m (1)	2:05.12	28.59s	29.69s
7	ARE YOU WITH ME	7	17.8m	2.1m (1)	3.4m (1)	2:05.30	28.60s	31.25s
10	ERMINNIE QUINCE	8	20.5m	13.6m (0)	17.3m (0)	2:05.52	28.80s	30.46s
2	PALE FACE JO	9	27.7m	9.3m (0)	12.9m (0)	2:06.08	28.78s	31.34s







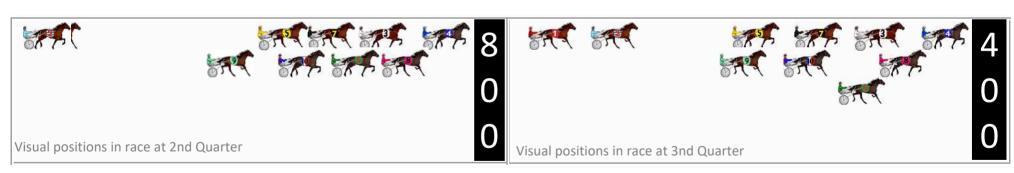


Gross Time: 2:02.90 MileRate: 1:59.20 LeadTime: 3.70s First Qtr: 27.80s Second Qtr: 31.20s Third Qtr: 29.90s Fourth Qtr: 30.30s

DATA TABLE: 800 / 400 Posi's are position from leader and (how wide the horse was at that position)

No	Horse	Plc	Mar	800 Posi	400 Posi	Time	3rd Qtr	4th Qt
4	BURRABADINE BULLET	1	0.0m	0.0m (0)	0.0m (0)	2:02.90	29.90s	30.30s
6	ROAD TO RECOVERY	2	8.4m	7.3m (1)	6.7m (2)	2:03.57	29.85s	30.47s
3	HARLEY JAMES	3	9.0m	5.1m (0)	5.4m (0)	2:03.61	29.92s	30.61s
10	HIGH QUEST	4	11.8m	11.6m (1)	11.1m (1)	2:03.84	29.86s	30.41s
7	MAJOR JAMANE	5	12.5m	9.2m (0)	10.2m (0)	2:03.89	29.98s	30.53s
8	LIZZADRO	6	13.5m	3.3m (1)	3.4m (1)	2:03.97	29.91s	31.12s
9	KEEP PLAYING	7	15.1m	17.3m (1)	16.2m (1)	2:04.10	29.83s	30.29s
5	ANDREW SWAGGER	8	21.9m	13.2m (0)	15.2m (0)	2:04.64	30.06s	30.90s
2	RIVERINA FLASH	9	23.4m	36.3m (0)	26.5m (0)	2:04.76	29.18s	30.18s
1	THE RINGMASTER	10	35.5m	31.2m (0)	31.5m (0)	2:05.72	29.94s	30.76s

Finish Position and metres gained
First Arrow shows distance gain/loss from 2nd Qtr to 3rd Qtr, Second Arrow shows distance gain/loss from 3rd Qtr to Finish
Blue arrow indicates best gain in these quarters. +0.6
-0.3 3 -3.6
+0.5 -0.7
-1.0 -2.3
-0.1
+1.1
-2.0 -6.7
+9.8 +3.1
-0.3 -4.0







RISE Digital, Harness Racing Australia nor the provider accepts any responsibility for the completeness or accuracy of any of the information contained herein, and makes no representations about its suitability for any particular purpose. Users should make their own judgements about those matters and/or seek independent advice. You assume all risks associated with use of data provided on this page

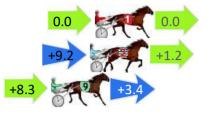
Gross Time: 2:05.50 MileRate: 2:01.70 LeadTime: 3.70s First Qtr: 29.30s Second Qtr: 32.10s Third Qtr: 30.80s Fourth Qtr: 29.60s

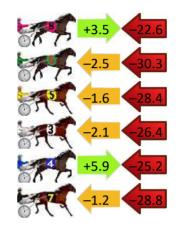
DATA TABLE: 800 / 400 Posi's are position from leader and (how wide the horse was at that position)

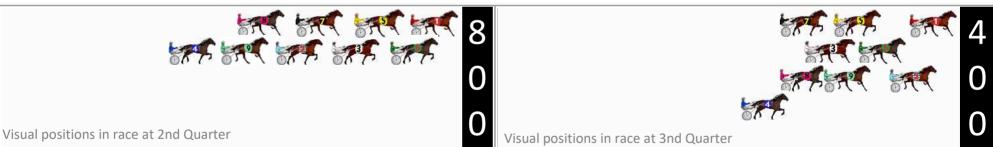
		are po		neauer and (n	low wide the h			
NC	Horse	Plc	Mar	800 Posi	400 Posi	Time	3rd Qtr	4th Qt
1	JAYMACK	1	0.0m	0.0m (0)	0.0m (0)	2:05.50	30.80s	29.60s
2	MISS ZOZO FELLA	2	0.4m	10.8m (1)	1.6m (2)	2:05.53	30.09s	29.51s
9	SANDERS	3	3.5m	15.2m (1)	6.9m (2)	2:05.77	30.15s	29.35s
8	MISS BLUE STORK	4	33.0m	13.9m (0)	10.4m (2)	2:08.06	30.52s	31.38s
6	OUR GLADIATOR	5	34.4m	1.6m (1)	4.1m (1)	2:08.17	30.99s	31.96s
5	JETS REASON	6	34.5m	4.5m (0)	6.1m (0)	2:08.18	30.92s	31.82s
3	PYEKAKARIKI	7	34.8m	6.3m (1)	8.4m (1)	2:08.20	30.94s	31.67s
4	LETSTACOBOUTIT	8	38.7m	19.4m (1)	13.5m (3)	2:08.50	30.32s	31.59s
7	WHISPERING KEV	9	39.2m	9.2m (0)	10.4m (0)	2:08.54	30.88s	31.86s

Finish Position and metres gained

First Arrow shows distance gain/loss from 2nd Qtr to 3rd Qtr, Second Arrow shows distance gain/loss from 3rd Qtr to Finish Blue arrow indicates best gain in these quarters.









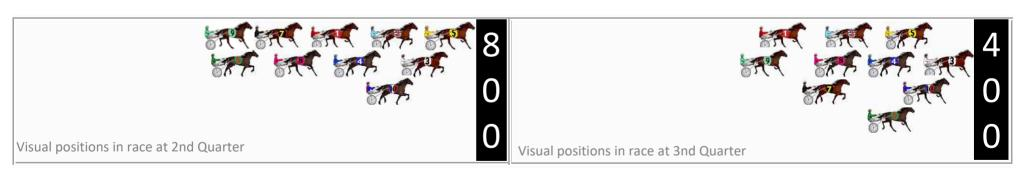


Gross Time: 2:04.70 MileRate: 2:00.90 LeadTime: 3.90s First Qtr: 29.80s Second Qtr: 30.60s Third Qtr: 30.20s Fourth Qtr: 30.20s

DATA TABLE: 800 / 400 Posi's are position from leader and (how wide the horse was at that position)

	TA TABLE: 800 / 400 Posi's a D Horse	Plc			400 Posi		3rd Qtr	
6	CHILLAX	1	0.0m	17.1m (1)	4.5m (3)	2:04.70	29.26s	29.86s
3	ROSE OF JULIANA	2	1.7m	1.9m (1)	0.0m (1)	2:04.83	30.06s	30.33s
4	PREACHER QUINCE	3	2.1m	7.3m (1)	4.5m (1)	2:04.87	30.00s	30.03s
7	JIGGLE ART	4	9.7m	13.6m (0)	9.7m (2)	2:05.47	29.91s	30.24s
9	ALICE ON THE BEACH	5	10.8m	17.6m (0)	14.7m (1)	2:05.55	29.98s	29.95s
8	PEAKSART	6	13.6m	12.1m (1)	8.8m (1)	2:05.78	29.95s	30.62s
10	ALLHEARTNOHEIGHT	7	18.2m	4.7m (2)	1.7m (2)	2:06.14	29.98s	31.51s
2	BATED BREATH	8	24.0m	4.3m (0)	7.9m (0)	2:06.60	30.47s	31.51s
1	FOREVER BETTOR	9	55.8m	9.1m (0)	13.2m (0)	2:09.11	30.51s	33.62s
5	DOUBLE MACH	10	61.0m	0.0m (0)	3.1m (0)	2:09.52	30.43s	34.79s

Finish Position and metres gained First Arrow shows distance gain/loss from 2nd Qtr to 3rd Qtr, Second Arrow shows distance gain/loss from 3rd Qtr to Finish Blue arrow indicates best gain in these quarters. +1.9 +1.9 +1.9 +1.9 +2.8 +2.4 +3.9 -4.8 +3.0 -4.8 -4.1 -4.1 -4.1 -4.2.6







Parkes Race 8 Distance 1660m

Friday, 19 July 2024

Gross Time: 2:05.40 MileRate: 2:01.60 LeadTime: 3.90s First Qtr: 29.30s Second Qtr: 30.80s Third Qtr: 30.50s Fourth Qtr: 30.90s

DATA TABLE: 800 / 400 Posi's are position from leader and (how wide the horse was at that position)

	Horse	Plc	Mar	800 Posi	400 Posi	Time	3rd Qtr	4th Qt
9	BASILS BLACKSPARRA	1	0.0m	1.8m (1)	0.0m (2)	2:05.40	30.36s	30.90s
5	GLENBURNS WATERS	2	0.2m	6.2m (1)	0.0m (3)	2:05.42	30.03s	30.92s
3	PRINCESS LAYLA	3	5.2m	8.4m (0)	7.0m (1)	2:05.82	30.39s	30.76s
8	LA FEAST	4	6.9m	10.6m (1)	4.4m (3)	2:05.96	30.03s	31.09s
1	MAMMALS REASON	5	9.7m	4.0m (0)	3.0m (0)	2:06.18	30.42s	31.41s
4	STAR GULLY EVE	6	9.8m	0.0m (0)	0.6m (1)	2:06.19	30.54s	31.61s
6	MISS PENDLE HILL	7	10.2m	14.8m (1)	7.8m (2)	2:06.22	29.96s	31.08s
2	SKYLAH ROCKS	8	15.1m	14.4m (0)	15.6m (0)	2:06.62	30.59s	30.86s
7	AUNTY JAMIE	9	108.4m	22.4m (0)	40.0m (0)	2:14.16	31.81s	36.15s

