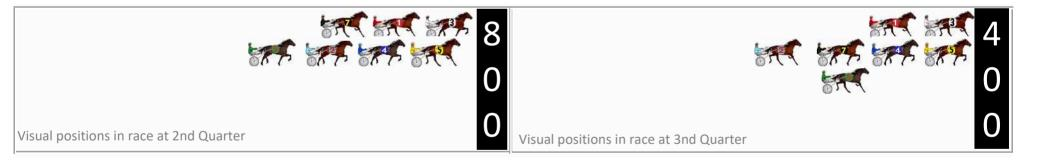






### Gross Time: 2:10.10 First Qtr: 29.30s Second Qtr: 30.50s Third Qtr: 29.50s Fourth Qtr: 29.60s MileRate: 1:58.30 LeadTime: 11.20s DATA TABLE: 800 / 400 Posi's are position from leader and (how wide the horse was at that position) NoHorse Plc Mar 800 Posi 400 Posi Time 3rd Qtr 4th Qt **Finish Position and metres gained** TUFFASOLDBOOTS First Arrow shows distance gain/loss from 2nd Qtr to 3rd Qtr. 2:10.10 29.52s 28.97s 1 0.0m 8.4m (0) 8.6m (1) Second Arrow shows distance gain/loss from 3rd Qtr to Finish Blue arrow indicates best gain in these quarters. IM LORD TOMMY 6 2 14.2m (1) 8.2m (2) 2:10.11 29.06s 29.00s 0.1m HOTDELIGHT 5 3 0.4m 1.2m (1) 0.0m (1) 2:10.13 29.41s 29.63s THE MAYNE MARA Δ 4 1.3m 5.4m (1) 4.2m (1) 2:10.20 29.41s 29.39s MOVINTOHELLANDB 5 1 29.51s 29.84s 7.6m 4.2m (0) 4.4m (0) 2:10.69 ACK ANGELIC ATTITUDE З 6 12.0m 0.0m (0) 0.0m (0) 2:11.03 29.50s 30.48s -4.0 -15 3 MY FRIEND MOLLY 2 7 28.9m 13.6m (1) 2:12.34 29.79s 30.73s 9.6m (1)



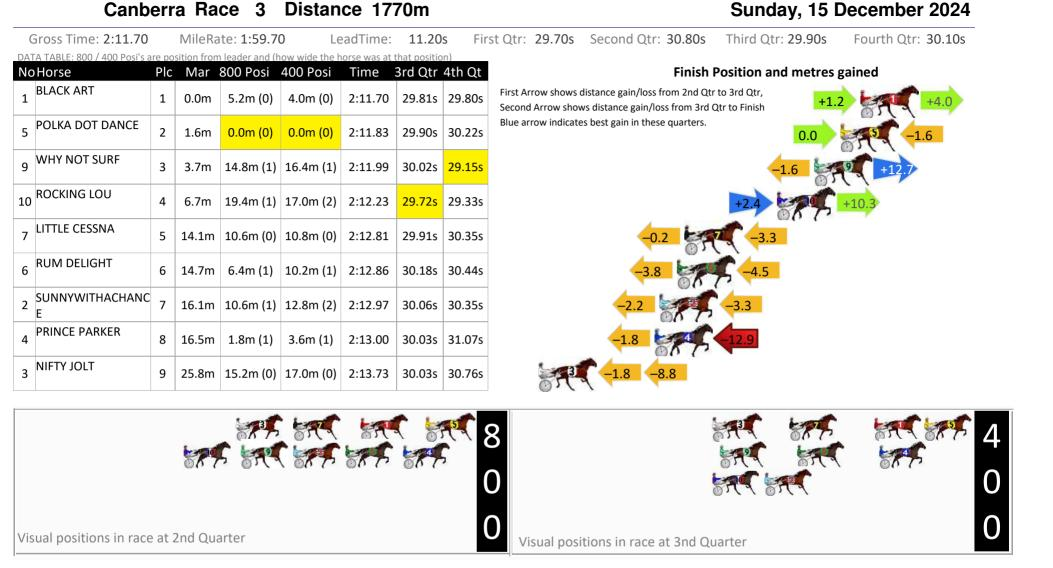


Canberra Race 2 Distance 1770m



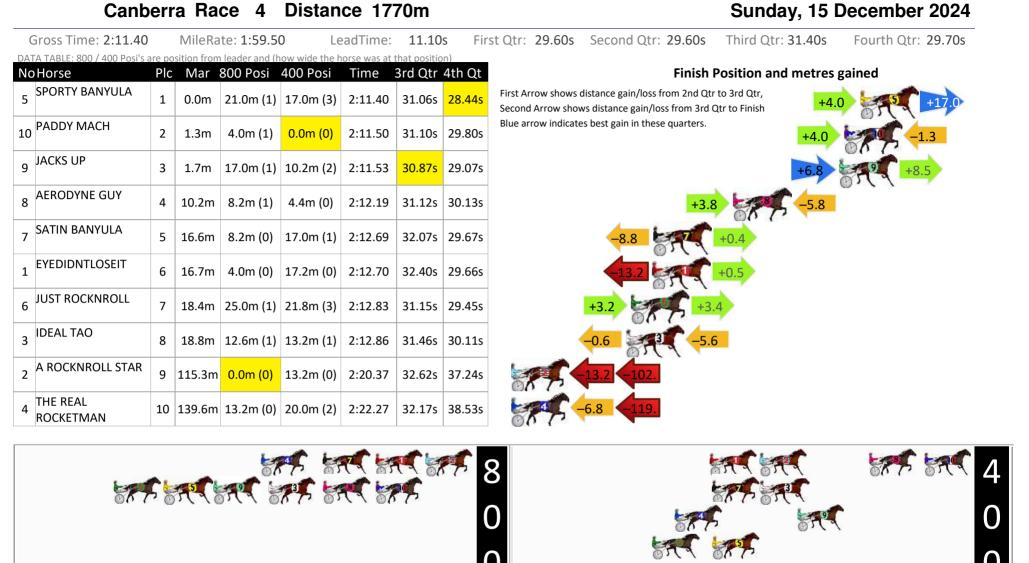
RISE Digital, Harness Racing Australia nor the provider accepts any responsibility for the completeness or accuracy of any of the information contained herein, and makes no representations about its suitability for any particular purpose. Users should make their own judgements about those matters and/or seek independent advice. You assume all risks associated with use of data provided on this page

Sunday, 15 December 2024










Visual positions in race at 3nd Quarter

Visual positions in race at 2nd Quarter



## Gross Time: 2:11.70 First Qtr: 31.50s Second Qtr: 31.10s Third Qtr: 29.30s Fourth Qtr: 28.40s MileRate: 1:59.80 LeadTime: 11.40s DATA TABLE: 800 / 400 Posi's are position from leader and (how wide the horse was at that position) NoHorse Mar 800 Posi 400 Posi Time 3rd Qtr 4th Qt **Finish Position and metres gained** Plc 5 SIX AGAIN First Arrow shows distance gain/loss from 2nd Qtr to 3rd Qtr, 0.0m (1) 2:11.70 29.08s 28.40s 1 3.0m (1) 0.0m 0.0 Second Arrow shows distance gain/loss from 3rd Qtr to Finish Blue arrow indicates best gain in these quarters. MY COURTELL 2 16.8m (1) 12.6m (2) 2:12.04 28.99s 27.84s 4.6m KING COREY 2 3 13.0m 0.0m(0)0.6m (0) 2:12.67 29.36s 29.28s MAJOR HUSS 7 4 16.9m 9.0m (0) 14.2m (0) 2:12.96 29.68s 28.59s NIFTY RONALD 8 17.7m 12.4m (1) 12.2m (1) 2:13.02 29.29s 28.79s 5 6 SNEAK A PEEK 6 28.8m 21.0m (1) 17.4m (2) 2:13.85 29.05s 29.20s LOUIE THE PUNTER З 7 7.6m (1) 2:13.91 29.31s 29.95s 29.6m 7.8m (1) BOLZANO 8 1 32.5m 5.0m (0) 9.4m (0) 2:14.12 29.64s 30.03s





Canberra Race 5 Distance 1770m




RISE Digital, Harness Racing Australia nor the provider accepts any responsibility for the completeness or accuracy of any of the information contained herein, and makes no representations about its suitability for any particular purpose. Users should make their own judgements about those matters and/or seek independent advice. You assume all risks associated with use of data provided on this page

Sunday, 15 December 2024

## Canberra Race 6 Distance 1770m

## Sunday, 15 December 2024

						orse was at			entrative provide a state of the state of th		
NoHorse		Plc	Mar	800 Posi	400 Posi	Time	3rd Qtr	4th Qt	Finish Position and metres gained		
5 MY LADY SARA	ιH	1	0.0m	0.0m (0)	0.0m (0)	2:08.40	28.90s	27.70s	First Arrow shows distance gain/loss from 2nd Qtr to 3rd Qtr, Second Arrow shows distance gain/loss from 3rd Qtr to Finish		
3 BONJORGE		2	26.7m	1.6m (1)	6.6m (0)	2:10.35	29.28s	29.08s	Blue arrow indicates best gain in these quarters.		
2 COOLANDCOLI	ECT	3	33.4m	6.4m (1)	12.4m (1)	2:10.83	29.35s	29.15s	-6.0 -21.0		
7 PENCIL ME IN		4	35.4m	12.4m (0)	17.2m (1)	2:10.98	29.26s	28.95s	-4.8 -18.2		
6 BETTING RANG	SER	5	35.9m	4.2m (2)	8.4m (1)	2:11.02	29.24s	29.59s	-4.2 -27.5		
1 ALWAYS BE BRENDAN		6	51.6m	8.2m (0)	16.0m (0)	2:12.16	29.50s	30.15s	-7.8 -35.6		
4 WHEN TO FOLI	DEM	7	63.5m	4.2m (0)	12.0m (0)	2:13.03	29.53s	31.25s	-7.8 -51.5		
8 TROUBLE IN HI	EAVEN	8	870.5m	27.0m (1)	400.0m (0)	3:11.83	55.84s	60.10s	-373 -471		







### Canberra Race 7 Distance 2170m Sunday, 15 December 2024 Gross Time: 2:39.80 First Qtr: 31.60s Second Qtr: 31.00s Third Qtr: 29.40s Fourth Qtr: 30.20s MileRate: 1:58.50 LeadTime: 37.60s DATA TABLE: 800 / 400 Posi's are position from leader and (how wide the horse was at that position) NoHorse Plc Mar 800 Posi 400 Posi Time 3rd Qtr 4th Qt **Finish Position and metres gained** 3 SPIRIT AND SOUL First Arrow shows distance gain/loss from 2nd Qtr to 3rd Qtr. 10.2m (0) 2:39.80 29.51s 29.43s 1 0.0m 8.8m (0) Second Arrow shows distance gain/loss from 3rd Qtr to Finish Blue arrow indicates best gain in these quarters. ARK ALERT 2 2.6m (2) 0.4m (1) 2:39.91 29.24s 30.28s 1.4m HERE COMES BOBBY 1 3 3.0m 4.4m (1) 3.6m (2) 2:40.04 29.34s 30.15s JEKAMIAS 8 4 3.8m 0.0m (0) 0.0m (0) 2:40.10 29.40s 30.49s FATHER BOB 4 5 29.48s 30.12s 4.7m 4.8m (0) 5.8m (0) 2:40.17

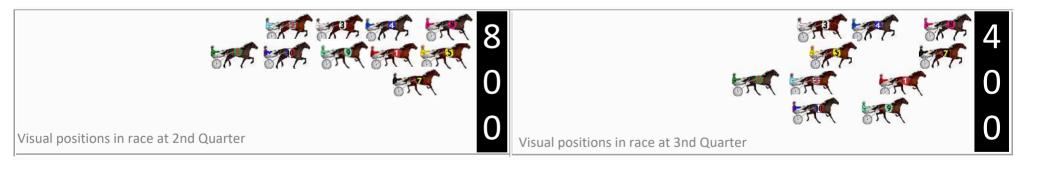
29.23s 29.87s

29.26s 29.89s

29.15s 30.41s

29.27s 29.89s

30.04s 31.35s





MAJOR MUCHA

OUR GEORGE

THE EX HORSEIST

OHANA DANCER

BOSTON

THE TALK

6

7

8

9

10

6.7m

7.8m

24.5m

6.2m 13.0m (1) 10.6m (3) 2:40.29

11.3m 17.2m (1) 15.4m (2) 2:40.69

8.4m (1)

0.4m (1)

12.8m (0) 10.8m (2) 2:40.33

5.0m (3)

9.2m (1)

2:40.42

2:41.74

10

2

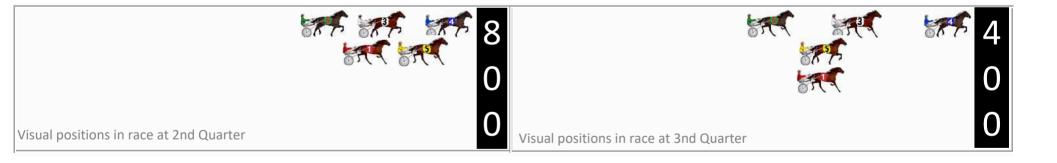
9

6

5



### Third Qtr: 30.70s Gross Time: 2:13.60 First Qtr: 31.70s Second Qtr: 31.60s Fourth Qtr: 28.60s MileRate: 2:01.50 LeadTime: 11.00s DATA TABLE: 800 / 400 Posi's are position from leader and (how wide the horse was at that position) NoHorse Plc Mar 800 Posi 400 Posi Time 3rd Qtr 4th Qt **Finish Position and metres gained** TARENTAISE First Arrow shows distance gain/loss from 2nd Qtr to 3rd Qtr. Λ 2:13.60 30.70s 28.60s 1 0.0m (0) 0.0m (0) 0.0m Second Arrow shows distance gain/loss from 3rd Qtr to Finish Blue arrow indicates best gain in these qua MIDNIGHT SECRET 1 2 17.7m 6.6m (1) 10.2m (2) 2:14.93 30.98s 29.13s -7.5 KEEPER 3 3 22.3m 5.4m (0) 7.4m (0) 2:15.27 30.89s 29.66s OFTHEPLAINS THE NIGHT KING 5 4 39.6m 2.2m (1) 10.0m (1) 2:16.57 31.35s 30.70s SALLY EM 6 5 106.8m 10.0m (0) 14.2m (0) 2:21.62 31.25s 35.18s







RISE Digital, Harness Racing Australia nor the provider accepts any responsibility for the completeness or accuracy of any of the information contained herein, and makes no representations about its suitability for any particular purpose. Users should make their own judgements about those matters and/or seek independent advice. You assume all risks associated with use of data provided on this page

# Sunday, 15 December 2024



## Canberra Race 8 Distance 1770m

