

Visual positions in race at 2nd Quarter

arness Analyser

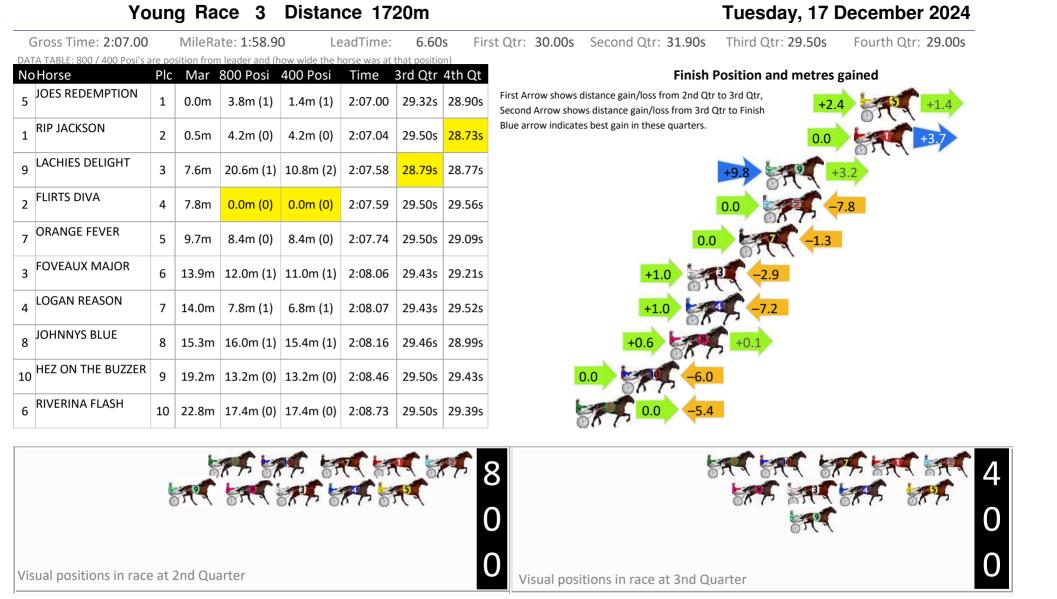
\_\_\_\_\_ı

Sectional Analysis Software

Not just form

Visual positions in race at 3nd Quarter


www.facebook.com/PJHarnessRacing







			U									
(	Gross Time: 2:03.10			MileRate: 1:55.20		LeadTime:		s Fira	st Qtr: 26.70s	Second Qtr: 30.30s	Third Qtr: 28.50s	Fourth Qtr: 31.20s
DATA TABLE: 800 / 400 Posi's are position from leader and (how wide the horse was at that position)												
Nc	Horse	Plc	Mar	800 Posi	400 Posi	0 Posi Time 3rd Qtr 4t			Finish Position and metres gained			
6	XCITE ME	1	0.0m	0.0m (0)	0.0m (0)	2:03.10	28.50s	31.20s		distance gain/loss from 2nd Qtı ws distance gain/loss from 3rd (		0.0
9	VIENNA OPERA	2	24.7m	38.8m (1)	42.0m (0)	2:05.11	28.80s	29.86s	Blue arrow indicate	es bet gain in these quarters. -3.2 +17.3		
10	TULHURST JANET	3	26.5m	23.0m (1)	33.0m (1)	2:05.26	29.26s	30.70s	29	-10.0 +6.5		
8	BULLI BELLE	4	29.2m	30.6m (0)	37.6m (0)	2:05.48	29.05s	30.55s	1	-7.0 +8.4		
4	CERISE RAINBOW	5	37.6m	33.8m (1)	37.6m (2)	2:06.17	28.78s	31.20s	1	-3.8 0.0		
5	AMERICAN BOULEVARD	6	40.1m	29.6m (1)	38.0m (1)	2:06.37	29.12s	31.36s	STO C	-8.4 -2.1		
7	ABERCROMBIE LIMBO	7	61.6m	26.4m (0)	33.6m (0)	2:08.12	28.94s	33.37s	R	-7.2 -28.0		
2	MUSCLE TOWN	8	62.3m	20.2m (0)	29.4m (0)	2:08.18	29.07s	33.75s	The second	-9.2 -32.9		



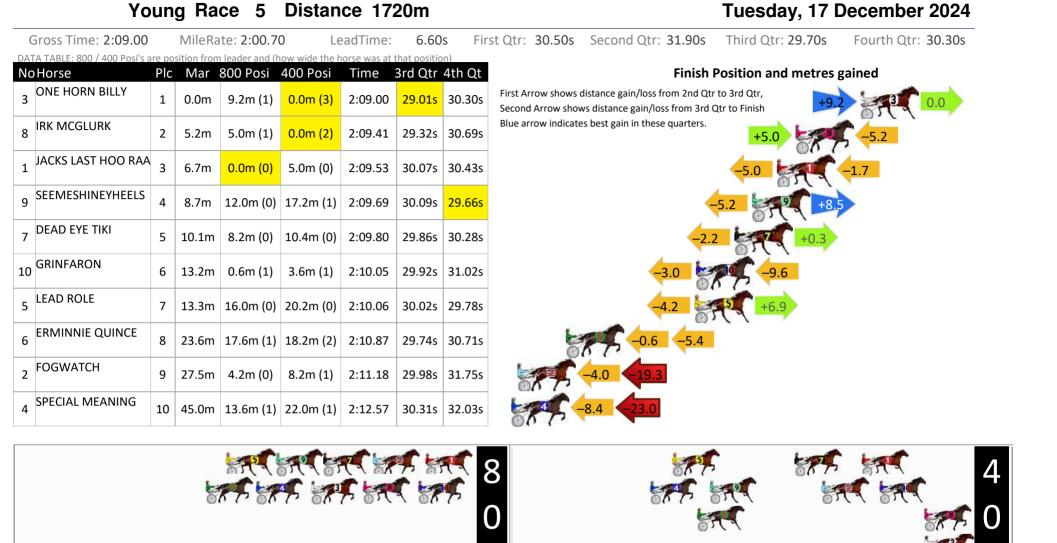




## Tuesday, 17 December 2024



## Young Race 4 Distance 1720m



Visual positions in race at 2nd Quarter

Visual positions in race at 3nd Quarter

