### Bathurst Race 1 Distance 2260m

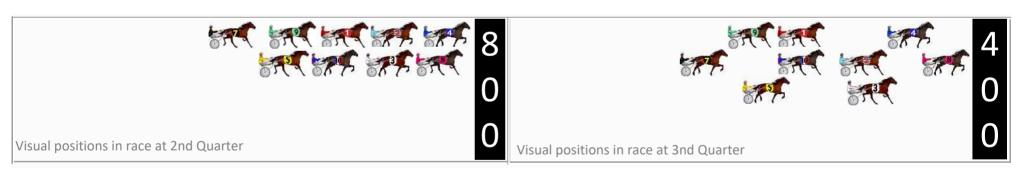
### Wednesday, 18 December 2024

Gross Time: 2:45.90 MileRate: 1:58.20 LeadTime: 46.80s First Qtr: 30.60s Second Qtr: 30.80s Third Qtr: 27.90s Fourth Qtr: 29.80s

DATA TABLE: 800 / 400 Posi's are position from leader and (how wide the horse was at that position)

	Horse	Plc	Mar	800 Posi	400 Posi	Time	3rd Qtr	4th Qt
8	EXCESS VITALITY	1	0.0m	0.6m (1)	0.0m (1)	2:45.90	27.86s	29.80s
5	LAYLA SHANNON	2	1.9m	13.2m (1)	14.4m (2)	2:46.05	28.02s	28.87s
7	FIFTY THREE STARS	3	6.9m	17.2m (0)	19.4m (1)	2:46.44	28.09s	28.87s
9	UNCLE CRAIGO	4	11.3m	12.4m (0)	15.6m (0)	2:46.78	28.14s	29.48s
3	HALL CASH	5	11.6m	4.6m (1)	6.0m (2)	2:46.81	27.99s	30.21s
10	EN PARIANT SUR	6	18.8m	9.0m (1)	11.6m (1)	2:47.37	28.07s	30.33s
2	TINNY MAHONEY	7	20.2m	4.2m (0)	6.6m (1)	2:47.48	28.04s	30.81s
4	LUCKY PUNT	8	20.2m	0.0m (0)	2.8m (0)	2:47.48	28.06s	31.09s
1	CHILLAX	9	38.3m	8.2m (0)	11.6m (0)	2:48.89	28.08s	31.78s

## Finish Position and metres gained First Arrow shows distance gain/loss from 2nd Qtr to 3rd Qtr, Second Arrow shows distance gain/loss from 3rd Qtr to Finish Blue arrow indicates best gain in these quarters. -1.2 +12.5 -2.2 +12.5 -3.2 -7.2 -2.4 -1.3.6 -2.8 4 -17.4 -3.4 -3.4 -26.7







### Bathurst Race 2 Distance 1730m

### Wednesday, 18 December 2024

Gross Time: 2:02.90 MileRate: 1:54.40 LeadTime: 8.30s First Qtr: 26.10s Second Qtr: 29.40s Third Qtr: 28.80s Fourth Qtr: 30.30s

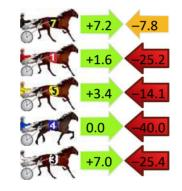
DATA TABLE: 800 / 400 Posi's are position from leader and (how wide the horse was at that position)


No	Horse	Plc	Mar	800 Posi	400 Posi	Time	3rd Qtr	4th Qt
9	SABELLA SHANNON	1	0.0m	18.0m (0)	1.6m (2)	2:02.90	27.60s	30.18s
6	ALWAYSBMINNIE	2	2.7m	29.6m (1)	11.6m (2)	2:03.11	27.49s	29.63s
8	ZEN MASTER	3	3.9m	34.6m (2)	17.2m (0)	2:03.21	27.55s	29.30s
2	DORRISTOPAYTHEBIL L	4	7.9m	4.6m (0)	0.8m (1)	2:03.53	28.51s	30.83s
10	CARBAGANOOSH	5	10.8m	22.2m (0)	11.2m (1)	2:03.76	27.99s	30.27s
7	ROAD TO RECOVERY	6	29.2m	28.6m (2)	21.4m (1)	2:05.22	28.26s	30.89s
1	OTIS RISING	7	33.0m	9.4m (0)	7.8m (0)	2:05.52	28.64s	32.20s
5	MISTERFOURTHOUS AND	8	35.5m	24.8m (1)	21.4m (0)	2:05.72	28.52s	31.36s
4	TAKE OUT	9	40.0m	0.0m (0)	0.0m (0)	2:06.07	28.73s	33.31s
3	POPS LEGACY	10	41.2m	22.8m (2)	15.8m (2)	2:06.17	28.24s	32.21s

### First Arrow shows distance gain/loss from 2nd Qtr to 3rd Qtr,

First Arrow shows distance gain/loss from 2nd Qtr to 3rd Qtr, Second Arrow shows distance gain/loss from 3rd Qtr to Finish Blue arrow indicates best gain in these quarters.

+16.4 +16.4 +18.9 +17.4 +13.3 +13.8 +17.4 +11.0 +10.4 +10.4









### Bathurst Race 3 Distance 2260m

### Wednesday, 18 December 2024

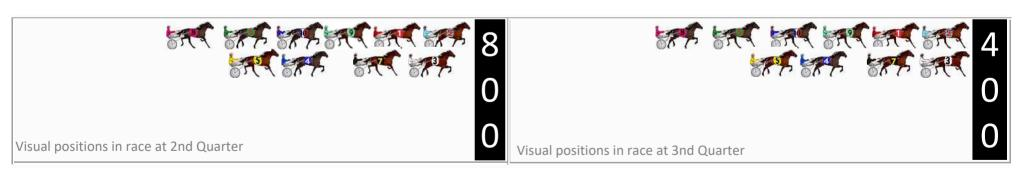
Finish Position and metres gained

Gross Time: 2:46.90 MileRate: 1:58.80 LeadTime: 49.50s First Qtr: 30.00s Second Qtr: 29.70s Third Qtr: 28.20s Fourth Qtr: 29.50s

DATA TABLE: 800 / 400 Posi's are position from leader and (how wide the horse was at that position)

No	Horse	Plc	Mar	800 Posi	400 Posi	Time	3rd Qtr	4th Qt
5	MISTER MANAGER	1	0.0m	15.6m (1)	13.8m (1)	2:46.90	28.09s	28.49s
7	ALWAYSBMYPONY	2	0.2m	5.6m (1)	4.4m (1)	2:46.92	28.12s	29.19s
1	BETTORS HOPE	3	1.5m	4.0m (0)	4.0m (0)	2:47.02	28.20s	29.32s
6	MAGIC MATTEO	4	3.6m	16.0m (0)	16.8m (0)	2:47.18	28.28s	28.53s
2	ROCKET BOY	5	4.2m	0.0m (0)	0.0m (0)	2:47.22	28.19s	29.81s
9	HAPPY REG	6	5.1m	8.0m (0)	8.0m (0)	2:47.29	28.20s	29.29s
4	TITIWHA	7	6.0m	11.4m (1)	9.8m (1)	2:47.36	28.09s	29.22s
10	MARVELLOUS MAC	8	7.0m	11.8m (0)	12.2m (0)	2:47.44	28.24s	29.12s
8	VAMOS	9	14.4m	20.6m (0)	21.4m (0)	2:48.01	28.27s	28.99s
3	TERRYRAMA	10	52.5m	1.2m (1)	0.2m (1)	2:50.96	28.04s	33.34s

# First Arrow shows distance gain/loss from 2nd Qtr to 3rd Qtr, Second Arrow shows distance gain/loss from 3rd Qtr to Finish Blue arrow indicates best gain in these quarters. +1.2 -0.8 +13.8 -0.8 +13.8 -0.8 +1.0 52.3







### Bathurst Race 4 Distance 1730m


### Wednesday, 18 December 2024


Gross Time: 2:06.40 MileRate: 1:57.60 LeadTime: 8.20s First Qtr: 28.40s Second Qtr: 33.50s Third Qtr: 28.10s Fourth Qtr: 28.20s

DATA TABLE: 800 / 400 Posi's are position from leader and (how wide the horse was at that position)

No	Horse	Plc	Mar	800 Posi	400 Posi	Time	3rd Qtr	4th Qt
1	DRIVE TO THE BEACH	1	0.0m	8.2m (0)	8.8m (0)	2:06.40	28.14s	27.58s
2	HUNTER SHANNON	2	0.4m	4.0m (0)	4.0m (0)	2:06.43	28.10s	27.95s
4	COMPREHEND	3	1.3m	0.0m (0)	0.0m (0)	2:06.50	28.10s	28.29s
7	BETTER SHUSH	4	2.4m	12.2m (1)	2.6m (4)	2:06.58	27.43s	28.19s
3	TAMANISHA TERROR	5	4.0m	4.2m (1)	3.4m (2)	2:06.70	28.04s	28.24s
6	PRINCE OF PEACE	6	6.6m	0.4m (1)	0.0m (1)	2:06.89	28.07s	28.66s
8	IM DESIRABLE	7	10.6m	17.6m (1)	12.6m (2)	2:07.19	27.75s	28.06s
9	DARK TERROR	8	12.8m	12.6m (0)	12.6m (1)	2:07.35	28.10s	28.21s
5	CHISELED	9	13.0m	8.0m (1)	5.0m (3)	2:07.36	27.89s	28.76s

### Finish Position and metres gained









### Bathurst Race 5 Distance 1730m

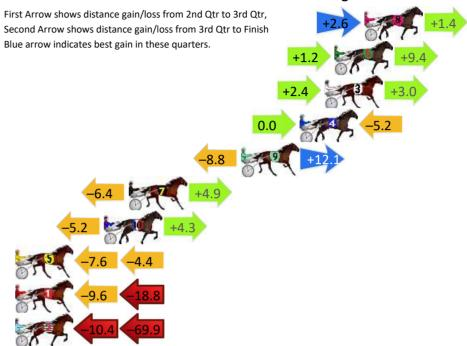
### Wednesday, 18 December 2024


Gross Time: 2:02.70 MileRate: 1:54.10 LeadTime: 8.00s First Qtr: 26.40s Second Qtr: 31.10s Third Qtr: 27.70s Fourth Qtr: 29.50s

DATA TABLE: 800 / 400 Posi's are position from leader and (how wide the horse was at that position)

No	Horse	Plc	Mar	800 Posi	400 Posi	Time	3rd Qtr	4th Qt
8	HUTA	1	0.0m	4.0m (1)	1.4m (1)	2:02.70	27.52s	29.40s
6	THE RAINBOW BEACH	2	2.4m	13.0m (1)	11.8m (1)	2:02.89	27.64s	28.81s
3	CAMANCHI WARRIOR	3	3.2m	8.6m (1)	6.2m (0)	2:02.95	27.54s	29.28s
4	OUR SUNSET DELIGHT	4	5.2m	0.0m (0)	0.0m (0)	2:03.10	27.69s	29.88s
9	HE AINT FAKIN	5	9.9m	13.2m (0)	22.0m (1)	2:03.47	28.35s	28.61s
7	MYRA DAWN	6	18.9m	17.4m (1)	23.8m (2)	2:04.16	28.17s	29.14s
10	HOLY CAMP DILLON	7	20.9m	20.0m (2)	25.2m (3)	2:04.32	28.08s	29.18s
5	SIR RICHARD LEE	8	29.6m	17.6m (0)	25.2m (0)	2:04.99	28.23s	29.82s
1	KINGSTON SHANNON	9	37.8m	9.4m (0)	19.0m (0)	2:05.62	28.34s	30.88s
2	BERTIE JONES	10	84.3m	4.0m (0)	14.4m (0)	2:09.22	28.28s	34.63s

### Finish Position and metres gained









### Bathurst Race 6 Distance 2260m


### Wednesday, 18 December 2024


Gross Time: 2:47.30 MileRate: 1:59.10 LeadTime: 47.20s First Qtr: 31.00s Second Qtr: 30.50s Third Qtr: 29.00s Fourth Qtr: 29.60s

DATA TABLE: 800 / 400 Posi's are position from leader and (how wide the horse was at that position)

No	Horse	Plc	Mar	800 Posi	400 Posi	Time	3rd Qtr	4th Qt
7	FOUR STAR LINCOLN	1	0.0m	13.2m (1)	12.4m (1)	2:47.30	28.95s	28.69s
9	SKYE MARY MAC	2	1.6m	8.4m (0)	8.4m (0)	2:47.42	29.01s	29.10s
5	A LIL BIT OF LOVE	3	2.5m	5.0m (1)	4.4m (1)	2:47.49	28.96s	29.46s
6	ESTHER RISING	4	2.8m	9.0m (1)	8.4m (1)	2:47.52	28.96s	29.19s
8	SPECIAL SPIN	5	3.4m	17.8m (1)	16.8m (1)	2:47.56	28.94s	28.61s
10	ROCKNROLL RAMBO	6	6.9m	12.4m (0)	12.4m (0)	2:47.84	29.00s	29.20s
3	BARRY LIMBO	7	7.4m	0.0m (0)	0.0m (0)	2:47.87	28.99s	30.14s
1	REASON TO PARTY	8	7.6m	4.4m (0)	4.4m (0)	2:47.89	29.00s	29.84s
2	STUDLEIGH STARLITE	9	10.3m	16.4m (0)	16.6m (0)	2:48.10	29.02s	29.14s
4	SNAKESKIN	10	13.4m	1.0m (1)	0.2m (1)	2:48.34	28.93s	30.57s

### Finish Position and metres gained









RISE Digital, Harness Racing Australia nor the provider accepts any responsibility for the completeness or accuracy of any of the information contained herein, and makes no representations about its suitability for any particular purpose. Users should make their own judgements about those matters and/or seek independent advice. You assume all risks associated with use of data provided on this page

### Bathurst Race 7 Distance 1730m

### Wednesday, 18 December 2024

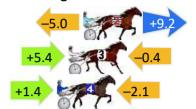
Gross Time: 2:08.20 MileRate: 1:59.30 LeadTime: 8.00s First Qtr: 30.10s Second Qtr: 32.30s Third Qtr: 28.80s Fourth Qtr: 29.00s

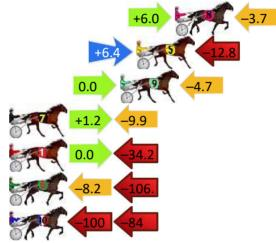
DATA TABLE: 800 / 400 Posi's are position from leader and (how wide the horse was at that position)


	Horse	Plc	Mar	800 Posi	400 Posi		3rd Qtr	
2	SMOOTH EURO	1	0.0m	4.2m (0)	9.2m (1)	2:08.20	29.16s	28.34s
3	JEWEL HEAVEN	2	1.2m	6.2m (1)	0.8m (1)	2:08.29	28.41s	29.03s
4	BETTOR BRILLIANCE	3	2.1m	1.4m (1)	0.0m (0)	2:08.36	28.70s	29.15s
8	SERGEANT STRINGER	4	14.7m	17.0m (1)	11.0m (3)	2:09.32	28.37s	29.27s
5	HARVEYS TOOTH	5	17.8m	11.4m (1)	5.0m (1)	2:09.55	28.34s	29.92s
9	VALOR MAC	6	19.1m	14.4m (0)	14.4m (1)	2:09.65	28.80s	29.34s
7	CAM I AM	7	28.7m	20.0m (0)	18.8m (0)	2:10.38	28.71s	29.71s
1	CALM REASON	8	42.8m	8.6m (0)	8.6m (2)	2:11.46	28.79s	31.47s
6	WINDY HILL WHISKEY	9	114.6m	0.0m (0)	8.2m (0)	2:16.92	29.36s	36.67s
10	MIKIARMA	10	234.0m	50.0m (0)	150.0m (0)	2:26.01	35.96s	35.06s

### Finish Position and metres gained

First Arrow shows distance gain/loss from 2nd Qtr to 3rd Qtr, Second Arrow shows distance gain/loss from 3rd Qtr to Finish Blue arrow indicates best gain in these quarters.











### Bathurst Race 8 Distance 1730m

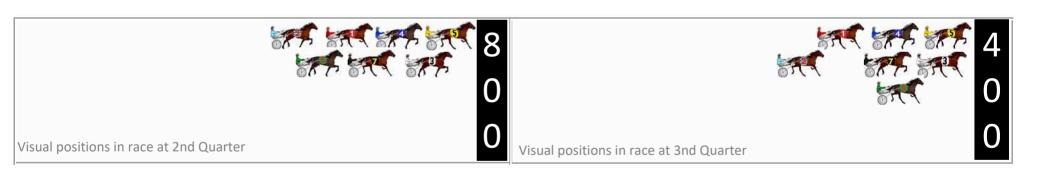
### Wednesday, 18 December 2024

Gross Time: 2:05.70 MileRate: 1:56.90 LeadTime: 7.80s First Qtr: 28.40s Second Qtr: 31.70s Third Qtr: 30.00s Fourth Qtr: 27.80s

DATA TABLE: 800 / 400 Posi's are position from leader and (how wide the horse was at that position)

	Horse	Plc	Mar	800 Posi		Time	3rd Qtr	
5	BOULEVARDOFDREA MS	1	0.0m	0.0m (0)	0.0m (0)	2:05.70	30.00s	27.80s
4	BETTING STAR	2	12.0m	4.0m (0)	4.2m (0)	2:06.58	30.04s	28.34s
6	WEAREALLALONE	3	13.0m	10.4m (1)	3.8m (2)	2:06.65	29.55s	28.44s
7	STUDLEIGH MELISE	4	17.8m	6.2m (1)	4.8m (1)	2:07.00	29.93s	28.70s
3	BACKWARDS FIRST	5	20.6m	1.6m (1)	0.6m (1)	2:07.21	29.98s	29.18s
2	CALL ME MILLIE	6	33.0m	12.4m (0)	11.8m (1)	2:08.11	30.01s	29.27s
1	JOSEY MINT	7	45.2m	8.0m (0)	8.6m (0)	2:09.00	30.14s	30.33s

### Finish Position and metres gained First Arrow shows distance gain/loss from 2nd Qtr to 3rd Qtr, Second Arrow shows distance gain/loss from 3rd Qtr to Finish Blue arrow indicates best gain in these quarters. -0.2 -7.8 +1.4 -7.8 +0.6 -21.2







### Bathurst Race 9 Distance 1730m

### Wednesday, 18 December 2024

Gross Time: 2:07.90 MileRate: 1:59.00 LeadTime: 8.40s First Qtr: 28.10s Second Qtr: 31.70s Third Qtr: 29.10s Fourth Qtr: 30.60s

DATA TABLE: 800 / 400 Posi's are position from leader and (how wide the horse was at that position)

	Horse	Plc	Mar	800 Posi	400 Posi	Time	3rd Qtr	4th Qt
1	SHAUN SHANNON	1	0.0m	4.0m (0)	4.0m (0)	2:07.90	29.11s	30.30s
3	UNCLE TONY	2	2.3m	0.0m (0)	0.0m (0)	2:08.08	29.10s	30.77s
6	ONEOFMANY	3	12.9m	12.2m (1)	12.4m (2)	2:08.93	29.11s	30.64s
7	LETSTACOBOUTIT	4	14.0m	2.6m (1)	3.6m (1)	2:09.02	29.15s	31.39s
5	WARRAWEE JACK	5	15.1m	16.4m (1)	15.2m (1)	2:09.11	29.01s	30.59s
2	GRACE SHANNON	6	16.4m	26.6m (0)	20.0m (0)	2:09.21	28.62s	30.33s
4	MONSTER MINT	7	21.5m	7.6m (1)	6.8m (2)	2:09.62	29.01s	31.72s
9	JOHEMIAN	8	22.8m	9.6m (0)	10.4m (0)	2:09.73	29.14s	31.54s
10	LIVE VANCE	9	24.8m	23.0m (1)	19.8m (2)	2:09.89	28.85s	30.98s
8	THEYCALLMEBRUCE	10	27.9m	14.0m (0)	15.4m (0)	2:10.13	29.18s	31.55s

### Finish Position and metres gained

First Arrow shows distance gain/loss from 2nd Qtr to 3rd Qtr,
Second Arrow shows distance gain/loss from 3rd Qtr to Finish
Blue arrow indicates best gain in these quarters.

