Newcastle Race 1 Distance 1609m

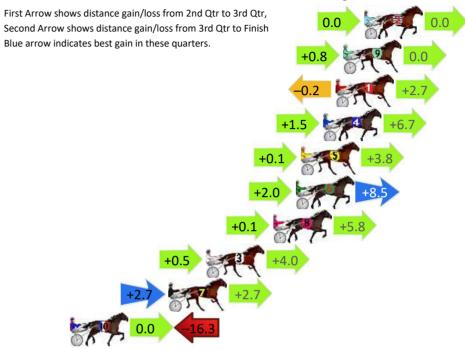
Saturday, 21 December 2024

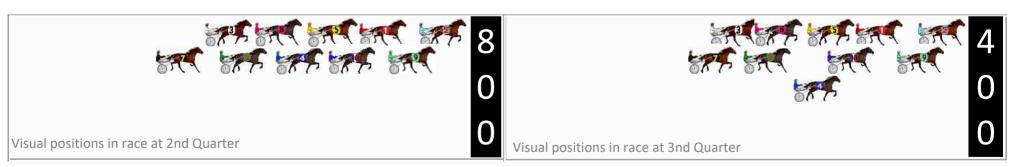
Gross Time: 1:54.80 MileRate: 1:54.80 LeadTime: 0.00s First Qtr: 28.30s Second Qtr: 28.80s Third Qtr: 28.60s Fourth Qtr: 29.10s

DATA TABLE: 800 / 400 Posi's are position from leader and (how wide the horse was at that position)

No	Horse	Plc	Mar	800 Posi	400 Posi	Time	3rd Qtr	4th Qt
2	KILLARA SHOGUN	1	0.0m	0.0m (0)	0.0m (0)	1:54.80	28.60s	29.10s
9	PEPPA BLISS	2	1.7m	2.5m (1)	1.7m (1)	1:54.93	28.54s	29.11s
1	CARMELITE	3	2.3m	4.8m (0)	5.0m (0)	1:54.98	28.62s	28.92s
4	FOUR FEATHERS	4	3.3m	11.5m (1)	10.0m (2)	1:55.05	28.50s	28.63s
5	UNSULLY	5	5.1m	9.0m (0)	8.9m (0)	1:55.19	28.60s	28.85s
6	MAJOR MICKEY	6	5.5m	16.0m (1)	14.0m (1)	1:55.22	28.46s	28.52s
8	DIDSHEDOIT	7	7.3m	13.2m (0)	13.1m (0)	1:55.36	28.60s	28.72s
3	MYSTIFY ME	8	12.7m	17.2m (0)	16.7m (0)	1:55.77	28.58s	28.87s
7	SERGEI	9	15.7m	21.1m (1)	18.4m (1)	1:56.00	28.42s	28.98s
10	ADRENALINE RUSH	10	23.6m	7.3m (1)	7.3m (1)	1:56.60	28.60s	30.38s

Finish Position and metres gained









Newcastle Race 2 Distance 2030m

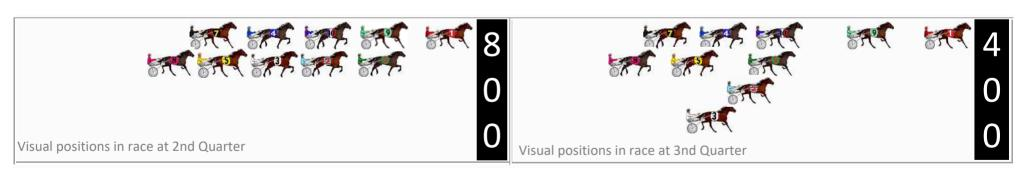
Saturday, 21 December 2024

Gross Time: 2:26.10 MileRate: 1:55.80 LeadTime: 30.50s First Qtr: 29.50s Second Qtr: 28.90s Third Qtr: 28.10s Fourth Qtr: 29.10s

DATA TABLE: 800 / 400 Posi's are position from leader and (how wide the horse was at that position)

	Horse	Plc			400 Posi		3rd Qtr	
1	CONOR MCGREGOR	1	0.0m	0.0m (0)	0.0m (0)	2:26.10	28.10s	29.10s
9	BRADNESS JUNE	2	5.2m	5.2m (0)	6.2m (0)	2:26.50	28.18s	29.06s
3	MY STELLA ROSE	3	10.2m	14.0m (1)	19.1m (3)	2:26.88	28.48s	28.52s
8	BO DUKE	4	19.1m	22.3m (1)	25.3m (1)	2:27.56	28.34s	28.76s
5	OUTLOOK	5	20.6m	18.3m (1)	20.3m (1)	2:27.67	28.26s	29.23s
4	CATCHINGCONFIDEN CE	6	25.3m	14.3m (0)	18.0m (0)	2:28.03	28.38s	29.75s
6	RAINBOW JET	7	25.6m	5.4m (1)	14.1m (1)	2:28.05	28.72s	30.05s
7	IMLIKA	8	27.4m	18.9m (0)	22.5m (0)	2:28.19	28.38s	29.59s
2	WILD CARD	9	33.4m	10.0m (1)	15.8m (2)	2:28.65	28.52s	30.53s
10	MAC STUBBORN	10	33.6m	9.7m (0)	13.5m (0)	2:28.67	28.38s	30.71s

Finish Position and metres gained First Arrow shows distance gain/loss from 2nd Qtr to 3rd Qtr, Second Arrow shows distance gain/loss from 3rd Qtr to Finish Blue arrow indicates best gain in these quarters. -1.0 +1.0 -5.1 -3.0 -4.9 -5.8 -17.6







Newcastle Race 3 Distance 2030m

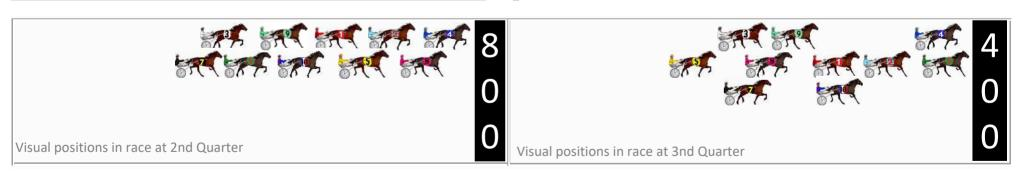
Saturday, 21 December 2024

Gross Time: 2:27.30 MileRate: 1:56.80 LeadTime: 29.10s First Qtr: 29.30s Second Qtr: 30.10s Third Qtr: 29.60s Fourth Qtr: 29.20s

DATA TABLE: 800 / 400 Posi's are position from leader and (how wide the horse was at that position)

	Horse	Plc	Mar	800 Posi	400 Posi		3rd Qtr	
1	NIFTY STUDLEIGH	1	0.0m	8.7m (0)	8.8m (1)	2:27.30	29.60s	28.56s
9	FLARE UP	2	2.1m	13.1m (0)	12.1m (0)	2:27.46	29.52s	28.48s
2	HE SAID SHE SAID	3	5.2m	4.4m (0)	4.7m (1)	2:27.70	29.62s	29.26s
6	BEE SEVENTEEN	4	6.4m	16.0m (1)	0.0m (1)	2:27.79	28.42s	29.69s
3	DOLLARSIGN	5	9.6m	17.9m (0)	16.4m (0)	2:28.04	29.48s	28.74s
7	ASHLEYS BLUE CHIP	6	9.7m	19.9m (1)	15.9m (2)	2:28.04	29.30s	28.78s
10	ABSTRACT ART	7	10.0m	11.7m (1)	8.5m (2)	2:28.07	29.36s	29.35s
4	IDEAL MONDO	8	38.6m	0.0m (0)	0.6m (0)	2:30.26	29.64s	32.12s
8	PETER FORSBERG	9	74.7m	1.9m (1)	14.2m (1)	2:33.02	30.50s	33.88s
5	STEALTH BOMBA	10	74.8m	6.8m (1)	20.3m (1)	2:33.03	30.58s	33.45s

Finish Position and metres gained First Arrow shows distance gain/loss from 2nd Qtr to 3rd Qtr, Second Arrow shows distance gain/loss from 3rd Qtr to Finish Blue arrow indicates best gain in these quarters. +1.0 +1.0 +10.0 +16.0 +6.2







Newcastle Race 4 Distance 1609m

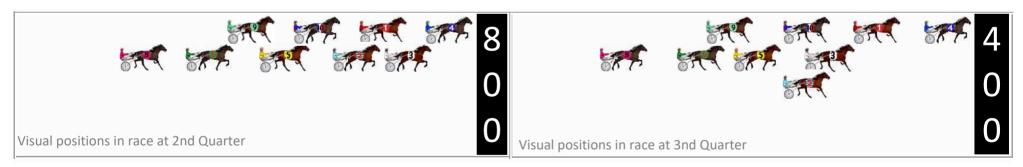
Saturday, 21 December 2024

Gross Time: 1:55.40 MileRate: 1:55.40 LeadTime: 0.00s First Qtr: 27.20s Second Qtr: 31.20s Third Qtr: 27.30s Fourth Qtr: 29.70s

DATA TABLE: 800 / 400 Posi's are position from leader and (how wide the horse was at that position)

No	Horse	Plc	Mar	800 Posi	400 Posi	Time	3rd Qtr	4th Qt
10	YESNOMAYBESO	1	0.5m	10.6m (0)	11.3m (0)	1:55.44	27.38s	28.94s
4	LUCKY BEACH BOY	2	0.0m	0.0m (0)	0.0m (0)	1:55.40	27.30s	29.70s
1	JUSTAWARRIOR	3	2.1m	5.3m (0)	5.7m (0)	1:55.56	27.34s	29.46s
2	BETTOR CHEER	4	5.2m	7.4m (1)	11.3m (2)	1:55.80	27.60s	29.30s
6	SWEETLY SPOKEN	5	5.6m	19.2m (1)	19.8m (1)	1:55.84	27.40s	28.74s
8	PARATROUPER	6	6.9m	24.5m (1)	26.0m (1)	1:55.94	27.48s	28.40s
5	PAYTONS ROCK	7	7.8m	13.3m (1)	15.3m (1)	1:56.01	27.48s	29.23s
9	IM BILLS LAST	8	9.1m	15.9m (0)	17.5m (0)	1:56.11	27.46s	29.17s
3	POPSTAROMAR	9	12.7m	3.3m (1)	9.6m (1)	1:56.39	27.76s	30.01s

Finish Position and metres gained First Arrow shows distance gain/loss from 2nd Qtr to 3rd Qtr, Second Arrow shows distance gain/loss from 3rd Qtr to Finish Blue arrow indicates best gain in these quarters. 0.0 -0.4 +3.6 -3.9 +6.1 -1.5 +19.1 -2.0 5 +7.5







Newcastle Race 5 Distance 1609m


Saturday, 21 December 2024

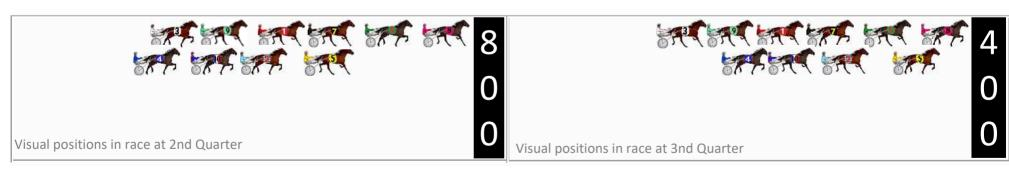
Gross Time: 1:54.60 MileRate: 1:54.60 LeadTime: 0.00s First Qtr: 27.00s Second Qtr: 31.30s Third Qtr: 28.10s Fourth Qtr: 28.20s

DATA TABLE: 800 / 400 Posi's are position from leader and (how wide the horse was at that position)

No	Horse	Plc	Mar	800 Posi	400 Posi	Time	3rd Qtr	4th Qt
7	PORT AU PRINCE	1	0.0m	9.2m (0)	9.2m (0)	1:54.60	28.10s	27.56s
10	ARDENS ACE	2	0.4m	18.6m (1)	12.3m (1)	1:54.63	27.66s	27.37s
8	STRAVINSKY	3	2.2m	0.0m (0)	0.0m (0)	1:54.76	28.10s	28.36s
5	TITIAN RAIDER	4	2.3m	9.5m (1)	2.3m (1)	1:54.77	27.60s	28.21s
1	SPIRIT KING	5	4.7m	13.2m (0)	13.2m (0)	1:54.95	28.10s	27.63s
9	MONTALBANO	6	6.9m	17.8m (0)	17.2m (0)	1:55.11	28.06s	27.51s
6	RYANS GANGSTER	7	7.0m	4.6m (0)	4.6m (0)	1:55.12	28.10s	28.40s
3	FIRST STRING	8	8.0m	21.8m (0)	21.2m (0)	1:55.19	28.06s	27.31s
4	OUR IDEAL DREAM	9	9.7m	23.2m (1)	16.0m (1)	1:55.32	27.60s	27.80s
2	PARADISE POINT	10	10.2m	14.6m (1)	8.0m (1)	1:55.36	27.64s	28.40s

Finish Position and metres gained









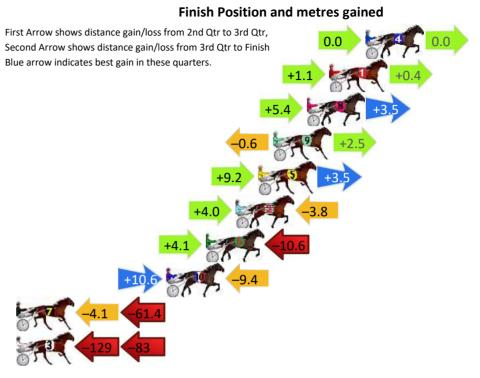
Newcastle Race 6 Distance 1609m


Saturday, 21 December 2024

Gross Time: 1:57.10 MileRate: 1:57.10 LeadTime: 0.00s First Qtr: 27.90s Second Qtr: 30.40s Third Qtr: 29.50s Fourth Qtr: 29.30s

DATA TABLE: 800 / 400 Posi's are position from leader and (how wide the horse was at that position)

No	Horse	Plc	Mar	800 Posi	400 Posi	Time	3rd Qtr	4th Qt
4	MISS OUT	1	0.0m	0.0m (0)	0.0m (0)	1:57.10	29.50s	29.30s
1	LITTLE FRENCHIE	2	2.9m	4.4m (0)	3.3m (1)	1:57.32	29.42s	29.28s
8	BRING YOUR BEST	3	4.7m	13.6m (0)	8.2m (0)	1:57.46	29.10s	29.06s
9	ZACHAROONI	4	7.4m	9.3m (0)	9.9m (1)	1:57.67	29.54s	29.15s
5	EIFFEL FROM HEAVEN	5	8.6m	21.3m (0)	12.1m (0)	1:57.76	28.82s	29.08s
2	IRE OF THE DRAGON	6	10.4m	10.6m (1)	6.6m (3)	1:57.90	29.20s	29.62s
6	BRAVE BONDI	7	12.8m	6.3m (1)	2.2m (3)	1:58.08	29.20s	30.12s
10	SECRET WISH	8	16.0m	17.2m (1)	6.6m (4)	1:58.33	28.72s	30.05s
7	KATASTROPHEE	9	66.9m	1.4m (1)	5.5m (2)	2:02.24	29.80s	34.04s
3	MATT GREGORS BOY	10	244.9m	34.4m (0)	162.6m (0)	2:15.92	38.86s	36.24s









Newcastle Race 7 Distance 1609m

Saturday, 21 December 2024

Gross Time: 1:57.10 MileRate: 1:57.10 LeadTime: 0.00s First Qtr: 27.70s Second Qtr: 31.50s Third Qtr: 28.60s Fourth Qtr: 29.30s

DATA TABLE: 800 / 400 Posi's are position from leader and (how wide the horse was at that position)

	Horse	Plc	Mar	800 Posi	400 Posi	Time	3rd Qtr	4th Qt
3	IM A LIBERTY GIRL	1	0.0m	0.0m (0)	0.0m (0)	1:57.10	28.60s	29.30s
4	GARRYS LARRY	2	2.4m	2.5m (1)	2.2m (1)	1:57.28	28.58s	29.32s
2	MYSTICAL SUNSHINE	3	4.5m	8.2m (1)	8.3m (1)	1:57.45	28.62s	29.05s
8	TINTINS TREASURE	4	4.5m	12.7m (1)	12.2m (1)	1:57.45	28.58s	28.77s
10	COOINDALAI	5	6.6m	13.5m (0)	15.0m (0)	1:57.61	28.72s	28.73s
6	PENURIOUS	6	9.3m	17.2m (1)	16.1m (1)	1:57.81	28.54s	28.85s
1	CRUZNFRANKIE	7	30.8m	9.0m (0)	10.6m (0)	1:59.47	28.72s	30.91s
5	SIR CANDY CLOUD	8	32.0m	4.5m (0)	5.6m (0)	1:59.56	28.68s	31.36s
9	MICHAEL CAINE	9	36.8m	32.6m (0)	25.0m (0)	1:59.93	28.08s	30.33s

Finish Position and metres gained

First Arrow shows distance gain/loss from 2nd Qtr to 3rd Qtr, Second Arrow shows distance gain/loss from 3rd Qtr to Finish Blue arrow indicates best gain in these quarters.

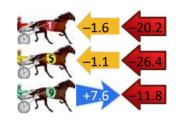
+0.3


+0.3

+1.8

+7.7

-1.5









Newcastle Race 8 Distance 1609m


Saturday, 21 December 2024

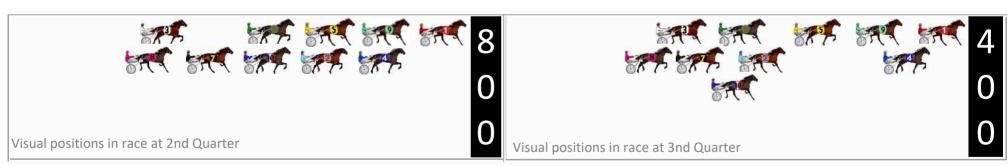
Gross Time: 1:55.70 MileRate: 1:55.70 LeadTime: 0.00s First Qtr: 26.90s Second Qtr: 30.60s Third Qtr: 28.00s Fourth Qtr: 30.20s

DATA TABLE: 800 / 400 Posi's are position from leader and (how wide the horse was at that position)

No	Horse	Plc	Mar	800 Posi	400 Posi	Time	3rd Qtr	4th Qt
1	AVAIDEN	1	0.0m	0.0m (0)	0.0m (0)	1:55.70	28.00s	30.20s
5	UNCLE GREGORY	2	0.4m	9.2m (0)	10.0m (0)	1:55.73	28.08s	29.51s
4	REDS GOOD TO GO	3	2.9m	4.9m (1)	2.8m (1)	1:55.93	27.86s	30.23s
7	CHEDDAR VALLEY	4	3.2m	18.7m (1)	19.4m (1)	1:55.95	28.10s	29.05s
9	SLINGSHOT	5	7.3m	4.6m (0)	5.0m (0)	1:56.28	28.04s	30.42s
6	SEVEN RIPPIN ACES	6	7.9m	13.8m (0)	16.0m (0)	1:56.32	28.20s	29.66s
10	SHADOW ECLIPSE	7	8.8m	14.1m (1)	16.6m (2)	1:56.40	28.22s	29.70s
8	HOT EMBERS	8	10.5m	23.6m (1)	23.5m (1)	1:56.53	28.06s	29.33s
2	CERTAINLYCALLITIN	9	11.7m	9.5m (1)	14.4m (1)	1:56.63	28.38s	30.09s
3	LONGNWINDINGROA D	10	18.7m	22.4m (0)	21.0m (0)	1:57.18	27.96s	30.16s

Finish Position and metres gained









Newcastle Race 9 Distance 1609m

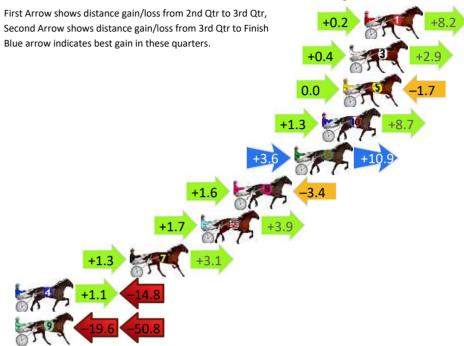
Saturday, 21 December 2024

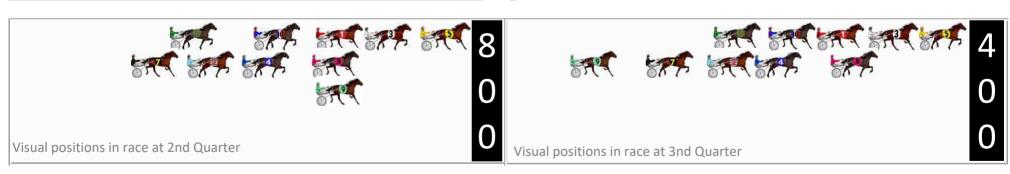
Gross Time: 1:56.60 MileRate: 1:56.60 LeadTime: 0.00s First Qtr: 27.80s Second Qtr: 30.10s Third Qtr: 28.80s Fourth Qtr: 29.90s

DATA TABLE: 800 / 400 Posi's are position from leader and (how wide the horse was at that position)

No	Horse	Plc	Mar	800 Posi	400 Posi	Time	3rd Qtr	4th Qt
1	WATCH CARINAS LASS	1	0.0m	8.4m (0)	8.2m (0)	1:56.60	28.80s	29.30s
3	ELLIE RIPPIN	2	1.2m	4.5m (0)	4.1m (0)	1:56.69	28.78s	29.69s
5	RIPPIN AN TWISTIN	3	1.7m	0.0m (0)	0.0m (0)	1:56.73	28.80s	30.03s
10	SHALAMAR MISS	4	3.4m	13.4m (0)	12.1m (0)	1:56.87	28.72s	29.29s
6	NEED FOUR SPEED	5	5.6m	20.1m (0)	16.5m (0)	1:57.04	28.56s	29.14s
8	EYES BEEN PATIENT	6	10.5m	8.7m (1)	7.1m (1)	1:57.42	28.70s	30.20s
2	MISS ADONIS	7	13.1m	18.7m (1)	17.0m (1)	1:57.63	28.70s	29.69s
7	MAKE MINE IDEAL	8	18.8m	23.2m (1)	21.9m (1)	1:58.07	28.74s	29.77s
4	TILLIROMAR	9	28.0m	14.3m (1)	13.2m (1)	1:58.79	28.74s	31.13s
9	WOOPAA	10	78.8m	8.4m (2)	28.0m (1)	2:02.77	30.24s	34.03s

Finish Position and metres gained









RISE Digital, Harness Racing Australia nor the provider accepts any responsibility for the completeness or accuracy of any of the information contained herein, and makes no representations about its suitability for any particular purpose. Users should make their own judgements about those matters and/or seek independent advice. You assume all risks associated with use of data provided on this page