Penrith Race 1 Distance 1720m

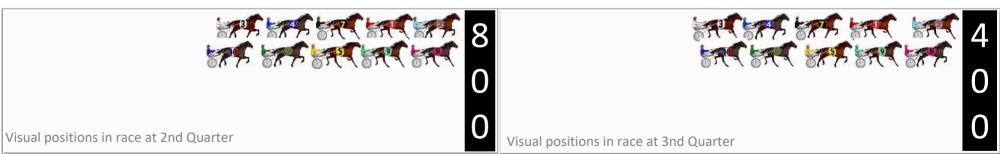
Thursday, 20 March 2025

Gross Time: 2:05.00 MileRate: 1:56.90 LeadTime: 7.80s First Qtr: 30.10s Second Qtr: 30.20s Third Qtr: 29.00s Fourth Qtr: 27.90s

DATA TABLE: 800 / 400 Posi's are position from leader and (how wide the horse was at that position)

No	Horse	Plc	Mar	800 Posi	400 Posi	Time	3rd Qtr	4th Qt
2	Madazalways	1	0.0m	0.0m (0)	0.0m (0)	2:05.00	29.00s	27.90s
1	Clementsorrell	2	10.3m	3.8m (0)	5.0m (0)	2:05.76	29.09s	28.27s
8	Silent Reaction	3	11.4m	0.2m (1)	0.6m (1)	2:05.84	29.04s	28.65s
7	Team Of Starzzz	4	13.7m	7.8m (0)	9.4m (0)	2:06.01	29.12s	28.20s
9	Im Bills Last	5	14.0m	4.2m (1)	4.6m (1)	2:06.03	29.04s	28.55s
10	Charlies Ace	6	14.0m	16.6m (1)	17.0m (1)	2:06.03	29.02s	27.69s
5	Lani Kai Beach	7	15.5m	8.2m (1)	8.6m (1)	2:06.14	29.04s	28.38s
3	Notmuchuptop	8	17.5m	15.8m (0)	17.6m (0)	2:06.28	29.13s	27.89s
4	Jacks Up	9	17.7m	11.8m (0)	13.6m (0)	2:06.30	29.13s	28.18s
6	Fiftyshades Cresco	10	19.5m	12.2m (1)	13.0m (1)	2:06.43	29.07s	28.35s









Penrith Race 2 Distance 1720m

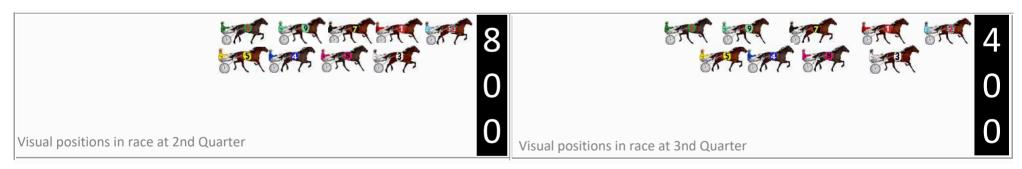
Thursday, 20 March 2025

Gross Time: 2:04.70 MileRate: 1:56.70 LeadTime: 7.50s First Qtr: 29.70s Second Qtr: 29.70s Third Qtr: 28.70s Fourth Qtr: 29.10s

DATA TABLE: 800 / 400 Posi's are position from leader and (how wide the horse was at that position)

No	Horse	Plc	Mar	800 Posi	400 Posi	Time	3rd Qtr	4th Qt
2	Eyeknow	1	0.0m	0.0m (0)	0.0m (0)	2:04.70	28.70s	29.10s
4	Bellrivergirl	2	9.3m	12.6m (1)	14.2m (1)	2:05.41	28.82s	28.75s
5	Nitro Danny	3	9.3m	16.6m (1)	18.0m (1)	2:05.41	28.80s	28.47s
3	Caribbean Runa	4	14.0m	4.2m (1)	4.4m (1)	2:05.77	28.71s	29.79s
1	Our Thunder	5	14.1m	4.0m (0)	5.0m (0)	2:05.78	28.77s	29.76s
8	Bundle Of Notes	6	16.3m	8.4m (1)	9.8m (1)	2:05.94	28.80s	29.57s
7	Knockout Tyson	7	18.2m	7.8m (0)	10.8m (0)	2:06.09	28.91s	29.64s
6	Holzhauer	8	23.0m	16.4m (0)	20.8m (0)	2:06.46	29.02s	29.26s
9	Lookin Good Margie	9	27.5m	11.8m (0)	16.2m (0)	2:06.80	29.01s	29.92s

Finish Position and metres gained First Arrow shows distance gain/loss from 2nd Qtr to 3rd Qtr, Second Arrow shows distance gain/loss from 3rd Qtr to Finish Blue arrow indicates best gain in these quarters. -1.6 -1.4 -1.4 -9.1 -1.4 -6.5 -3.0 -7.4 -4.4 -2.2







Penrith Race 3 Distance 1720m


Thursday, 20 March 2025

Gross Time: 2:04.80 MileRate: 1:56.70 LeadTime: 7.40s First Qtr: 28.50s Second Qtr: 29.90s Third Qtr: 29.10s Fourth Qtr: 29.90s

DATA TABLE: 800 / 400 Posi's are position from leader and (how wide the horse was at that position)

	Horse	Plc	Mar	800 Posi	400 Posi	Time	3rd Qtr	4th Qt
3	Notsokool	1	0.0m	9.0m (1)	8.4m (3)	2:04.80	29.06s	29.28s
1	Salero	2	0.3m	0.0m (0)	0.0m (0)	2:04.82	29.10s	29.92s
9	Timely Sovereign	3	4.9m	8.2m (0)	4.8m (0)	2:05.18	28.85s	29.91s
5	Bobby Waterhouse	4	5.5m	12.0m (0)	9.2m (0)	2:05.23	28.90s	29.62s
8	Radiant Amber	5	7.1m	5.0m (1)	4.2m (3)	2:05.36	29.04s	30.12s
7	Boyzhavtime	6	7.6m	4.0m (0)	3.6m (1)	2:05.40	29.07s	30.20s
4	Nothingbutwaves	7	9.7m	16.4m (0)	14.0m (0)	2:05.56	28.93s	29.58s
6	Bo Duke	8	12.2m	14.2m (1)	13.0m (1)	2:05.76	29.01s	29.84s
2	Hot Cruise Control	9	18.0m	0.6m (1)	5.2m (2)	2:06.21	29.42s	30.85s

Finish Position and metres gained First Arrow shows distance gain/loss from 2nd Qtr to 3rd Qtr, Second Arrow shows distance gain/loss from 3rd Qtr to Finish Blue arrow indicates best gain in these quarters. 0.0 +3.4 +0.6 -0.3 +3.4 -0.1 +2.8 51 +3.7 +0.8 +0.4 -4.0 +2.4 +4.3 +1.2 +0.8







Penrith Race 4 Distance 2125m

Thursday, 20 March 2025

Gross Time: 2:34.00 MileRate: 1:56.60 LeadTime: 37.80s First Qtr: 30.70s Second Qtr: 28.00s Third Qtr: 28.50s Fourth Qtr: 29.00s

DATA TABLE: 800 / 400 Posi's are position from leader and (how wide the horse was at that position)


	Horse	Plc	Mar	800 Posi	400 Posi	Time	3rd Qtr	4th Qt
3	Set Up	1	0.0m	0.0m (0)	0.0m (0)	2:34.00	28.50s	29.00s
2	Rocksie Rock	2	21.5m	0.4m (1)	4.8m (1)	2:35.64	28.80s	30.20s
7	Mizzz Adele	3	22.3m	10.8m (0)	11.0m (0)	2:35.70	28.51s	29.81s
5	Shark Dancer	4	27.7m	6.0m (1)	9.0m (2)	2:36.11	28.70s	30.35s
9	Desiderio	5	31.1m	15.8m (1)	17.8m (2)	2:36.37	28.63s	29.96s
1	Diletto	6	31.3m	5.6m (0)	6.6m (0)	2:36.38	28.56s	30.78s
6	Bara Riley	7	31.9m	10.4m (1)	13.2m (2)	2:36.43	28.69s	30.35s
8	Ripstone Snorter	8	41.3m	15.6m (0)	15.4m (0)	2:37.14	28.47s	30.87s
4	One More Alta	9	171.2m	110.0m (0)	140.0m (0)	2:47.03	30.62s	31.25s

Finish Position and metres gained

First Arrow shows distance gain/loss from 2nd Qtr to 3rd Qtr, Second Arrow shows distance gain/loss from 3rd Qtr to Finish



Second Arrow snows distance gain/loss from 3rd Qtr t
Blue arrow indicates best gain in these quarters. -4.4 -16.7
5 −3.0 −18.7 −18.7
-2.0 13.3
-1.0 -24.7 -2.8 -18.7
+0.2 -25.9
-30.0 -31.2







Penrith Race 5 Distance 1720m

Thursday, 20 March 2025

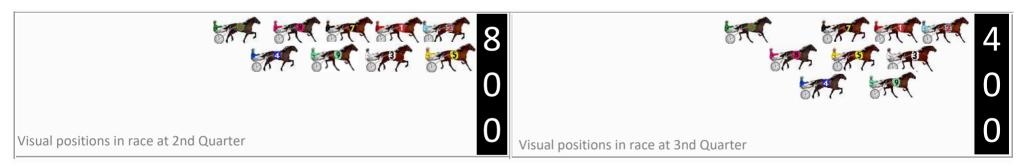
Gross Time: 2:03.70 MileRate: 1:55.70 LeadTime: 7.40s First Qtr: 28.70s Second Qtr: 29.60s Third Qtr: 28.40s Fourth Qtr: 29.60s

DATA TABLE: 800 / 400 Posi's are position from leader and (how wide the horse was at that position)

No	Horse	Plc	Mar	800 Posi	400 Posi	Time	3rd Qtr	4th Qt
7	Port Au Prince	1	0.0m	8.0m (0)	8.2m (0)	2:03.70	28.43s	29.00s
1	Polka Delight	2	1.9m	4.0m (0)	4.0m (0)	2:03.85	28.40s	29.45s
9	Luke John	3	2.1m	9.2m (1)	4.4m (2)	2:03.86	28.06s	29.43s
4	Merrywood Tony	4	5.2m	14.0m (1)	10.0m (2)	2:04.10	28.12s	29.25s
3	Our Uncle Jim	5	5.6m	4.8m (1)	3.0m (1)	2:04.13	28.27s	29.79s
2	Eagle Watch	6	7.1m	0.2m (0)	0.2m (0)	2:04.25	28.39s	30.11s
8	Peligroso	7	7.2m	12.2m (0)	12.4m (1)	2:04.26	28.42s	29.22s
5	Major Statement	8	11.3m	0.0m (1)	7.4m (1)	2:04.58	28.93s	29.89s
6	Admirable	9	12.7m	17.0m (0)	16.0m (0)	2:04.69	28.33s	29.36s

First Arrow shows distance gain/loss from 2nd Qtr to 3rd Qtr, Second Arrow shows distance gain/loss from 3rd Qtr to Finish Blue arrow indicates best gain in these quarters. -0.2 +8.2 -0.2 +8.2 +4.8 +2.1 +4.8 +1.8 -2.6

Finish Position and metres gained







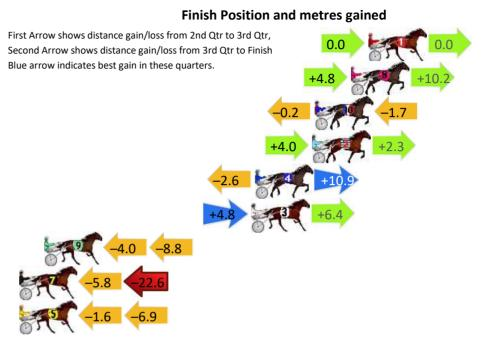
Penrith Race 6 Distance 1720m

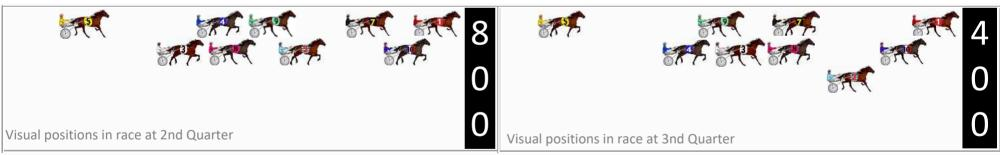
Thursday, 20 March 2025

Gross Time: 2:05.30 MileRate: 1:57.20 LeadTime: 7.80s First Qtr: 30.60s Second Qtr: 28.50s Third Qtr: 28.70s Fourth Qtr: 29.70s

DATA TABLE: 800 / 400 Posi's are position from leader and (how wide the horse was at that position)

No	Horse	Plc	Mar	800 Posi	400 Posi	Time	3rd Qtr	4th Qt
1	Wattosblazeofglory	1	0.0m	0.0m (0)	0.0m (0)	2:05.30	28.70s	29.70s
8	Stellina	2	1.4m	16.4m (1)	11.6m (1)	2:05.41	28.36s	28.95s
10	Chevron Flies	3	4.3m	2.4m (1)	2.6m (1)	2:05.63	28.71s	29.83s
2	Follow The Eclipse	4	4.5m	10.8m (1)	6.8m (2)	2:05.65	28.41s	29.53s
4	Woodlea Beaver	5	9.1m	17.4m (0)	20.0m (1)	2:06.01	28.90s	28.90s
3	Capitallee	6	9.4m	20.6m (1)	15.8m (1)	2:06.03	28.36s	29.23s
9	Brookessmartdancer	7	26.0m	13.2m (0)	17.2m (0)	2:07.32	28.98s	30.35s
7	The Poobah	8	33.8m	5.4m (0)	11.2m (0)	2:07.93	29.09s	31.37s
5	Dancing With My Ex	9	36.9m	28.4m (0)	30.0m (0)	2:08.17	28.81s	30.21s









Penrith Race 7 Distance 1720m

Thursday, 20 March 2025

Gross Time: 2:05.30 MileRate: 1:57.20 LeadTime: 7.70s First Qtr: 28.80s Second Qtr: 30.10s Third Qtr: 28.80s Fourth Qtr: 29.90s

DATA TABLE: 800 / 400 Posi's are position from leader and (how wide the horse was at that position)

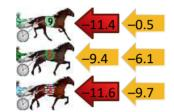
	Horse	Plc	Mar	800 Posi	400 Posi	Time	3rd Qtr	
3	Tristar For Chris	1	0.0m	1.6m (1)	6.4m (1)	2:05.30	29.16s	29.42s
5	Loumia	2	0.0m	6.0m (1)	7.4m (2)	2:05.30	28.91s	29.35s
1	Ima Shinkansen	3	1.8m	0.0m (0)	0.0m (0)	2:05.44	28.80s	30.03s
8	Scandalizing	4	3.7m	10.0m (1)	11.8m (2)	2:05.59	28.94s	29.30s
7	Eclipse Line	5	7.6m	4.0m (0)	7.6m (0)	2:05.90	29.06s	29.90s
9	Hes My Reason	6	29.3m	17.4m (0)	28.8m (1)	2:07.60	29.63s	29.94s
6	What For	7	29.9m	14.4m (1)	23.8m (1)	2:07.64	29.48s	30.35s
2	Tap Out	8	34.1m	12.8m (0)	24.4m (0)	2:07.97	29.63s	30.62s


Finish Position and metres gained

First Arrow shows distance gain/loss from 2nd Qtr to 3rd Qtr,
Second Arrow shows distance gain/loss from 3rd Qtr to Finish
Blue arrow indicates best gain in these quarters.

-1.4

-1.8









Penrith Race 8 Distance 1720m

Thursday, 20 March 2025

Gross Time: 2:06.20 MileRate: 1:58.10 LeadTime: 7.50s First Qtr: 29.80s Second Qtr: 30.40s Third Qtr: 29.00s Fourth Qtr: 29.50s

DATA TABLE: 800 / 400 Posi's are position from leader and (how wide the horse was at that position)

No	Horse	Plc	Mar	800 Posi	400 Posi	Time	3rd Qtr	4th Qt
8	Crusader Miss	1	0.0m	4.0m (0)	3.8m (0)	2:06.20	28.99s	29.22s
7	Dynamites Best	2	0.1m	14.2m (1)	8.4m (1)	2:06.21	28.58s	28.89s
3	Jacquelyn Joy	3	5.7m	9.8m (1)	2.8m (1)	2:06.64	28.49s	29.71s
1	Tora	4	16.8m	8.8m (0)	14.0m (0)	2:07.50	29.38s	29.71s
5	Blisses Best	5	16.9m	13.8m (0)	15.0m (1)	2:07.51	29.09s	29.64s
2	Apex Stride	6	19.6m	0.0m (0)	0.0m (0)	2:07.72	28.99s	30.94s
4	Go Tess Go	7	22.2m	5.6m (1)	8.6m (0)	2:07.92	29.21s	30.50s

Finish Position and metres gained First Arrow shows distance gain/loss from 2nd Qtr to 3rd Qtr, Second Arrow shows distance gain/loss from 3rd Qtr to Finish Blue arrow indicates best gain in these quarters. +5.8 +5.8 +7.0 3 -2.9 -1.2 -1.9

