Bathurst Race 1 Distance 1730m

Monday, 24 March 2025

Gross Time: 2:00.00 MileRate: 1:51.60 LeadTime: 8.50s First Qtr: 27.30s Second Qtr: 29.50s Third Qtr: 27.30s Fourth Qtr: 27.40s

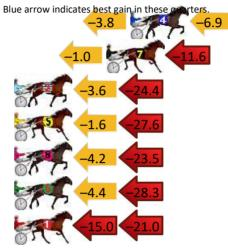
DATA TABLE: 800 / 400 Posi's are position from leader and (how wide the horse was at that position)


	Horse	Plc	Mar	800 Posi		Time	3rd Qtr	
3	Sugar Pie Honey	1	0.0m	0.0m (0)	0.0m (0)	2:00.00	27.30s	27.40s
4	Personified	2	18.7m	8.0m (0)	11.8m (0)	2:01.35	27.56s	27.87s
7	Send It Bella	3	20.6m	8.0m (1)	9.0m (1)	2:01.49	27.37s	28.19s
2	Windy Hill Lucy	4	32.2m	4.2m (0)	7.8m (0)	2:02.32	27.54s	29.06s
5	Samkerr	5	32.4m	3.2m (1)	4.8m (1)	2:02.34	27.41s	29.28s
8	She The Devil	6	44.7m	17.0m (0)	21.2m (0)	2:03.22	27.58s	29.00s
6	Violet Jay	7	45.1m	12.4m (0)	16.8m (0)	2:03.25	27.60s	29.33s
1	Tupelo	8	76.0m	40.0m (0)	55.0m (0)	2:05.48	28.32s	28.83s

Finish Position and metres gained

First Arrow shows distance gain/loss from 2nd Qtr to 3rd Qtr, Second Arrow shows distance gain/loss from 3rd Qtr to Finish











Bathurst Race 2 Distance 1730m


Monday, 24 March 2025

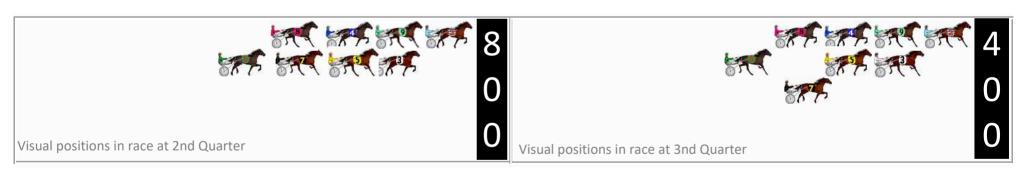
Gross Time: 2:03.10 MileRate: 1:54.50 LeadTime: 8.20s First Qtr: 27.60s Second Qtr: 29.50s Third Qtr: 28.90s Fourth Qtr: 28.90s

DATA TABLE: 800 / 400 Posi's are position from leader and (how wide the horse was at that position)

	Horse	Plc			400 Posi		3rd Qtr	
2	Auntie Lou	1	0.0m	0.0m (0)	0.0m (0)	2:03.10	28.90s	28.90s
6	Our Dance Monkey	2	1.6m	16.6m (1)	16.0m (1)	2:03.22	28.86s	27.87s
9	Ava Leanne	3	2.2m	4.0m (0)	4.0m (0)	2:03.27	28.90s	28.77s
5	Mary Anne Rose	4	4.3m	7.8m (1)	8.0m (1)	2:03.43	28.91s	28.63s
8	Mammals Girl	5	5.4m	12.4m (0)	12.0m (0)	2:03.51	28.87s	28.43s
4	Royal Villa	6	6.2m	8.0m (0)	8.0m (0)	2:03.57	28.90s	28.77s
7	Miss Ravishing	7	9.2m	12.0m (1)	11.2m (2)	2:03.80	28.84s	28.76s
3	The Swift One	8	14.6m	4.2m (1)	4.0m (1)	2:04.21	28.89s	29.66s

Finish Position and metres gained







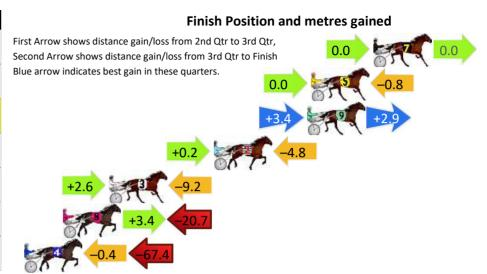


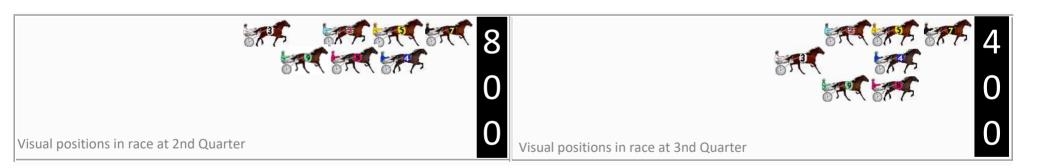
Bathurst Race 3 Distance 1730m

Monday, 24 March 2025

Gross Time: 2:02.20 MileRate: 1:53.70 LeadTime: 8.20s First Qtr: 26.50s Second Qtr: 29.80s Third Qtr: 30.40s Fourth Qtr: 27.30s

	Horse	Plc	Mar	800 Posi	400 Posi	Time	3rd Qtr	
7	Soho Americano	1	0.0m	0.0m (0)	0.0m (0)	2:02.20	30.40s	27.30s
5	London Baby	2	5.0m	4.2m (0)	4.2m (0)	2:02.56	30.40s	27.35s
9	Crusader Miss	3	5.3m	11.6m (1)	8.2m (2)	2:02.58	30.14s	27.10s
2	Our Ultimate Roxy	4	12.8m	8.2m (0)	8.0m (0)	2:03.12	30.40s	27.63s
3	I Have Faith	5	21.2m	14.6m (0)	12.0m (1)	2:03.72	30.25s	27.92s
8	Might And Temerity	6	24.9m	7.6m (1)	4.2m (2)	2:03.99	30.24s	28.70s
4	Kenzie Shannon	7	71.4m	3.6m (1)	4.0m (1)	2:07.33	30.69s	31.87s










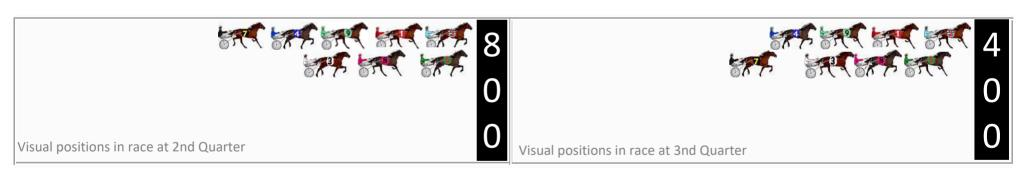
Bathurst Race 4 Distance 1730m

Monday, 24 March 2025

Gross Time: 2:01.90 MileRate: 1:53.40 LeadTime: 8.10s First Qtr: 27.60s Second Qtr: 30.10s Third Qtr: 28.50s Fourth Qtr: 27.60s

	Horse	Plc	Mar	800 Posi	400 Posi	Time	3rd Qtr	
8	Gunna Reload	1	0.0m	5.4m (1)	5.6m (1)	2:01.90	28.51s	27.22s
2	Rikibreal	2	1.3m	0.0m (0)	0.0m (0)	2:01.99	28.50s	27.69s
4	Dolly Rocket	3	6.1m	12.4m (0)	12.4m (0)	2:02.34	28.49s	27.17s
9	Lady Deloris	4	6.4m	8.4m (0)	8.4m (0)	2:02.36	28.50s	27.46s
1	Freedom Art	5	7.4m	4.0m (0)	4.2m (0)	2:02.44	28.52s	27.82s
7	Tulhurst Toot Toot	6	19.7m	16.6m (0)	15.6m (1)	2:03.33	28.43s	27.88s
3	Honolulu Princess	7	26.8m	9.8m (1)	9.6m (1)	2:03.85	28.51s	28.78s
6	Our Ultimate Stormy	8	35.0m	0.4m (1)	1.6m (1)	2:04.44	28.62s	29.89s










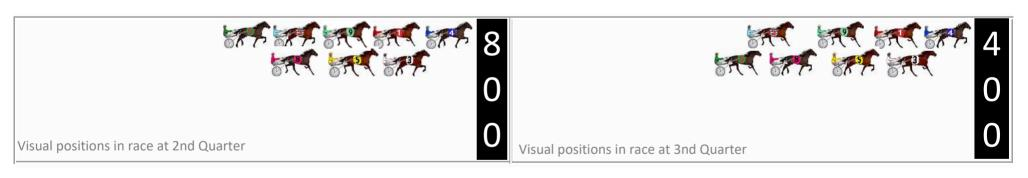
Gross Time: 2:02.40 MileRate: 1:53.80 LeadTime: 8.20s First Qtr: 28.20s Second Qtr: 29.80s Third Qtr: 27.90s Fourth Qtr: 28.30s

DATA TABLE: 800 / 400 Posi's are position from leader and (how wide the horse was at that position)

No	Horse	Plc	Mar	800 Posi	400 Posi	Time	3rd Qtr	4th Qt
5	Peace Out	1	0.0m	7.8m (1)	7.4m (1)	2:02.40	27.88s	27.78s
4	Namaka	2	0.2m	0.0m (0)	0.0m (0)	2:02.41	27.90s	28.31s
9	Tulhurst Partygirl	3	2.1m	8.2m (0)	8.6m (0)	2:02.56	27.93s	27.84s
8	Wat Ever You Need	4	2.5m	12.4m (1)	12.4m (1)	2:02.59	27.90s	27.60s
6	Something For Lexy	5	5.1m	16.2m (0)	16.8m (1)	2:02.78	27.95s	27.48s
3	Baby Your The One	6	5.7m	3.4m (1)	3.0m (1)	2:02.82	27.87s	28.49s
1	Hunger Strike	7	6.4m	4.2m (0)	4.0m (0)	2:02.88	27.88s	28.47s
2	Our Ultimate Lois	8	10.5m	12.2m (0)	14.2m (0)	2:03.18	28.04s	28.04s

Finish Position and metres gained



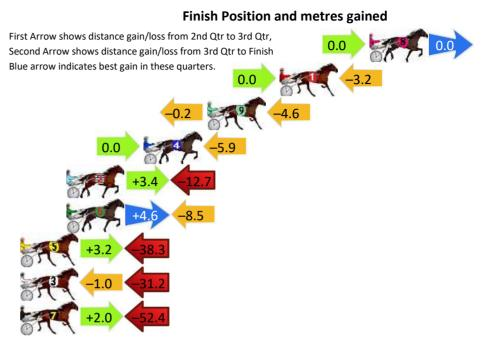


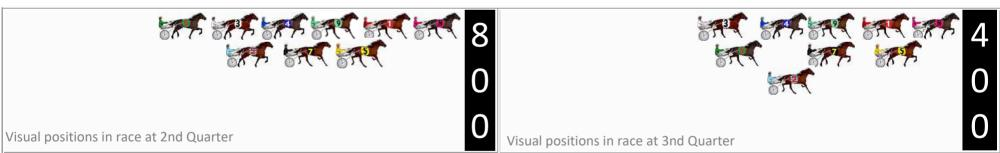




Gross Time: 2:00.30 MileRate: 1:51.90 LeadTime: 8.00s First Qtr: 27.90s Second Qtr: 28.80s Third Qtr: 28.80s Fourth Qtr: 26.80s

No	Horse	Plc	Mar	800 Posi	400 Posi	Time	3rd Qtr	4th Qt
8	Hesitate	1	0.0m	0.0m (0)	0.0m (0)	2:00.30	28.80s	26.80s
1	Ultimate Cruza	2	7.2m	4.0m (0)	4.0m (0)	2:00.81	28.81s	27.01s
9	Business In Heaven	3	13.0m	8.2m (0)	8.4m (0)	2:01.22	28.83s	27.11s
4	Petes Crunch Time	4	18.1m	12.2m (0)	12.2m (0)	2:01.58	28.81s	27.19s
2	Kasbah	5	24.3m	15.0m (1)	11.6m (2)	2:02.02	28.60s	27.65s
6	Vespa Stride	6	24.3m	20.4m (0)	15.8m (1)	2:02.02	28.50s	27.37s
5	Spitfire	7	41.3m	6.2m (1)	3.0m (1)	2:03.22	28.67s	29.35s
3	Air Born	8	48.4m	16.2m (0)	17.2m (0)	2:03.72	28.95s	28.88s
7	Rivera Lou	9	60.8m	10.4m (1)	8.4m (1)	2:04.59	28.79s	30.29s









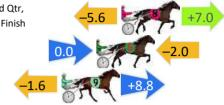
Gross Time: 1:59.50 MileRate: 1:51.20 LeadTime: 8.50s First Qtr: 28.20s Second Qtr: 27.00s Third Qtr: 26.70s Fourth Qtr: 29.10s

DATA TABLE: 800 / 400 Posi's are position from leader and (how wide the horse was at that position)

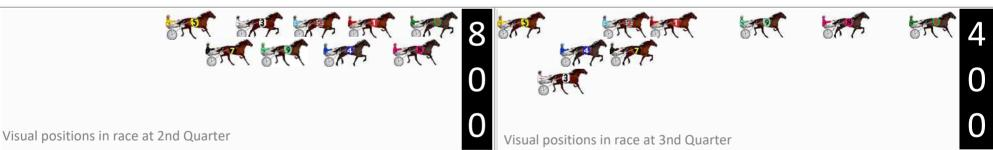
	Horse	Plc	Mar	800 Posi	400 Posi	Time	3rd Qtr	4th Qt
8	Its Confidential	1	0.0m	1.4m (1)	7.0m (0)	1:59.50	27.11s	28.59s
6	My Ultimate Barney	2	2.0m	0.0m (0)	0.0m (0)	1:59.65	26.69s	29.24s
9	Sao Paulo Simba	3	4.8m	12.0m (1)	13.6m (0)	1:59.87	26.84s	28.46s
2	Double It Harry	4	21.5m	9.4m (0)	24.6m (0)	2:01.14	27.76s	28.88s
7	Ratatattat	5	27.3m	16.4m (1)	24.0m (1)	2:01.58	27.22s	29.34s
3	Artist	6	33.9m	14.0m (0)	29.8m (2)	2:02.09	27.78s	29.40s
5	Captain Groove	7	35.1m	19.6m (0)	33.4m (0)	2:02.18	27.65s	29.22s
1	Zeron	8	39.6m	5.0m (0)	20.8m (0)	2:02.52	27.74s	30.46s
4	Evelyns Dragon	9	64.1m	7.0m (1)	28.0m (1)	2:04.39	28.05s	31.71s

Finish Position and metres gained

First Arrow shows distance gain/loss from 2nd Qtr to 3rd Qtr, Second Arrow shows distance gain/loss from 3rd Qtr to Finish Blue arrow indicates best gain in these quarters.









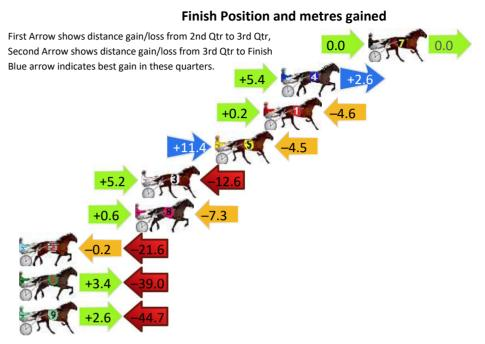



Bathurst Race 8 Distance 1730m

Monday, 24 March 2025

Gross Time: 2:01.70 MileRate: 1:53.30 LeadTime: 8.50s First Qtr: 27.10s Second Qtr: 29.60s Third Qtr: 29.20s Fourth Qtr: 27.30s

	Horse	Plc		800 Posi	400 Posi		3rd Qtr	
7	Mac Bon	1	0.0m	0.0m (0)	0.0m (0)	2:01.70	29.20s	27.30s
4	Red Sapphire	2	7.0m	15.0m (1)	9.6m (2)	2:02.20	28.81s	27.12s
1	Hezatreacherous	3	8.4m	4.0m (0)	3.8m (0)	2:02.30	29.20s	27.61s
5	Tasbmiki	4	12.3m	19.2m (1)	7.8m (3)	2:02.58	28.41s	27.61s
3	Rowdy Shannon	5	18.2m	10.8m (1)	5.6m (2)	2:03.01	28.86s	28.16s
8	Flash Azarat	6	18.7m	12.0m (0)	11.4m (1)	2:03.04	29.18s	27.80s
2	Mac Thunder	7	29.8m	8.0m (0)	8.2m (0)	2:03.84	29.27s	28.77s
6	Duty Of Care	8	42.2m	6.6m (1)	3.2m (1)	2:04.73	29.05s	29.95s
9	Jive Master	9	61.5m	19.4m (0)	16.8m (0)	2:06.12	29.12s	30.33s



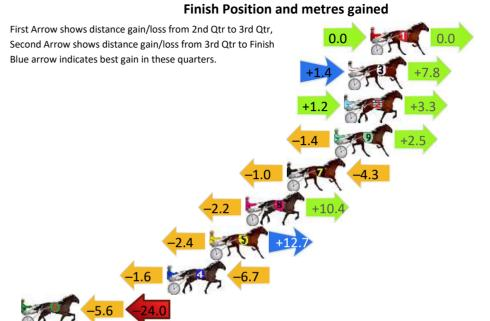


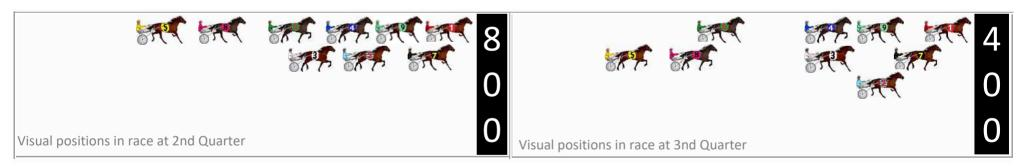




Gross Time: 2:00.50 MileRate: 1:52.10 LeadTime: 8.30s First Qtr: 26.80s Second Qtr: 29.00s Third Qtr: 27.70s Fourth Qtr: 28.70s

No	Horse	Plc	Mar	800 Posi	400 Posi	Time	3rd Qtr	4th Qt
1	Fox Dan	1	0.0m	0.0m (0)	0.0m (0)	2:00.50	27.70s	28.70s
3	Sweet On Lexy	2	1.8m	11.0m (1)	9.6m (1)	2:00.64	27.61s	28.14s
2	Go Without	3	2.1m	6.6m (1)	5.4m (2)	2:00.66	27.62s	28.46s
9	Heeza Malteeza	4	2.9m	4.0m (0)	5.4m (0)	2:00.72	27.80s	28.52s
7	No Luck	5	6.7m	1.4m (1)	2.4m (1)	2:01.00	27.76s	29.01s
8	Hoppalongpog	6	10.0m	18.2m (0)	20.4m (1)	2:01.25	27.87s	27.96s
5	Sweet Nate	7	12.9m	23.2m (0)	25.6m (1)	2:01.47	27.88s	27.79s
4	Lockitineddy	8	16.3m	8.0m (0)	9.6m (0)	2:01.73	27.80s	29.18s
6	Tried And Trusted	9	42.2m	12.6m (0)	18.2m (0)	2:03.68	28.06s	30.41s



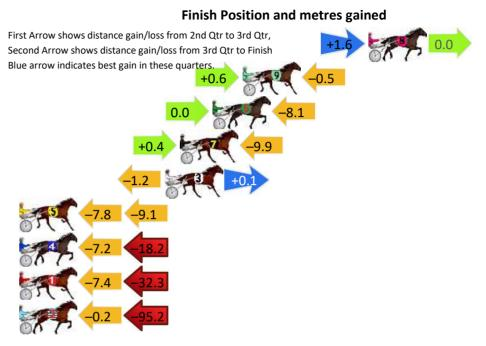







Gross Time: 2:00.30 MileRate: 1:51.90 LeadTime: 8.80s First Qtr: 27.30s Second Qtr: 29.30s Third Qtr: 26.90s Fourth Qtr: 28.00s

No	Horse	Plc	Mar	800 Posi	400 Posi	Time	3rd Qtr	4th Qt
8	Jacks Ultimate Fury	1	0.0m	1.6m (1)	0.0m (1)	2:00.30	26.79s	28.00s
9	Seathestars	2	10.1m	10.2m (1)	9.6m (1)	2:01.04	26.86s	28.03s
6	Jungle Dragon	3	12.5m	4.4m (0)	4.4m (0)	2:01.22	26.89s	28.56s
7	Sanchez	4	15.1m	5.6m (1)	5.2m (1)	2:01.41	26.86s	28.69s
3	Runkle	5	16.3m	15.2m (1)	16.4m (1)	2:01.50	26.98s	27.99s
5	Haveucheckedhimou t	6	36.5m	19.6m (0)	27.4m (0)	2:02.99	27.42s	28.63s
4	Jus Bling It	7	39.6m	14.2m (0)	21.4m (0)	2:03.21	27.37s	29.27s
1	Bam Bam Brook	8	49.5m	9.8m (0)	17.2m (0)	2:03.94	27.36s	30.25s
2	My Ultimate Freddie	9	95.4m	0.0m (0)	0.2m (0)	2:07.32	26.78s	34.63s



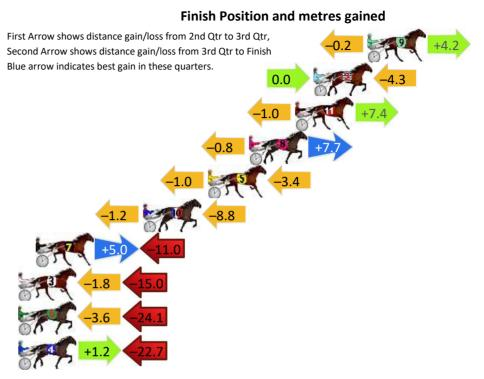







Gross Time: 2:02.40 MileRate: 1:53.80 LeadTime: 8.40s First Qtr: 26.80s Second Qtr: 29.60s Third Qtr: 29.10s Fourth Qtr: 28.50s

No	Horse	Plc	Mar	800 Posi	400 Posi	Time	3rd Qtr	4th Qt
9	Nick Of Time	1	0.0m	4.0m (0)	4.2m (0)	2:02.40	29.11s	28.20s
2	Seaside Delight	2	4.3m	0.0m (0)	0.0m (0)	2:02.72	29.10s	28.80s
11	Bettors Hope	3	5.8m	12.2m (0)	13.2m (0)	2:02.83	29.17s	27.98s
8	Lullaby	4	9.5m	16.4m (0)	17.2m (0)	2:03.11	29.15s	27.95s
5	Houston Street	5	12.8m	8.4m (1)	9.4m (2)	2:03.36	29.17s	28.74s
10	Rockin Gemma	6	18.0m	8.0m (0)	9.2m (0)	2:03.75	29.19s	29.12s
7	Keilor Baby Shark	7	26.6m	20.6m (1)	15.6m (3)	2:04.39	28.75s	29.28s
3	Chelseas Girl	8	29.2m	12.4m (1)	14.2m (1)	2:04.59	29.24s	29.56s
6	Indasky	9	31.9m	4.2m (1)	7.8m (1)	2:04.79	29.38s	30.21s
4	Four Star Lincoln	10	37.7m	16.2m (1)	15.0m (2)	2:05.22	29.03s	30.11s









Bathurst Race 12 Distance 1730m

Monday, 24 March 2025

Gross Time: 2:03.00 MileRate: 1:54.40 LeadTime: 8.00s First Qtr: 27.20s Second Qtr: 29.20s Third Qtr: 29.20s Fourth Qtr: 29.40s

DATA TABLE: 800 / 400 Posi's are position from leader and (how wide the horse was at that position)

No	Horse	Plc	Mar	800 Posi	400 Posi	Time	3rd Qtr	4th Qt
3	Alfredjohncrusader	1	0.0m	0.0m (0)	0.0m (0)	2:03.00	29.20s	29.40s
5	The Rogue I Am	2	1.6m	8.6m (1)	4.6m (2)	2:03.12	28.91s	29.18s
7	Magic Matteo	3	3.8m	13.2m (1)	4.8m (3)	2:03.29	28.59s	29.33s
8	Whyiman	4	5.2m	4.4m (1)	3.0m (1)	2:03.40	29.10s	29.56s
11	Karinya Gill	5	5.8m	18.0m (0)	10.4m (1)	2:03.45	28.65s	29.06s
10	Buddy Brilliance	6	10.3m	18.6m (1)	10.4m (2)	2:03.79	28.60s	29.39s
1	Zachary Shannon	7	21.3m	13.4m (0)	14.0m (0)	2:04.64	29.24s	29.93s
6	Angus Finn	8	24.6m	4.4m (0)	5.2m (0)	2:04.90	29.25s	30.82s
2	Mammals Heart	9	25.5m	9.2m (0)	9.8m (0)	2:04.97	29.24s	30.55s

Finish Position and metres gained First Arrow shows distance gain/loss from 2nd Qtr to 3rd Qtr, Second Arrow shows distance gain/loss from 3rd Qtr to Finish Blue arrow indicates best gain in these quarters. +4.0 +8.4 +1.0 +1.4 -2.2 +7.6 +4.6 +8.2 +0.1 -0.6 -0.8 -19.4

