### Penrith Race 1 Distance 1720m


### Thursday, 10 April 2025

Gross Time: 2:04.30 MileRate: 1:56.30 LeadTime: 7.70s First Qtr: 30.70s Second Qtr: 29.70s Third Qtr: 28.00s Fourth Qtr: 28.20s

DATA TABLE: 800 / 400 Posi's are position from leader and (how wide the horse was at that position)

	Horse	Plc		800 Posi	400 Posi		3rd Qtr	
3	Double It Harry	1	0.0m	0.0m (0)	0.0m (0)	2:04.30	28.00s	28.20s
4	Kates Virtue	2	7.0m	2.0m (1)	2.6m (1)	2:04.82	28.04s	28.51s
9	Salero	3	13.6m	6.4m (1)	8.0m (1)	2:05.31	28.11s	28.59s
10	Bara Riley	4	16.1m	12.8m (0)	16.8m (1)	2:05.49	28.28s	28.15s
1	Bandit Eyes	5	24.7m	28.2m (0)	25.8m (0)	2:06.13	27.83s	28.12s
2	Tigernator	6	24.7m	4.6m (0)	8.4m (0)	2:06.13	28.26s	29.34s
6	Tristar For Chris	7	25.6m	17.0m (0)	21.2m (0)	2:06.20	28.29s	28.51s
8	Watch Your Back	8	34.2m	8.6m (0)	12.8m (1)	2:06.83	28.29s	29.70s
5	Choochoo Train	9	35.3m	17.0m (1)	17.4m (2)	2:06.92	28.02s	29.45s
7	Epic Ernie	10	62.9m	11.2m (1)	13.2m (2)	2:08.96	28.13s	31.68s

# Finish Position and metres gained First Arrow shows distance gain/loss from 2nd Qtr to 3rd Qtr, Second Arrow shows distance gain/loss from 3rd Qtr to Finish Blue arrow indicates best gain in these quarters. -0.6 -4.4 -1.6 -5.6 -4.2 -4.2 -4.4 -4.2 -4.4 -4.2 -4.7 -4.2 -4.4







### Penrith Race 2 Distance 1720m

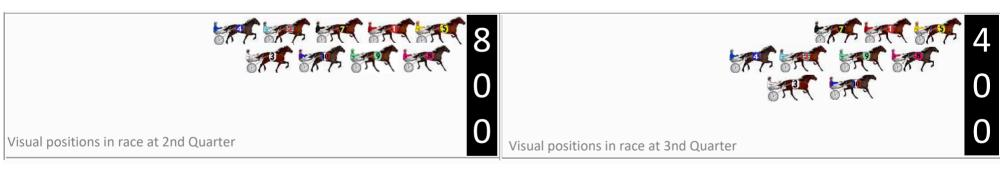
### Thursday, 10 April 2025

Gross Time: 2:04.90 MileRate: 1:56.90 LeadTime: 7.50s First Qtr: 30.70s Second Qtr: 29.60s Third Qtr: 28.10s Fourth Qtr: 29.00s

DATA TABLE: 800 / 400 Posi's are position from leader and (how wide the horse was at that position)

No	Horse	Plc	Mar	800 Posi	400 Posi	Time	3rd Qtr	4th Qt
5	Desiderio	1	0.0m	0.0m (0)	0.0m (0)	2:04.90	28.10s	29.00s
8	Rocksie Rock	2	3.3m	1.0m (1)	1.8m (1)	2:05.15	28.16s	29.11s
1	Crown Mojo	3	3.7m	3.8m (0)	4.0m (0)	2:05.18	28.11s	28.98s
7	Madazalways	4	7.4m	8.0m (0)	8.0m (0)	2:05.46	28.10s	28.96s
2	Playful Miss	5	8.6m	12.2m (0)	10.8m (1)	2:05.55	28.00s	28.84s
9	Silent Reaction	6	8.6m	5.2m (1)	6.0m (1)	2:05.55	28.15s	29.19s
10	Gimme A Reason	7	8.9m	9.4m (1)	6.8m (2)	2:05.58	27.91s	29.15s
4	Diletto	8	11.4m	16.2m (0)	14.8m (1)	2:05.77	28.00s	28.75s
3	Capitallee	9	15.6m	13.6m (1)	11.8m (2)	2:06.09	27.97s	29.27s

Finish Position and metres gained
First Arrow shows distance gain/loss from 2nd Qtr to 3rd Qtr, Second Arrow shows distance gain/loss from 3rd Qtr to Finish
Blue arrow indicates best gain in these quarters.  -0.8  -1.5
-0.2 +0.3
0.0 +0.6
+1.4 +2.2
-0.8
+2.6 -2.1
+1.4
+1.8







### Penrith Race 3 Distance 1720m

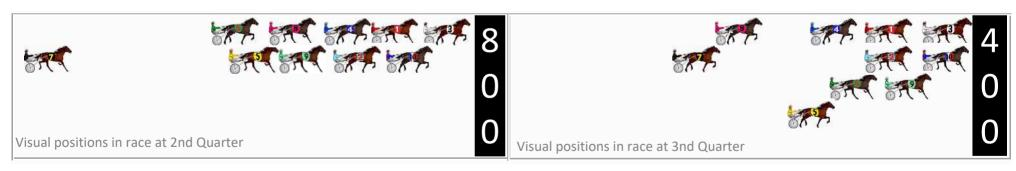
# Thursday, 10 April 2025

Gross Time: 2:05.00 MileRate: 1:57.00 LeadTime: 7.40s First Qtr: 28.20s Second Qtr: 29.90s Third Qtr: 29.40s Fourth Qtr: 30.10s

DATA TABLE: 800 / 400 Posi's are position from leader and (how wide the horse was at that position)

No	Horse	Plc	Mar	800 Posi	400 Posi	Time	3rd Qtr	4th Qt
6	Lockitineddy	1	0.0m	17.0m (0)	7.4m (2)	2:05.00	28.70s	29.55s
9	Kasbah	2	2.9m	11.6m (1)	3.0m (2)	2:05.23	28.76s	30.09s
10	Crusader Miss	3	3.6m	3.0m (1)	0.0m (1)	2:05.28	29.17s	30.37s
3	Mac Thunder	4	5.3m	0.0m (0)	0.0m (0)	2:05.42	29.40s	30.50s
4	Vespa Stride	5	8.8m	8.0m (0)	9.0m (0)	2:05.69	29.47s	30.09s
1	Go Tess Go	6	9.8m	4.2m (0)	4.6m (0)	2:05.77	29.43s	30.49s
2	Blisses Best	7	10.3m	7.2m (1)	4.6m (1)	2:05.81	29.20s	30.53s
7	Addocar	8	11.9m	32.0m (1)	20.0m (1)	2:05.94	28.52s	29.49s
5	Tiger Eupheme	9	16.8m	15.6m (1)	10.8m (3)	2:06.32	29.04s	30.55s
8	See The Dream	10	26.8m	12.4m (0)	16.6m (0)	2:07.11	29.70s	30.86s

Finish Position and metres gained
First Arrow shows distance gain/loss from 2nd Qtr to 3rd Qtr, Second Arrow shows distance gain/loss from 3rd Qtr to Finish  +9.6  +9.6
Blue arrow indicates best gain in these quarters. +8.6 +0.1
+3.0 -3.6
0.0
-1.0 +0.2
-0.4 -5.2
+2.6 -5.7
+12.0
+4.8 -6.0
<del>-4.2</del> <del>-10.2</del>







### Penrith Race 4 Distance 2125m


## Thursday, 10 April 2025

Gross Time: 2:33.20 MileRate: 1:56.00 LeadTime: 37.10s First Qtr: 29.70s Second Qtr: 28.90s Third Qtr: 29.30s Fourth Qtr: 28.20s

DATA TABLE: 800 / 400 Posi's are position from leader and (how wide the horse was at that position)

DA	DATA TABLE: 800 / 400 Posi's are position from leader and (how wide the horse was at that position)							n)
No	Horse	Plc	Mar	800 Posi	400 Posi	Time	3rd Qtr	4th Qt
1	Alta Sierra	1	0.0m	0.0m (0)	0.0m (0)	2:33.20	29.30s	28.20s
7	Charlies Ace	2	8.4m	4.0m (0)	4.0m (0)	2:33.82	29.31s	28.51s
2	Hot Cruise Control	3	22.5m	6.4m (1)	5.4m (2)	2:34.87	29.25s	29.40s
6	Boyzhavtime	4	30.5m	15.2m (1)	14.4m (2)	2:35.46	29.26s	29.33s
4	Aureus	5	30.8m	10.6m (1)	9.6m (1)	2:35.48	29.26s	29.69s
8	Grey Cadillac	6	31.2m	9.4m (0)	8.8m (0)	2:35.51	29.29s	29.77s
10	Timely Sovereign	7	33.3m	13.8m (0)	13.2m (0)	2:35.67	29.28s	29.61s
9	Dan Fernando	8	39.7m	6.8m (2)	8.0m (3)	2:36.14	29.43s	30.42s
3	Goodtime Bravo	9	54.1m	2.4m (1)	5.0m (1)	2:37.21	29.55s	31.64s

# Finish Position and metres gained First Arrow shows distance gain/loss from 2nd Qtr to 3rd Qtr, Second Arrow shows distance gain/loss from 3rd Qtr to Finish Blue arrow indicates best gain in these quarters. 0.0 -4.4 +1.0 -17.1 +0.8 -16.1 +0.6 -22.4 +0.6 -22.4 -1.2 -31.7 -2.6 -49.1








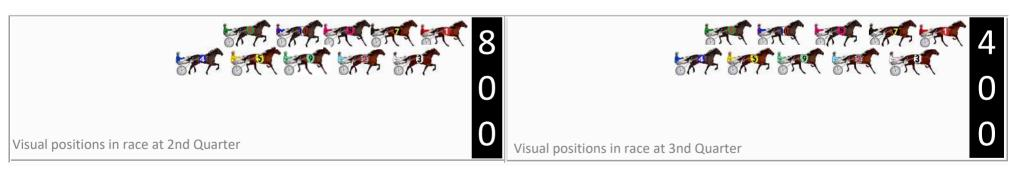
Gross Time: 2:04.60 MileRate: 1:56.50 LeadTime: 7.50s First Qtr: 30.00s Second Qtr: 29.90s Third Qtr: 28.40s Fourth Qtr: 28.80s

DATA TABLE: 800 / 400 Posi's are position from leader and (how wide the horse was at that position)

No	Horse	Plc	Mar	800 Posi	400 Posi	Time	3rd Qtr	4th Qt
1	Mr Teddy	1	0.0m	0.0m (0)	0.0m (0)	2:04.60	28.40s	28.80s
7	Shades Of Heaven	2	2.3m	4.0m (0)	4.0m (0)	2:04.77	28.40s	28.68s
9	Radiant Amber	3	2.8m	11.0m (1)	11.4m (1)	2:04.81	28.43s	28.18s
2	Rockin Gemma	4	5.0m	6.6m (1)	7.0m (1)	2:04.98	28.43s	28.66s
5	Turbo Tommy	5	6.2m	15.2m (1)	15.4m (1)	2:05.07	28.42s	28.14s
8	Polka Delight	6	6.8m	7.8m (0)	8.4m (0)	2:05.11	28.44s	28.69s
10	Major Statement	7	8.3m	11.6m (0)	13.0m (0)	2:05.23	28.50s	28.46s
4	lma Queen Bee	8	8.4m	19.6m (1)	19.6m (1)	2:05.24	28.41s	28.00s
6	Swedish Meatballs	9	8.6m	15.8m (0)	17.2m (0)	2:05.25	28.50s	28.18s
3	My Stella Rose	10	10.9m	2.2m (1)	2.4m (1)	2:05.42	28.41s	29.41s

### Finish Position and metres gained









### Penrith Race 6 Distance 2125m

### Thursday, 10 April 2025

Third Qtr: 29.40s Gross Time: 2:36.10 First Qtr: 30.80s Second Qtr: 29.70s Fourth Qtr: 30.10s MileRate: 1:58.20 LeadTime: 36.10s

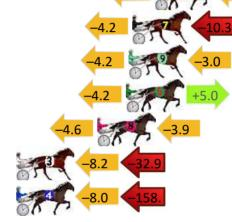
DATA TABLE: 800 / 400 Posi's are position from leader and (how wide the horse was at that position)

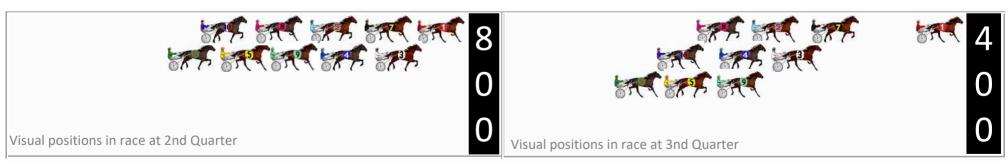
No	Horse	Plc	Mar	800 Posi	400 Posi	Time	3rd Qtr	4th Qt
5	Stellina	1	0.0m	15.8m (1)	20.2m (2)	2:36.10	29.74s	28.59s
1	Heavenly Reason	2	2.3m	0.0m (0)	0.0m (0)	2:36.28	29.40s	30.27s
10	Clementsorrell	3	12.6m	17.4m (0)	20.8m (1)	2:37.09	29.66s	29.49s
2	Knockout Tyson	4	16.9m	8.6m (0)	13.2m (0)	2:37.43	29.74s	30.38s
7	Crackabrie	5	18.7m	4.2m (0)	8.4m (0)	2:37.57	29.70s	30.87s
9	Rum Delight	6	19.0m	11.8m (1)	16.0m (2)	2:37.60	29.71s	30.32s
6	Fiftyshades Cresco	7	19.2m	20.0m (1)	24.2m (2)	2:37.61	29.71s	29.73s
8	Lynnsanity	8	21.5m	13.0m (0)	17.6m (0)	2:37.79	29.74s	30.39s
3	Weareallalone	9	44.5m	3.4m (1)	11.6m (1)	2:39.61	29.98s	32.56s
4	Tell Me This	10	174.0m	7.8m (1)	15.8m (1)	2:49.82	29.85s	41.94s

### Finish Position and metres gained

First Arrow shows distance gain/loss from 2nd Qtr to 3rd Qtr. Second Arrow shows distance gain/loss from 3rd Qtr to Finish Blue arrow indicates best gain in these quarters.











### Penrith Race 8 Distance 1720m

## Thursday, 10 April 2025

Gross Time: 2:05.70 MileRate: 1:57.60 LeadTime: 7.70s First Qtr: 30.90s Second Qtr: 29.40s Third Qtr: 28.40s Fourth Qtr: 29.30s

DATA TABLE: 800 / 400 Posi's are position from leader and (how wide the horse was at that position)

NoHorse		Plc	Mar	800 Posi	400 Posi	Time	3rd Qtr	4th Qt
1	Mydnight	1	0.0m	0.0m (0)	0.0m (0)	2:05.70	28.40s	29.30s
2	Tennessee Kid	2	5.3m	5.6m (0)	8.2m (0)	2:06.11	28.59s	29.09s
6	Kellys Colours	3	11.4m	17.8m (0)	11.6m (1)	2:06.58	27.96s	29.29s
4	Barden Ridge	4	31.3m	12.4m (0)	15.2m (0)	2:08.11	28.58s	30.47s



